Outline



0) Course Info

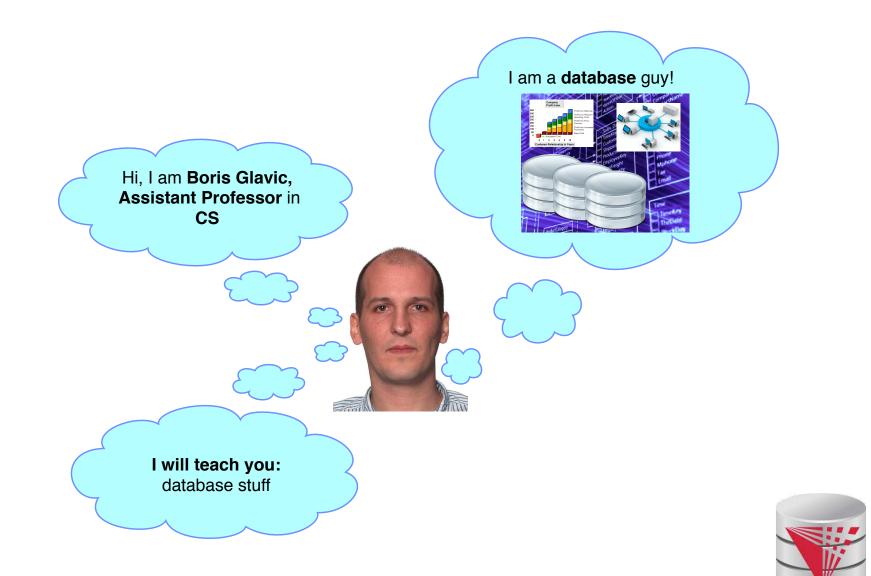
- 1) Introduction
- 2) Data Preparation and Cleaning
- 3) Schema mappings and Virtual Data Integration
- 4) Data Exchange
- 5) Data Warehousing
- 6) Big Data Analytics
- 7) Data Provenance



About me

2





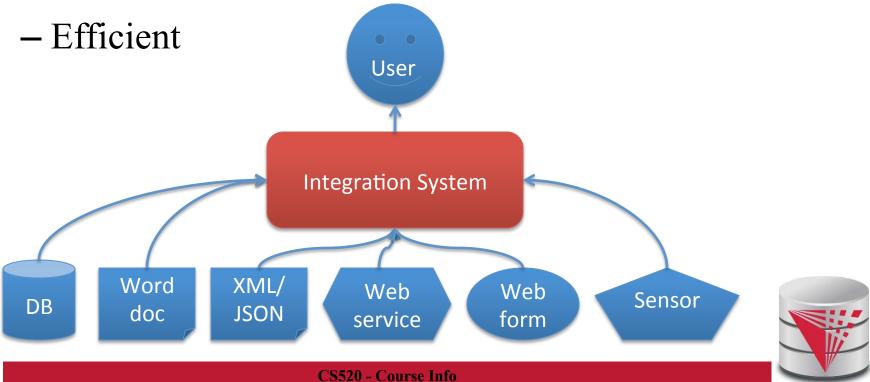
What is information integration?

• Combination of data and content from multiple sources into a common format

ILLINOIS INSTITUTE

OF TECHNOLOGY

- Completeness
- Correctness



Why Information Integration?



- Data is already available, right?
- ..., but
- Heterogeneity
 - Structural
 - Data model (relational, XML, unstructured)
 - Schema (if there)
 - Semantic
 - Naming and identity conflicts
 - Data conflicts
 - Syntactic
 - Interfaces (web form, query language, binary file)



Why Information Integration?



- Autonomy
 - Sources may not give you unlimited access
 - Web form only support a fixed format of queries
 - Does not allow access to unlimited amounts of data
 - Source may not be available all the time
 - Naming and identity conflicts
 - Data conflicts
 - Data, schema, and interfaces of sources may change
 - Potentially without notice



"Real World" Examples?



- Portal websites
 - Flight websites (e.g., Expedia) gather data from multiple airlines, hotels
- Google News
 - Integrates information from a large number of news sources
- Science:
 - Biomedical data source
- Business
 - Warehouses: integrate transactional data



CS520 - Course Info

Example Integration Problem [1] ILLINOIS INSTITUTE

- Integrate stock ticker data from two web services A and B
 - Service A: Web form
 (Company name, year)
 - Service B: Web form

(year)

<u>Steps</u>

.) Interfaces

- 2) Schema integration
- 3) Translate queries
- 4) Optimization
- 5) Send queries to sources
- 6) Gather query results
- 7) Entity resolution
- 8) Fusion
- 9) Return final results



Example Integration Problem [2]



<Stock>

<Company>IBM</Company> <DollarValue>155.8</DollarValue> <Month>12</Month>

</Stock>

• Service B:

<Stock>

<Company>International Business Machines</Company>

<Date>2014-08-01</Date>

<Value>106.8</Value>

<Currency>Euro</Currency>

</Stock>

OF TECHNOLOGY

ILLINOIS INSTITUTE


- 1) Interfaces
- 2) Schema integration
- 3) Translate queries
- 4) Optimization
- 5) Send queries to sources
- 6) Gather query results
- 7) Entity resolution
- 8) Fusion
- 9) Return final results



Example Integration Problem [2]

• Service A:

<Stock>



ILLINOIS INSTITUTE OF TECHNOLOGY

<u>Steps</u>

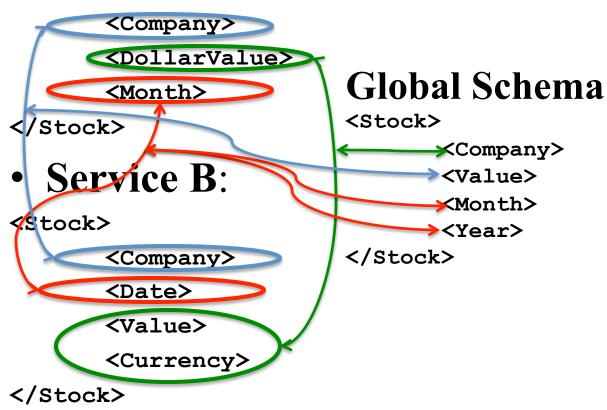
- 1) Interfaces
- 2) Schema integration
- 3) Translate queries
- 4) Optimization
- 5) Send queries to sources
- 6) Gather query results
- 7) Entity resolution
- 8) Fusion
- 9) Return final results



Example Integration Problem [2] ILLINOIS INSTITUTE

• Service A:

<Stock>



<u>Steps</u>

OF TECHNOLOGY

- 1) Interfaces
- 2) Schema integration
- 3) Translate queries
- 4) Optimization
- 5) Send queries to sources
- 6) Gather query results
- 7) Entity resolution
- 8) Fusion
- 9) Return final results



Example Integration Problem [3]

- SQL interface for integrated service
- **SELECT** month, value
- FROM ticker
- **WHERE** year = 2014
 - AND cmp = 'IBM'
- Service A: (IBM, 2014)
- Service B: (2014)

<u>Steps</u>

OF TECHNOLOGY

1) Interfaces

ILLINOIS INSTITUTE

- 2) Schema integration
- 3) Translate queries
- 4) Optimization
- 5) Send queries to sources
- 6) Gather query results
- 7) Entity resolution
- 8) Fusion
- 9) Return final results



Example Integration Problem [4]

- For web service A we can either
 - Get stocks for **IBM** in all years
 - Get stocks for all companies in 2014
 - Get stocks for **IBM** in **2014**
- Trade-off between amount of processing that we have to do locally, amount of data that is shipped, ...

<u>Steps</u>

- 1) Interfaces
- 2) Schema integration
- 3) Translate queries
- 1) Optimization
- 5) Send queries to sources
- 6) Gather query results
- 7) Entity resolution
- 8) Fusion
- 9) Return final results





Example Integration Problem [5] ILLINOIS INSTITUTE

- Service A: (IBM, 2014)
- Service B: (2014)

<u>Steps</u>

OF TECHNOLOGY

- 1) Interfaces
- 2) Schema integration
- 3) Translate queries
- 4) Optimization
- 5) Send queries to

sources

- 6) Gather query results
- 7) Entity resolution
- 8) Fusion
- 9) Return final results



Example Integration Problem [6] ILLINOIS INSTITUTE

• Service A:

<Stock>

<Company>IBM</Company> <DollarValue>155.8</DollarValue> <Month>12</Month>

• Service B:

<Stock>

...

<Company>International Business Machines</Company> <Date>2014-12-01</Date> <Value>106.8</Value> <Currency>Euro</Currency>

<u>Steps</u>

- 1) Interfaces
- 2) Schema integration
- 3) Translate queries
- 4) Optimization
- 5) Send queries to sources
- 6) Gather query results
- 7) Entity resolution
- 8) Fusion
- 9) Return final results

. . .

Example Integration Problem [7] ILLINOIS INSTITUTE OF TECHNOLOGY

• IBM vs. Integrated Business Machines

<u>Steps</u>

- 1) Interfaces
- 2) Schema integration
- 3) Translate queries
- 4) Optimization
- 5) Send queries to sources
- 6) Gather query results
 - 7) Entity resolution
- 8) Fusion
- 9) Return final results



Example Integration Problem [8] ILLINOIS INSTITUTE

- Granularity of time attribute
 Month vs. data
- What if both services return different values (after adapting granularity)
 - Average?
 - Median?
 - Trust-based?

- <u>Steps</u>
- 1) Interfaces
- 2) Schema integration
- 3) Translate queries
- 4) Optimization
- 5) Send queries to sources
- 6) Gather query results
- 7) Entity resolution
- 8) Fusion
- 9) Return final results



Example Integration Problem [9] ILLINOIS INSTITUTE

• Return final results:

<Stock>

<Month>01</Month>

<Value>105</Value>

</Stock>

<Stock>

...

<Month>12</Month> <Value>107</Value>

</Stock>

<u>Steps</u>

- 1) Interfaces
- 2) Schema integration
- 3) Translate queries
- 4) Optimization
- 5) Send queries to sources
- 6) Gather query results
- 7) Entity resolution
- 8) Fusion
 - 9) Return final results



Why hard?



- System challenges
 - Different platforms (OS/Software)
 - Efficient query processing over multiple heterogeneous systems
- Social challenges
 - Find relevant data
 - Convince people to share their data
- Heterogeneity of data and schemas
 - A problem that even exists if we use same system



- Often called **AI-complete**
 - Meaning: "It requires human intelligence to solve the problem"
 - Unlikely that general completely automated solutions will exit
- So why do we still sit here
 - There exist automated solutions for relevant less general problems
 - Semi-automated solutions can reduce user effort (and may be less error prone)





- Yes, but still why is this problem really so hard?
 - Lack of information: e.g., the attributes of a database schema have only names and data types, but no computer interpretable information on what type of information is stored in the attribute
 - Undecidable computational problems: to decide whether a user query can be answered from a set of sources that provide different views on the data requires query containment checks which are undecidable for certain query types



- Data cleaning:
 - Clean dirty data before integration
 - Conformance with a set of constraints
 - Deal with missing and outlier values

• Entity resolution

 Determine which objects from multiple dataset represent the same real world entity

Data fusion

 Merge (potentially conflicting) data for the same entity

Relevant less general problems



Schema matching

 Given two schemas determine which elements store the same type of information

Schema mapping

– Describe the relationships between schemas

- Allows us to rewrite queries written against one schema into queries of another schema
- Allows us to translate data from one schema into





- Virtual data integration
 - Answer queries written against a global mediated schema by running queries over local sources
- Data exchange
 - Map data from one schema into another
- Warehousing: Extract, Transform, Load
 - Clean, transform, fuse data and load it into a data warehouse to make it available for analysis





- Integration in Big Data Analytics
 - Often "pay-as-you-go":
 - No or limited schema
 - Engines support wide variety of data formats

• Provenance

- Information about the origin and creation process of data
- Very important for integrated data
 - E.g., "from which data source is this part of my query result"



Webpage and Faculty



- Course Info
 - Course Webpage: <u>http://cs.iit.edu/~cs520</u>
 - Google Group:

https://groups.google.com/d/forum/cs520-2015-spring-group

- Used for announcements
- Use it to discuss with me, TA, and fellow students
- Syllabus: http://cs.iit.edu/~cs520/files/syllabus.pdf
- Faculty
 - Boris Glavic (<u>http://cs.iit.edu/~glavic</u>)
 - Email: <u>bglavic@iit.edu</u>
 - **Phone:** 312.567.5205
 - Office: Stuart Building, room 226C
 - Office Hours: Mondays, 12pm-1pm (and by appointment)







• TAs – TBA



Workload and Grading



- Exams (60%)
 - Final

• Homework Assignments (preparation for exams!)

- Practice theory for final exam
- Practice the tools we discuss in class

• Literature Review (40%)

- In groups of 2 students
- Topics will be announced soon
- You have to read a research paper
- Papers will be assigned in the first few weeks of the course
- You will give a short presentation (15min) on the topic in class
- You will write a report summarizing and criticizing the paper (up to 4 pages)



- Understand the problems that arise with querying heterogeneous and autonomous data sources
- Understand the differences and similarities between the data integration/exchange, data warehouse, and Big Data analytics approaches
- Be able to build parts of a small data integration pipeline by "glueing" existing systems with new code



Course Objectives cont.



- Have learned formal languages for expressing schema mappings
- Understand the difference between virtual and materialized integration (data integration vs. data exchange)
- Understand the concept of data provenance and know how to compute provenance





- All work has to be original!
 - Cheating = 0 points for review/exam
 - Possibly E in course and further administrative sanctions
 - Every dishonesty will be reported to office of academic honesty
- Late policy:

30

- -20% per day
- You have to give your presentation to pass the course!
- No exceptions!




- Literature Review:
 - Every student has to contribute in both the presentation and report!
 - Don't let others freeload on you hard work!
 - Inform me or TA immediately



Reading and Prerequisites



- Textbook: Doan, Halevy, and Ives.
 - Principles of Data Integration, 1st Edition
 - Morgan Kaufmann
 - Publication date: 2012
 - ISBN-13: 978-0124160446
 - Prerequisites:
 - CS 425





Additional Reading



- Papers assigned for literature review
- Optional: Standard database textbook



Outline



0) Course Info

- 1) Introduction
- 2) Data Preparation and Cleaning
- 3) Schema mappings and Virtual Data Integration
- 4) Data Exchange
- 5) Data Warehousing
- 6) Big Data Analytics
- 7) Data Provenance



Outline



0) Course Info

1) Introduction

- 2) Data Preparation and Cleaning
- 3) Schema matching and mapping
- 4) Virtual Data Integration
- 5) Data Exchange
- 6) Data Warehousing
- 7) Big Data Analytics
- 8) Data Provenance



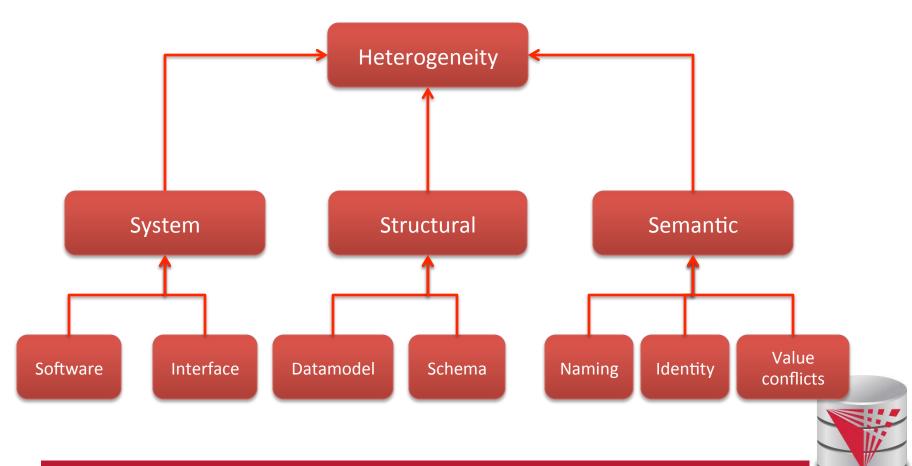


- Topics covered in this part
 - Heterogeneity and Autonomy
 - Data Integration Tasks
 - Data Integration Architectures (Methods)
 - Some Formal Background (sorry!)

1.1 Heterogeneity +Autonomy

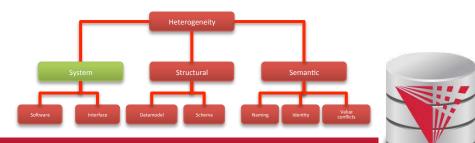


• Taxonomy of Heterogeneity



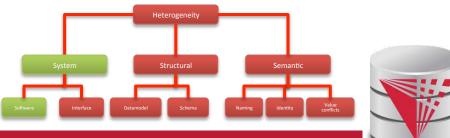


- Hardware/Software
 - Different hardware capabilities of sources
 - Different protocols, binary file formats, ...
 - Different access control mechanism
- Interface Heterogeneity
 - Different interfaces for accessing data from a source
 - HTML forms
 - XML-Webservices
 - Declarative language





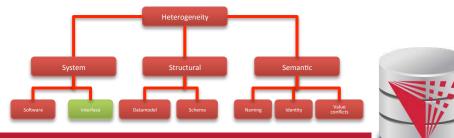
- Hardware/Software
 - Different hardware capabilities of sources
 - Mobile phone vs. server: Cannot evaluate crossproduct of two 1GB relations on a mobile phone
 - Different protocols, binary file formats, ...
 - Order information stored in text files: line ending differs between Mac/Window/Linux, character encoding
 - Different access control mechanism
 - FTP-access to files: public, ssh authentication, ..





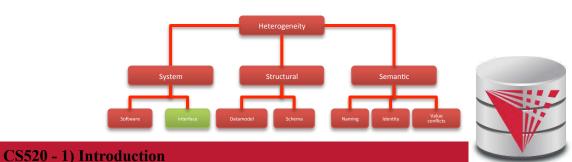
- Interface Heterogeneity
 - Different interfaces for accessing data from a source
 - HTML forms
 - Services (SOA)
 - Declarative language
 - Files
 - Proprietary network protocol
 - .

6





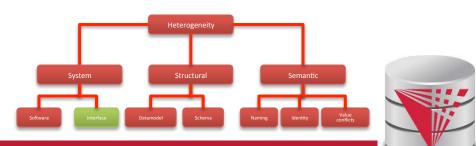
- Interface Heterogeneity Expressiveness
 - Keyword-search vs. query language
 - Predicates: equality (=), inequality (<, !=)</p>
 - Logical connectives: conjunctive (AND), disjunctive (OR), negation
 - Complex operations: aggregation, quantification
 - Limitations: restriction to particular tables, predicates, fixed queries with parameters, ...





Interface Heterogeneity – Examples
 – Google search (+/-, site:, intitle:, filetype:

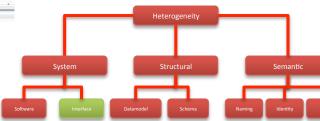
थ्ः≡		e Edit View History Bookmarks Tools Window Help DBMS_AUDIT_MGMT * https://www.authentication.com/authenticat
· ☆ -	+ https://www.	google.com/search?q=authentification&ie=utf-8&oe=utf-8#newwindow=1&q=%2Bauthentication+%2Bdatabases+%2Boracle+site:www.oraclewebsected.com/search?q=authentification&ie=utf-8&oe=utf-8#newwindow=1&q=%2Bauthentication+%2Bdatabases+%2Boracle+site:www.oraclewebsected.com/search?q=authentification&ie=utf-8&oe=utf-8#newwindow=1&q=%2Bauthentication+%2Bdatabases+%2Boracle+site:www.oraclewebsected.com/search?q=authentification&ie=utf-8&oe=utf-8#newwindow=1&q=%2Bauthentication+%2Bdatabases+%2Boracle+site:www.oraclewebsected.com/search?q=authentification&ie=utf-8&oe=utf-8#newwindow=1&q=%2Bauthentication+%2Bdatabases+%2Boracle+site:www.oraclewebsected.com/search?q=authentification&ie=utf-8&oe=utf-8&newwindow=1&q=%2Bauthentication+%2Bdatabases+%2Boracle+site:www.oraclewebsected.com/search?q=authentification&ie=utf-8&oe=utf-8&newwindow=1&q=%2Bauthentication+%2Bdatabases+%2Boracle+site:www.oraclewebsected.com/search?q=authentification&ie=utf-8&oe=utf-8&newwindow=1&q=%2Bauthentication+%2Bdatabases+%2Boracle+site:www.oraclewebsected.com/search?q=authentification&ie=utf-8&oe
	🛄 IIT - 🥅 Music -	📄 knû 🔹 🧰 job 👻 🧰 chicago 👻 🛄 Java 👻 🧰 Datenbanken 👻 🥅 Kanada 👻 🛄 Programme 👻 🎦 Provenance 👻 🧮 Konferenzen 👻
	Google	+authentication +databases +oracle site:www.oracle.com
		Web News Images Videos Shopping More - Search tools
		1 result (0.46 seconds)
		[PDF] DEVELOP MOBILE APPLICATIONS WITH ORACLE ADF www.oracle.com//adf-mobile-development-129800 Oracle Corporation database, enabling offline data access and cache where needed. noting, that directly
		Authentication: ADF Mobile supports authentication against centralize.





• Interface Heterogeneity – Examples

•							Oracle SQL I	Developer : liget	i.cs.iit.edu - I	pcc	
3019 90 0 0 4	ee ee										
onnections ×1	🔲 🋗 ligeti.cs.	iit.edu – tp	occ ·								
• - (@) (V) (E)	> 🗟 🕲	- 10 0		1 88 4	ka 🥔 🙆 🍂 i						
Connections	Worksheet	Query	Builder								
dbajic fourier			OM cust	omer:							
fourier.cs.iit.edu											
ligeti.cs.lit.edu - alexr											
igeti.cs.iit.edu - fga_user											
📋 ligeti.cs.iit.edu - haoguo											
🛃 ligeti.cs.lit.edu – lordpretzel											
🗐 ligeti.cs.iit.edu - lordpretzel - himself 🛃 ligeti.cs.iit.edu - tpcc											
Tables (Filtered)											
🗄 🧖 Views											
Editioning Views											
😟 🚂 Indexes 😟 🔐 Packages											
Procedures											
🗄 🙀 Functions											
🗄 🌆 Queues											
 Queues Tables Triggers 											
 Crossedition Triggers Igg Types 											
🖶 🔯 Types 🕀 强 Sequences											
🕀 🙀 Types 🖶 强 Sequences 🖶 🎉 Materialized Views											
😟 🙀 Types	D Query Re										
Gar Types Gar Sequences Materialized Views Materialized View Logs Gar Synonyms Gar Public Synonyms	Devery Re 🛃 🦛	😼 SQL			in 0.008 seconds						
Generation	De Query Ro	w_ID	C_D_ID	C_ID 🕸 C	DISCOUNT		∯ C_FIRST			€ C_YTD_PAYMENT	C_PAYMENT_CN
Generation G	Duery Re	w_ID () 1	C_D_ID	C_ID 0 C 27	DISCOUNT C_CREDIT	BARABLEANTI	ezdblslqgimzuj	50000	5003.2	4613.35	C_PAYMENT_CN
Or Types Or Types Or Sequence	Query Re	w_ID () 1	C_D_ID () 1 1	C_ID 0 C 27 28	DISCOUNT 0.4156 GC 0.1041 GC	BARABLEANTI BARABLECALLY	ezdblslqgimzuj okiotntpr	50000 50000	5003.2 -10	4613.35 10	C_PAYMENT_CN
Of Types Of Sequence Sequence	Query Re	SQL _W_ID () 1 1 1	C_D_ID	C_ID 0 C 27 28 29	_DISCOUNT () C_CREDIT 0.4156 GC 0.1041 GC 0.356 GC	BARABLEANTI BARABLECALLY BARABLEATION	ezdblslqgimzuj okiotntpr krpbhdyydrmip	50000 50000 50000	5003.2 -10 35616.4	4613.35 10 10	C_PAYMENT_CN
Generalized Verse Generalized Verse	Query Rc Query Rc C 1 2 3 4	SQL _₩_ID () 1 1 1	C_D_ID 0 1 1 1 1	C_ID 0 C 27 28 29 30	DISCOUNT 0 C_CREDIT 0.4156 GC 0.1041 GC 0.356 GC 0.1387 GC	BARABLEANTI BARABLECALLY BARABLEATION BARABLEEING	ezdblslqgimzuj okiotntpr krpbhdyydrmip anedkycxlalr	50000 50000 50000 50000	5003.2 -10 35616.4 67503.81	4613.35 10 10 10	; C_PAYMENT_CN
General Constant	Query Ro Query Ro C 1 2 3 4 5	sqL _w_ID () 1 1 1 1 1 1	C_D_ID	C_ID 0 C 27 28 29 30 31	_DISCOUNT ∯ C_CREDIT 0.4156 GC 0.1041 GC 0.356 GC 0.1387 GC 0.3913 GC	BARABLEANTI BARABLECALLY BARABLEATION BARABLEEING BARPRIBAR	ezdblslqgimzuj okiotntpr krpbhdyydrmip anedkycxlalr rbrtbklclu	50000 50000 50000 50000 50000	5003.2 -10 35616.4 67503.81 59286.28	4613.35 10 10 10 10	
General Constant	Query Ro Query Ro C 1 2 3 4 5 6	sql w_ID () 1 1 1 1 1 1 1	C_D_ID 1 1 1 1 1 1 1 1 1 1	C_ID 0 C 27 28 29 30 31 32	DISCOUNT () C_CREDIT 0.4156 GC 0.1041 GC 0.356 GC 0.1387 GC 0.3913 GC 0.3428 GC	BARABLEANTI BARABLECALLY BARABLEATION BARABLEEING BARPRIBAR BARPRIDUGHT	ezdblslqgimzuj okiotntpr krpbhdyydrmip anedkycxlalr rbrtbklclu sfusadrcbyx	50000 50000 50000 50000 50000 50000	5003.2 -10 35616.4 67503.81 59286.28 -3951.01	4613.35 10 10 10 10 10 3951.01	
Growing Constraints of the	Query Ro Query Ro C C C C C C C C C C C C C	w_ID () 1 1 1 1 1 1 1 1 1 1	C_D_ID 1 1 1 1 1 1 1 1 1 1 1 1	C_ID 0 C 27 28 29 30 31 32 33	DISCOUNT 0.4156 GC 0.1041 GC 0.356 GC 0.387 GC 0.3913 GC 0.3918 GC 0.1908 GC	BARABLEANTI BARABLECALLY BARABLEATION BARABLEEING BARPRIBAR BARPRIOUGHT BARPRIABLE	ezdblslqgimzuj okiotntpr krpbhdyydrmip anedkycxlalr rbrtbklclu sfusadrcbyx ttpzkuhvqvlvt	50000 50000 50000 50000 50000 50000 50000 50000	5003.2 -10 35616.4 67503.81 59286.28 -3951.01 -1149.65	4613.35 10 10 10 10 10 3951.01 1149.65	
General Constant Constan	Query Ro Query Ro C 1 2 3 4 5 6	SQL UID () 1 1 1 1 1 1 1 1 1 1 1 1	C_D_ID 1 1 1 1 1 1 1 1 1 1 1 1 1	C_ID 0 C 27 28 29 30 31 32 33 34	DISCOUNT 0.4156 GC 0.1041 GC 0.356 GC 0.387 GC 0.3913 GC 0.3913 GC 0.3428 GC 0.432 GC	BARABLEANTI BARABLECALLY BARABLEATION BARABLEEING BARPRIBAR BARPRIOUGHT BARPRIABLE BARPRIPRI	ezdblslqgimzuj okiotntpr krpbhdyydrmip anedkycxlalr rbrtbklclu sfusadrcbyx ttpzkuhvqvlvt sxeyzox	50000 50000 50000 50000 50000 50000 50000 50000	5003.2 -10 35616.4 67503.81 59286.28 -3951.01 -1149.65 -1209.53	4613.35 10 10 10 10 3951.01 1149.65 1209.53	C_PAYMENT_CN
Image: Sequences Sequences Image: Sequences Image: Sequences Image: Seque: Sequences	 Query Rd Query Rd<	w_ID () 1 1 1 1 1 1 1 1 1 1	C_D_ID 1 1 1 1 1 1 1 1 1 1 1 1	C_ID 0 C 27 28 29 30 31 32 33	DISCOUNT 0.4156 GC 0.1041 GC 0.356 GC 0.387 GC 0.3913 GC 0.3918 GC 0.1908 GC	BARABLEANTI BARABLECALLY BARABLEATION BARABLEEING BARPRIBAR BARPRIOUGHT BARPRIABLE	ezdblslqgimzuj okiotntpr krpbhdyydrmip anedkycxlalr rbrtbklclu sfusadrcbyx ttpzkuhvqvlvt	50000 50000 50000 50000 50000 50000 50000 50000	5003.2 -10 35616.4 67503.81 59286.28 -3951.01 -1149.65	4613.35 10 10 10 10 10 3951.01 1149.65	¢ C_PAYMENT_CN
Generalized Verse Sequences Sequences Marchized Verses Sequences Marchized Verses Sequences Seq	Query Re	SQL WID 1 1 1 1 1 1 1 1 1 1 1 1 1	C_D_ID 0 1 1 1 1 1 1 1 1 1 1 1 1	C_ID 0 C 27 28 29 30 31 32 33 34 35	DISCOUNT 0 C_CREDIT 0.4156 GC 0.1041 GC 0.356 GC 0.3913 GC 0.3913 GC 0.3428 GC 0.1988 GC 0.9422 GC 0.242 GC 0.241 GC	BARABLEANTI BARABLECALLY BARABLEATION BARABLEEING BARPRIBAR BARPRIOUGHT BARPRIABLE BARPRIPRI BARPRIPRES	ezdblslqgimzuj okiotntpr krpbhdyydrmip anedkycxlalr rbrtbklclu sfusadrcbyx ttpzkuhvqvlvt sxeyzox yasohdstqfemcrr	50000 50000 50000 50000 50000 50000 50000 50000 50000	5003.2 -10 35616.4 67503.81 59286.28 -3951.01 -1149.65 -1209.53 31377.55	4613.35 10 10 10 10 3951.01 1149.65 1209.53 10	C_PAYMENT_CN
Generalized Verse Sequences Sequences Sequences Marchized Verse 0 Sequences Sequences	Query Ro	SQL W_ID 1 1 1 1 1 1 1 1 1 1 1 1 1	C_D_ID	C_ID 0 C 27 28 29 30 31 32 33 34 35 36	DISCOUNT	BARABLEANTI BARABLECALLY BARABLEATION BARABLEEING BARPRIBAR BARPRIOUGHT BARPRIABLE BARPRIPRI BARPRIPRES BARPRIESE	ezdblslqgimzuj okiotntpr krpbhdyydrmip anedkycxlalr rbrtbklclu sfusadrcbyx ttpzkuhvqvlvt sxeyzox yasohdstqfemcrr hmvdraezchaxj	50000 50000 50000 50000 50000 50000 50000 50000 50000 50000	5003.2 -10 35616.4 67503.81 59286.28 -3951.01 -1149.65 -1209.53 31377.55 38069.05	4613.35 10 10 10 3951.01 1149.65 1209.53 10 10	C_PAYMENT_CA
Grand Sequence Grand Se	Query Ro	SQL 	C_D_ID () 1 1 1 1 1 1 1 1 1 1 1 1 1	C_ID 0 C 27 28 29 30 31 32 33 34 35 36 37	DISCOUNT 0.4156 GC 0.1041 GC 0.396 GC 0.3913 GC 0.3923 GC 0.4328 GC 0.432 GC 0.432 GC 0.432 GC 0.432 GC 0.671 BC 0.2667 GC	BARABLEANTI BARABLEATION BARABLEATION BARABLEEING BARPRIDUGHT BARPRIDUGHT BARPRIPRI BARPRIPRI BARPRIPES BARPRIESE BARPRIANTI	ezdblslqgimzuj okiotntpr krpbhdyydrmip anedkycxlalr rbrtbklclu sfusadrcbyx ttpzkuhvqvlvt sxeyzox yasohdstqfemcrr hmvdraezchaxj rnvdfdnqwl	50000 50000 50000 50000 50000 50000 50000 50000 50000 50000	5003.2 -10 35616.4 67503.81 59286.28 -3951.01 -1149.65 -1209.53 31377.55 38069.05 53852.94	4613.35 10 10 10 10 3951.01 1149.65 1209.53 10 10 10	C_PAYMENT_CN
Grand Sequence Grand Se	Query Ro Query	SQL .w_ID 1 1 1 1 1 1 1 1 1 1 1 1 1	C_D_ID () 1 1 1 1 1 1 1 1 1 1 1 1 1	C_ID 0 C C 27 28 29 30 31 32 33 34 35 36 37 38	DISCOUNT ⊕ C_CREDIT 0.4155 GC 0.1841 GC 0.385 GC 0.387 GC 0.3913 GC 0.3428 GC 0.428 GC 0.428 GC 0.428 GC 0.428 GC 0.421 GC 0.6771 BC 0.667 GC	BARABLEANTI BARABLEATION BARABLEATION BARABLEATION BARABLEATION BARAPRIDAR BARPRIDAR BARPRIABLE BARPRIPRES BARPRIESE BARPRICALLY	ezdblslqgimzuj okiotntpr krpbhdyydrmip anedkycxlalr rbrtbklclu sfusadrcbyx ttpzkuhvqvlvt sxeyzox yasohdstqfemcrr hmvdraezchaxj stjztkvhtho	50000 50000 50000 50000 50000 50000 50000 50000 50000 50000	5003.2 -10 35616.4 67503.81 59286.28 -3951.01 -1149.65 -1209.53 31377.55 38069.05 53852.94 -10	4613.35 10 10 10 3951.01 1149.65 1209.53 10 10 10 10	; c_payment_cn
Image: Sequence	Query R P ⊆ Query R </td <td>SQL W ID () 1 1 1 1 1 1 1 1 1 1 1 1 1</td> <td>C_D_ID 0 1 1 1 1 1 1 1 1 1 1 1 1 1</td> <td>C_D & C 27 28 29 30 31 32 33 34 35 36 37 38 39 40 41</td> <td>DSCOUNT () C_CREDT 0.4155 GC 0.1841 GC 0.355 GC 0.3913 GC 0.3913 GC 0.4328 GC 0.4328 GC 0.4328 GC 0.432 GC 0.432 GC 0.432 GC 0.6677 GC 0.6677 GC 0.6567 GC 0.4486 GC 0.4488 GC</td> <td>BARABLEANTI BARABLEATION BARABLEATION BARABLEATION BARPRIDAR BARPRIDGHT BARPRIABLE BARPRIABLE BARPRIANTI BARPRIANTI BARPRIALION</td> <td>ezdblslqgimzuj okiotntpr krpbhdyydrmip anedkycxlalr rbrtbklclu stusadrcbyx ttpzkuhvqvlvt sxeyzox yasohdstafemcrr hmvdraezchaxj rnvdfdnqvl stjztkuhth tezmygv tzoknspecmsru zwskeff</td> <td>50000 50000 50000 50000 50000 50000 50000 50000 50000 50000 50000 50000 50000</td> <td>5003.2 -10 35616.4 67503.81 59286.28 -3951.01 -1149.65 -1209.53 31377.55 38069.05 53852.94 -10 52543.75 85143.57 17865.26</td> <td>4613.35 10 10 10 10 3951.01 1149.65 1209.53 10 10 10 10 10 10 10 10 10 10 10 10 10</td> <td></td>	SQL W ID () 1 1 1 1 1 1 1 1 1 1 1 1 1	C_D_ID 0 1 1 1 1 1 1 1 1 1 1 1 1 1	C_D & C 27 28 29 30 31 32 33 34 35 36 37 38 39 40 41	DSCOUNT () C_CREDT 0.4155 GC 0.1841 GC 0.355 GC 0.3913 GC 0.3913 GC 0.4328 GC 0.4328 GC 0.4328 GC 0.432 GC 0.432 GC 0.432 GC 0.6677 GC 0.6677 GC 0.6567 GC 0.4486 GC 0.4488 GC	BARABLEANTI BARABLEATION BARABLEATION BARABLEATION BARPRIDAR BARPRIDGHT BARPRIABLE BARPRIABLE BARPRIANTI BARPRIANTI BARPRIALION	ezdblslqgimzuj okiotntpr krpbhdyydrmip anedkycxlalr rbrtbklclu stusadrcbyx ttpzkuhvqvlvt sxeyzox yasohdstafemcrr hmvdraezchaxj rnvdfdnqvl stjztkuhth tezmygv tzoknspecmsru zwskeff	50000 50000 50000 50000 50000 50000 50000 50000 50000 50000 50000 50000 50000	5003.2 -10 35616.4 67503.81 59286.28 -3951.01 -1149.65 -1209.53 31377.55 38069.05 53852.94 -10 52543.75 85143.57 17865.26	4613.35 10 10 10 10 3951.01 1149.65 1209.53 10 10 10 10 10 10 10 10 10 10 10 10 10	
Image: Second	Query Ro Query	SQL W ID () 1 1 1 1 1 1 1 1 1 1 1 1 1	C_D_ID 0 1 1 1 1 1 1 1 1 1 1 1 1 1	C_ID 0 C 27 28 29 30 31 32 33 34 35 36 37 38 39 40	DISCOUNT () C_CKEDIT 0.4155 GC 0.1545 GC 0.356 GC 0.356 GC 0.387 GC 0.3913 GC 0.3913 GC 0.3913 GC 0.3913 GC 0.3913 GC 0.3913 GC 0.3913 GC 0.432 GC 0.432 GC 0.432 GC 0.432 GC 0.451 GC 0.687 GC 0.566 GC 0.3687 GC 0.3586 GC 0.4512 GC	BARABLEANTI BARABLEATION BARABLEATION BARABLEATION BARPRIBAR BARPRIDUGHT BARPRIABLE BARPRIPRIS BARPRIFES BARPRIANTI BARPRICALLY BARPRICALLY BARPRIEING	ezdblslqgimzuj okiotntpr krpbhdyydrmip anedkycxlalr rbrtbklclu stusadrcbyx ttpzkuhvqvlvt sxeyzox yasohdstafencrr hmvdraezchaxj rnvdfdnqwl stjztkvhtho tezmygv tzoknsącemsru rxwektf	50000 50000 50000 50000 50000 50000 50000 50000 50000 50000 50000 50000	5003.2 -10 35616.4 67503.81 59286.28 -3951.01 -1149.65 -1209.53 31377.55 38069.05 53852.94 -10 52543.75 85143.57	4613.35 10 10 10 10 3951.01 1149.65 1209.53 10 10 10 10 10 10 10 4787.26 10	
Image: Sequence	Query R P ⊆ Query R </td <td>SQL W ID () 1 1 1 1 1 1 1 1 1 1 1 1 1</td> <td>C_D_ID 0 1 1 1 1 1 1 1 1 1 1 1 1 1</td> <td>C_D & C 27 28 29 30 31 32 33 34 35 36 37 38 39 40 41</td> <td>DSCOUNT () C_CREDT 0.4155 GC 0.1841 GC 0.355 GC 0.3913 GC 0.3913 GC 0.4328 GC 0.4328 GC 0.4328 GC 0.432 GC 0.432 GC 0.432 GC 0.6677 GC 0.6677 GC 0.6567 GC 0.4486 GC 0.4488 GC</td> <td>BARABLEANTI BARABLEATION BARABLEATION BARABLEEING BARPRIBAR BARPRIDUGHT BARPRIABLE BARPRIPRIS BARPRIPRIS BARPRICALLY BARPRICALLY BARPRIATION BARPRIEING BARPRESBAR</td> <td>ezdblslqgimzuj okiotntpr krpbhdyydrmip anedkycxlalr rbrtbklclu stusadrcbyx ttpzkuhvqvlvt sxeyzox yasohdstafemcrr hmvdraezchaxj rnvdfdnqvl stjztkuhth tezmygv tzoknspecmsru zwskeff</td> <td>50000 50000 50000 50000 50000 50000 50000 50000 50000 50000 50000 50000 50000</td> <td>5003.2 -10 35616.4 67503.81 59286.28 -3951.01 -1149.65 -1209.53 31377.55 38069.05 53852.94 -10 52543.75 85143.57 17865.26</td> <td>4613.35 10 10 10 10 3951.01 1149.65 1209.53 10 10 10 10 10 10 10 10 10 10 10 10 10</td> <td></td>	SQL W ID () 1 1 1 1 1 1 1 1 1 1 1 1 1	C_D_ID 0 1 1 1 1 1 1 1 1 1 1 1 1 1	C_D & C 27 28 29 30 31 32 33 34 35 36 37 38 39 40 41	DSCOUNT () C_CREDT 0.4155 GC 0.1841 GC 0.355 GC 0.3913 GC 0.3913 GC 0.4328 GC 0.4328 GC 0.4328 GC 0.432 GC 0.432 GC 0.432 GC 0.6677 GC 0.6677 GC 0.6567 GC 0.4486 GC 0.4488 GC	BARABLEANTI BARABLEATION BARABLEATION BARABLEEING BARPRIBAR BARPRIDUGHT BARPRIABLE BARPRIPRIS BARPRIPRIS BARPRICALLY BARPRICALLY BARPRIATION BARPRIEING BARPRESBAR	ezdblslqgimzuj okiotntpr krpbhdyydrmip anedkycxlalr rbrtbklclu stusadrcbyx ttpzkuhvqvlvt sxeyzox yasohdstafemcrr hmvdraezchaxj rnvdfdnqvl stjztkuhth tezmygv tzoknspecmsru zwskeff	50000 50000 50000 50000 50000 50000 50000 50000 50000 50000 50000 50000 50000	5003.2 -10 35616.4 67503.81 59286.28 -3951.01 -1149.65 -1209.53 31377.55 38069.05 53852.94 -10 52543.75 85143.57 17865.26	4613.35 10 10 10 10 3951.01 1149.65 1209.53 10 10 10 10 10 10 10 10 10 10 10 10 10	

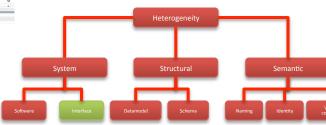






• Interface Heterogeneity – Examples

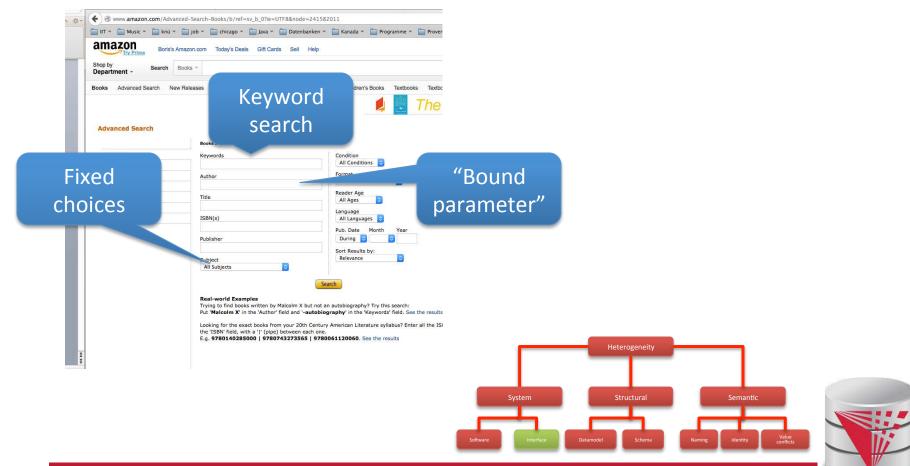
) • • • 9 22 2 3 49 (* • • • • • • •							Oracle SQL I	Developer : ligeti.	cs.iit.edu - tpcc	c .	
	68										
	🗉 🋗 ligeti.cs.i										
• • • • • • • • • • • • • • • • • • • •		- 🗐 🖪	160	L 🔬 (ta 🥔 🗔 🍂 i						
Connections	Worksheet	Query B	uilder								
dbajic fourier fourier.cs.iit.edu	SELE	CT * FRO	M custo	mer;							
ligeti.cs.lit.edu – alexr											
🗐 ligeti.cs.iit.edu - bahareh											
ligeti.cs.iit.edu - fga_user											
📋 ligeti.cs.iit.edu – haoguo 🛃 ligeti.cs.iit.edu – lordpretzel											
ligeti.cs.lit.edu – lordpretzel – himself											
ligeti.cs.lit.edu - tpcc											
Tables (Filtered)											
Views Editioning Views											
General Indexes											
🕀 ன Packages											
Orocedures											
Functions Queues											
	8										
1 Oueues Tables											
Queues Tables Triggers											
 Triggers Crossedition Triggers 											
Generation Triggers Generation Triggers Generation Triggers											
Triggers Triggers Crossedition Triggers Types Sequences											
Image: Priggers Imag	Duery Re	sult X									
Image: Crossedition Triggers	Query Re		Fetcher	1 50 rows	in 0.008 seconds						
Grigers Crossedition Triggers Grossedition Triggers G	Devery Re	😼 SQL				EDIT A C LAST	A C FIRST	A C CREDIT LIM	C BALANCE	YTD PAYMENT I ☆ C PAY	MENT CN
A Triggers Crossettion Triggers Crossettion Triggers A Cro	Devery Re	😼 SQL			in 0.008 seconds _DISCOUNT ∯ C_CR 0.4156 GC	EDIT	∲C_FIRST ezdblslqjmzuj	C_CREDIT_LIM () 50000	C_BALANCE	YTD_PAYMENT 🕸 C_PAY 4613.35	
Carsellon Triggers Consection Triggers Co	Duery Re	w_ID () C	_D_ID	C_ID ∯ C	DISCOUNT		ezdblslqgimzuj				-
Consection Triggers Consection Triggers Consection Triggers Consection Triggers Consection Triggers Sequences Sequences Sequences Consective Vene Ose Sequences Sequenc	P Query Re	SQL ₩_ID 0 C	_D_ID () 1	C_ID 0 C 27	DISCOUNT OCCR	BARABLEANTI	ezdblslqgimzuj okiotntpr	50000	5003.2	4613.35	
	Query Re C Query Re	SQL W_ID () C 1 1 1 1	_D_ID () 1 1 1 1	C_ID 0 C 27 28 29 30	DISCOUNT () C_CR 0.4156 GC 0.1041 GC 0.356 GC 0.1387 GC	BARABLEANTI BARABLECALLY	ezdblslqgimzuj okiotntpr krpbhdyydrmip anedkycxlalr	50000 50000	5003.2 -10 35616.4 67503.81	4613.35 10 10 10	
	Query Re Query Re C. 1 2 3 4 5	■ sQL w_ID 0 C 1 1 1 1 1 1 1 1	_D_ID () 1 1 1 1	C_ID 0 C 27 28 29 30 31	DISCOUNT () C_CR 0.4156 GC 0.1041 GC 0.356 GC 0.1387 GC 0.3913 GC	BARABLEANTI BARABLECALLY BARABLEATION BARABLEEING BARPRIBAR	ezdblslqgimzuj okiotntpr krpbhdyydrmip anedkycxlalr rbrtbklclu	50000 50000 50000 50000 50000	5003.2 -10 35616.4 67503.81 59286.28	4613.35 10 10 10 10 10	
Consection Triggers Consection Triggers Consection Triggers Consection Triggers Consection Triggers Sequences Seq	Query Re Query Re C. 1 2 3 4 5 6	SQL W_ID 0 C 1 1 1 1 1 1 1 1 1 1 1 1	_D_ID () 1 1 1 1 1 1 1	C_ID 0 C 27 28 29 30 31 32	_DISCOUNT ∅ C_CR 0.4156 GC 0.1041 GC 0.356 GC 0.1387 GC 0.3913 GC 0.3428 GC	BARABLEANTI BARABLECALLY BARABLEATION BARABLEEING BARPRIBAR BARPRIOUGHT	ezdblslqgimzuj okiotntpr krpbhdyydrmip anedkycxlalr rbrtbklclu sfusadrcbyx	50000 50000 50000 50000 50000 50000 50000	5003.2 -10 35616.4 67503.81 59286.28 -3951.01	4613.35 10 10 10 10 10 3951.01	
	Query Re Query	SQL W_ID 0 C 1 1 1 1 1 1 1 1 1 1 1 1 1	D_ID () 1 1 1 1 1 1 1 1 1	C_ID 0 C 27 28 29 30 31 32 33	_DISCOUNT () C_CR 0.4156 GC 0.1041 GC 0.356 GC 0.3913 GC 0.3913 GC 0.3428 GC 0.1908 GC	BARABLEANTI BARABLECALLY BARABLEATION BARABLEEING BARPRIBAR BARPRIOUGHT BARPRIABLE	ezdblslqgimzuj okiotntpr krpbhdyydrmip anedkycxlalr rbrtbklclu sfusadrcbyx ttpzkuhvqvlvt	50000 50000 50000 50000 50000 50000 50000	5003.2 -10 35616.4 67503.81 59286.28 -3951.01 -1149.65	4613.35 10 10 10 10 10 3951.01 1149.65	
	Query Re	SQL W_ID 0 C 1 1 1 1 1 1 1 1 1 1 1 1 1	D_ID () 1 1 1 1 1 1 1 1 1 1	C_ID 0 C 27 28 29 30 31 32 33 34	_DISCOUNT () C_CR 0.4156 GC 0.1041 GC 0.356 GC 0.3913 GC 0.3913 GC 0.3428 GC 0.4322 GC	BARABLEANTI BARABLECALLY BARABLEATION BARABLEEING BARPRIBAR BARPRIDUGHT BARPRIABLE BARPRIPRI	ezdblslqgimzuj okiotntpr krpbhdyydrmip anedkycxlalr rbrtbklclu sfusadrcbyx ttpzkuhvqvlvt sxeyzox	50000 50000 50000 50000 50000 50000 50000 50000	5003.2 -10 35616.4 67503.81 59286.28 -3951.01 -1149.65 -1209.53	4613.35 10 10 10 10 3951.01 1149.65 1209.53	
	▶ Query Re ▶ Query Re ▶ Query Re ▶ Query Re ↑ C. 1 2 3 4 5 6 7 8 9	SQL W_D & C 1 1 1 1 1 1 1 1 1 1 1 1 1 1 1 1	_D_ID 1 1 1 1 1 1 1 1 1 1 1 1 1	C_ID & C 27 28 29 30 31 32 33 34 35	_DISCOUNT () C_CR 0.4156 GC 0.1041 GC 0.356 GC 0.1387 GC 0.3913 GC 0.3928 GC 0.1988 GC 0.432 GC 0.432 GC 0.261 GC	BARABLEANTI BARABLEALLY BARABLEATION BARABLEEING BARPRIDAR BARPRIDUGHT BARPRIABLE BARPRIPRI BARPRIPRES	ezdblslqgimzuj okiotntpr krpbhdyydrmip anedkycxlalr rbrtbklclu sfusadrcbyx ttpzkuhvqvlvt sxeyzox yasohdstqfemcrr	50000 50000 50000 50000 50000 50000 50000 50000 50000	5003.2 -10 35616.4 67503.81 59286.28 -3951.01 -1149.65 -1209.53 31377.55	4613.35 10 10 10 10 3951.01 1149.65 1209.53 10	
Images Images Images	Query Re	sol 1 1 1 1 1 1 1 1 1 1 1 1 1 1 1 1 1 1	_D_ID 1 1 1 1 1 1 1 1 1 1 1 1 1	C_ID 0 C 27 28 29 30 31 32 33 34 35 36	_DISCOUNT () C_CR 0.4156 GC 0.1041 GC 0.356 GC 0.387 GC 0.3913 GC 0.3428 GC 0.1988 GC 0.432 GC 0.432 GC 0.261 GC	BARABLEANTI BARABLEATION BARABLEATION BARABLEEING BARPRIDAR BARPRIDUGHT BARPRIABLE BARPRIPRI BARPRIPRES BARPRIESE	ezdblslqgimzuj okiotntpr krpbhdyydrmip anedkycxlalr rbrtbklclu sfusadrcbyx ttpzkuhvqvlvt sxeyzox yasohdstqfemcrr hmvdraezchaxj	50000 50000 50000 50000 50000 50000 50000 50000 50000	5003.2 -10 35616.4 67503.81 59286.28 -3951.01 -1149.65 -1209.53 31377.55 38069.05	4613.35 10 10 10 3951.01 1149.65 1209.53 10 10	
Grossellon Triggers G	Query Re	sqL 1	_D_ID () 1 1 1 1 1 1 1 1 1 1 1 1 1	C_ID 0 C 27 28 29 30 31 32 33 34 35 36 37	_DISCOUNT 0.4156 GC 0.1041 GC 0.3913 GC 0.3913 GC 0.3913 GC 0.3913 GC 0.432 GC 0.432 GC 0.261 GC 0.2667 GC	BARABLEANTI BARABLEATIM BARABLEATIM BARABLEEING BARPRIDUGHT BARPRIDBAR BARPRIPRI BARPRIPRI BARPRIPS BARPRIESE BARPRIANTI	ezdblslqgimzuj okiotntpr krpbhdyydrmip anedkycxlalr rbrtbklclu sfusadrcbyx ttpzkuhvqvlvt sxeyzox yasohdstqfemcrr hmvdraezchaxj rnvdfdnqwl	50000 50000 50000 50000 50000 50000 50000 50000 50000 50000	5003.2 -10 35616.4 67503.81 59286.28 -3951.01 -1149.65 -1209.53 31377.55 38069.05 53852.94	4613.35 10 10 10 3951.01 1149.65 1209.53 10 10 10	
• Torgers • Crossedition Triggers • Sequences • Sequences • Sequences • Sequences • Sequences • Crossedition Triggers • Crossedition Triggers • Sequences • Sequences • Sequences • Sequences • Sequences • Crossedition Triggers • Crossedition Triggers • Crossedition Triggers • Crossedition Triggers • Crossedition •	Query Re Query R Query Re Q	Image: Solution Solution Column Solution 1 1 1 1 1 1 1 1 1 1 1 1 1 1 1 1 1 1 1 1 1 1 1 1 1 1 1 1 1 1 1 1 1 1 1 1 1 1 1 1 1 1	_D_ID () 1 1 1 1 1 1 1 1 1 1 1 1 1	C_ID 0 0 C 27 28 29 30 31 32 33 34 35 36 37 38	_DISCOUNT ↓ C_CR 0.4156 GC 0.1041 GC 0.356 GC 0.3353 GC 0.3913 GC 0.4328 GC 0.4328 GC 0.4328 GC 0.432 GC 0.261 GC 0.771 BC 0.2657 GC 0.8597 GC	BARABLEANTI BARABLECALLY BARABLECALLY BARABLECING BARPRIBAR BARPRIDUGHT BARPRIPAL BARPRIPAL BARPRIPAL BARPRIPAL BARPRIPALSE BARPRICALLY	ezdblslqgimzuj okiotntpr krpbhdyydrmip anedkycxlalr rbrtbklclu sfusadrcbyx ttpzkuhvqvlvt sxeyzox yasohdstqfemcrr hmvdraezchaxj stjztkvhtho	50000 50000 50000 50000 50000 50000 50000 50000 50000 50000 50000	5003.2 -10 35516.4 67503.81 59286.28 -3951.01 -1149.65 -1209.53 31377.55 38069.05 53852.94 -10	4613.35 10 10 10 10 3951.01 1149.65 1209.53 10 10 10 10	
• Torgers • Crossedition Triggers • Sequences • Sequences • Sequences • Sequences • Sequences • Crossedition Triggers • Crossedition Triggers • Sequences • Sequences • Sequences • Sequences • Sequences • Crossedition Triggers • Crossedition Triggers • Crossedition Triggers • Crossedition Triggers • Crossedition •	Query Re Query R Query Re Query R Query	Image: Solution Solution 1 1 1 1 1 1 1 1 1 1 1 1 1 1 1 1 1 1 1 1 1 1 1 1 1 1 1 1 1 1 1 1 1 1 1 1 1 1	D_ID () 1 1 1 1 1 1 1 1 1 1 1 1 1	C_ID 0 0 C 27 28 29 30 31 32 33 34 35 36 37 38 39	_DISCOUNT ♦ C_CR 0.4156 GC 0.1041 GC 0.387 GC 0.3973 GC 0.3973 GC 0.3928 GC 0.4228 GC 0.4228 GC 0.4228 GC 0.261 GC 0.6771 BC 0.2667 GC 0.5148 GC	BARABLEANTI BARABLECALLY BARABLECING BARABLEEING BARPRIBAR BARPRIDUGHT BARPRIABLE BARPRIPRIB BARPRIPRIS BARPRIFISE BARPRIANTI BARPRICALLY BARPRIATION	ezdblslqgimzuj okiotntpr krpbhdyydrmip anedkycklan rbrtbklclu sfusadrcbyx ttpzkuhvqvlvt ttpzkuhvqvlvt ttpzkuhvqvlvt skyzox yasohdstqfemcrr hmvdraezchaxj rnvdfdnqwl stjztkvhtho tezmxgy	50000 50000 50000 50000 50000 50000 50000 50000 50000 50000 50000 50000	5003.2 -10 35616.4 67503.81 59286.28 -3951.01 -1149.65 -1209.53 31377.55 38069.05 53852.94 -10 53852.94 -10	4613.35 10 10 10 3951.01 1149.65 1209.53 10 10 10 10 10 4787.26	
• Torgers • Crossedition Triggers • Sequences • Sequences • Sequences • Sequences • Sequences • Crossedition Triggers • Crossedition Triggers • Sequences • Sequences • Sequences • Sequences • Sequences • Crossedition Triggers • Crossedition Triggers • Crossedition Triggers • Crossedition Triggers • Crossedition •	Query Re Query R Query Re Q	Image: Solution Solution 1 1 1 1 1 1 1 1 1 1 1 1 1 1 1 1 1 1 1 1 1 1 1 1 1 1 1 1 1 1 1 1 1 1 1 1 1 1	D_ID () 1 1 1 1 1 1 1 1 1 1 1 1 1	C_ID 0 0 C 27 28 29 30 31 32 33 34 35 36 37 38 39 40	_DISCOUNT ≬ C_CR 0.1136 GC 0.356 GC 0.337 GC 0.3387 GC 0.3387 GC 0.3428 GC 0.3428 GC 0.428 GC 0.428 GC 0.261 GC 0.3677 IBC 0.3687 GC 0.3148 GC 0.4612 GC	BARABLEANTI BARABLECALTO BARABLECATION BARABLECING BARAPILBA BARAPILBALE BARAPILBALE BARAPILFESE BARAPILATU BARAPILALTO BARAPILEALTO BARAPILENG	ezdblslqgimzuj okiotntpr krpbhdyydrmip anedkycxlalr rbrtbklclu sfusadrcbyx ttpzkuhvqlvt sxeyzox yasohdstqfemcrr hmvdraezchaxj rnvdfdnqwl stjztkvhtha tezmxgecmsru	50000 50000 50000 50000 50000 50000 50000 50000 50000 50000 50000 50000	5003.2 -10 35616.4 67503.81 59286.28 -3951.01 -1149.65 -1209.53 31377.55 38069.05 53852.94 -10 52543.75 85143.57	4613.35 10 10 10 3951.01 1149.65 1209.53 10 10 10 10 10 10 10 10 10 10	
Image: Torgers Image: Crossellion Triggers Image: Crossellion Triggers Image: Sequences	Query Re Query R Query Re Query R	Image: Solution Image: Solution 1 1 1 1 1 1 1 1 1 1 1 1 1 1 1 1 1 1 1 1 1 1 1 1 1 1 1 1 1 1 1 1 1 1 1 1	D_ID 0 1 1 1 1 1 1 1 1 1 1 1 1 1	C_ID 0 0 C 27 28 29 30 31 32 33 34 35 36 37 38 39 40 41	205COUNT ♦ C_CR 0.4156 6C 0.1041 6C 0.387 6C 0.387 6C 0.387 6C 0.3928 6C 0.3928 6C 0.4228 6C 0.4228 6C 0.6771 8C 0.667 6C 0.3148 6C 0.4588 6C	BARABLEANTI BARABLEATION BARABLEATION BARABLEEING BARAPILOUGHT BARAPILOUGHT BARAPILOUGHT BARAPILARE BARAPILARE BARAPILARE BARAPILALT BARAPILALTION BARAPILEING BARAPILESBAR	ezdblslqgimzuj okiotntpr krpbhdyydrmip anedkycxlalr rbrtbklclu stusadrcbyx ttpzkuhvqvlvt sxeyzox yasohdstafemcrr hmvdraezchaxj rnvdfdngvl stjztkuhth tezmygv tzoknsgecmsru rxwektf	50000 50000 50000 50000 50000 50000 50000 50000 50000 50000 50000 50000 50000	5003.2 -10 35616.4 67503.81 59286.28 -3951.01 -1149.65 -1209.53 31377.55 38069.05 53852.94 -10 52543.75 85143.57 17865.26	4613.35 10 10 10 10 3951.01 1149.65 1209.53 10 10 10 10 10 3054.87	
A Consection Triggers Consection	Query Re Query R Query Re Q	Image: Solution Solution 1 1 1 1 1 1 1 1 1 1 1 1 1 1 1 1 1 1 1 1 1 1 1 1 1 1 1 1 1 1 1 1 1 1 1 1 1 1	D_ID () 1 1 1 1 1 1 1 1 1 1 1 1 1	C_ID 0 0 C 27 28 29 30 31 32 33 34 35 36 37 38 39 40	_DISCOUNT ≬ C_CR 0.1136 GC 0.356 GC 0.337 GC 0.3387 GC 0.3387 GC 0.3428 GC 0.3428 GC 0.428 GC 0.428 GC 0.261 GC 0.3677 IBC 0.3687 GC 0.3148 GC 0.4612 GC	BARABLEANTI BARABLECALTO BARABLECATION BARABLECING BARAPILBA BARAPILBALE BARAPILBALE BARAPILFESE BARAPILATU BARAPILALTO BARAPILEALTO BARAPILENG	ezdblslqgimzuj okiotntpr krpbhdyydrmip anedkycxlalr rbrtbklclu stusadrcbyx ttpzkuhvqvlvt sxeyzox yasohdstafemcrr hmvdraezchaxj rnvdfdngvl stjztkuhth tezmygv tzoknsgecmsru rxwektf	50000 50000 50000 50000 50000 50000 50000 50000 50000 50000 50000 50000	5003.2 -10 35616.4 67503.81 59286.28 -3951.01 -1149.65 -1209.53 31377.55 38069.05 53852.94 -10 52543.75 85143.57	4613.35 10 10 10 3951.01 1149.65 1209.53 10 10 10 10 10 10 10 10 10 10	MENT_CNT





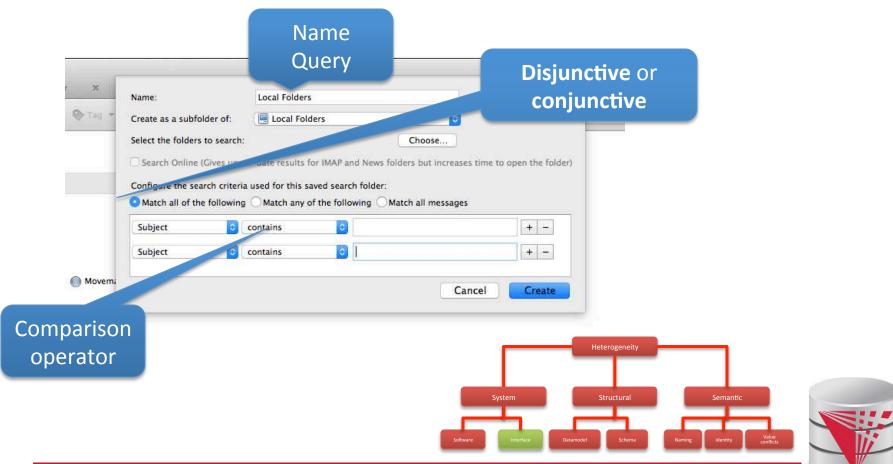


Interface Heterogeneity – Examples
 – Web-form (with DB backend?)



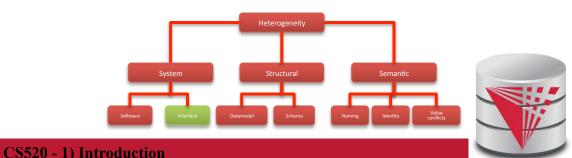


Interface Heterogeneity – Examples
 – Email-client





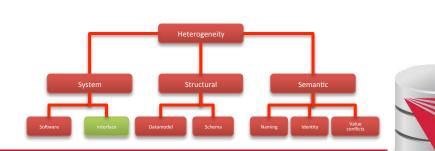
- Problems with interface heterogeneity
 - Global query language is more powerful
 - User queries may not be executable
 - Integration system has to evaluate part of the query
 - Bound parameters are incompatible with query
 - User query may not be executable





- Example: more expressive global language
 - SQL with one table
 - books (title, author, year, isbn, genre)
 - Web form for books about history shown below
 - What problems do may arise translating user queries?

Books Search		
Keywords		
Author Steven	Kina	
Title	ITTIG	
ISBN(s)		
ISBN(s)		

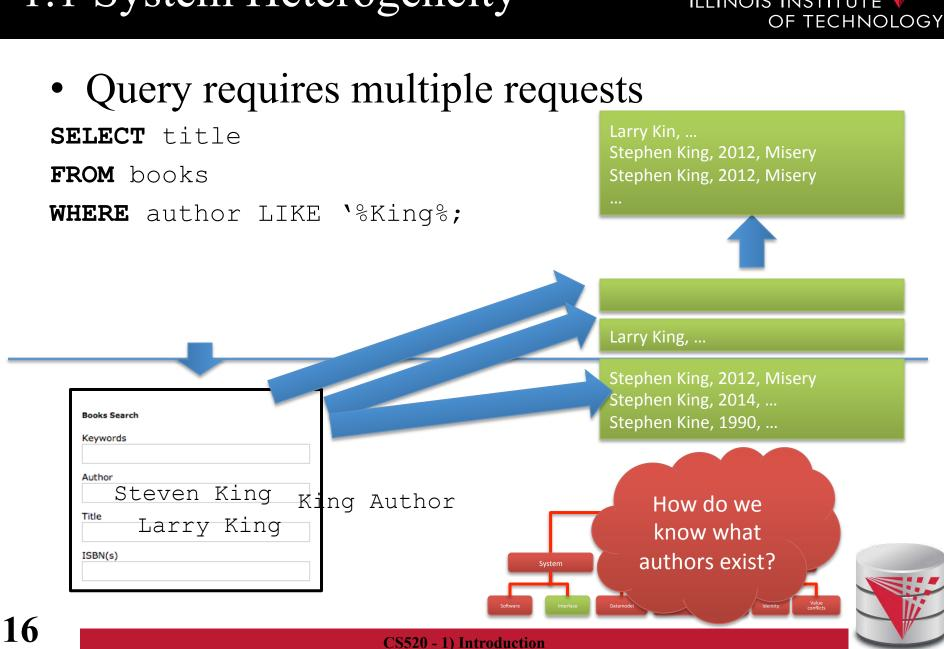




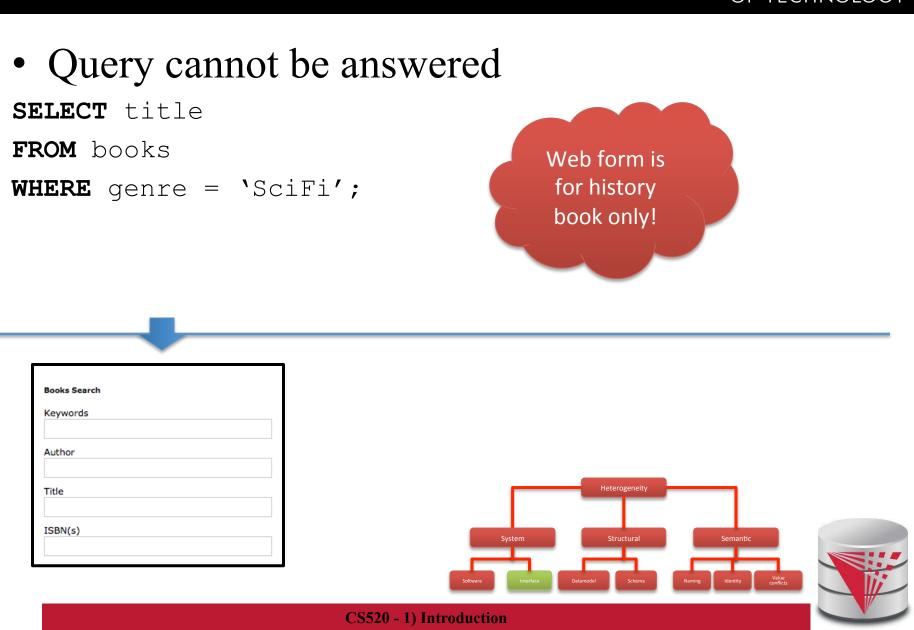
• Integration system has to process part of the query Stephen King, 2012, Misery **SELECT** title FROM books WHERE author = 'Steven King' Stephen King, 2012, Misery **AND** year = 2012; Stephen King, 2014, ... Stephen Kine, 1990, ... **Books Search** Keywords Author Steven King Title

ISBN(s)

15



ILLINOIS INSTITUTE OF TECHNOLOGY



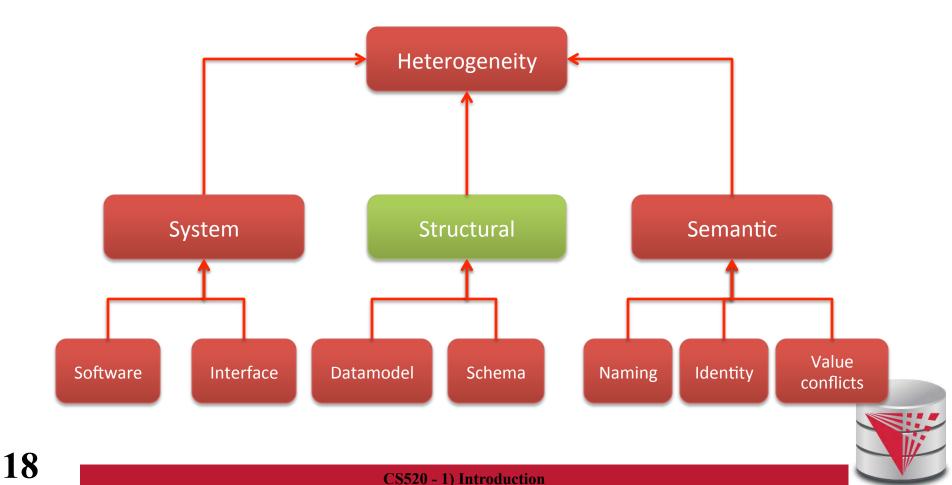
17



1.1 Heterogeneity +Autonomy

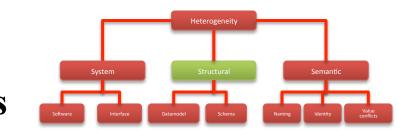


• Taxonomy of Heterogeneity



- Data model
 - Different semantic/expressiveness
 - Different structure
- Schema

- Integrity constraints, keys
- Schema elements:
 - use attribute or separate relations)
- Structure:
 - e.g., normalized vs. denormalized relational schema



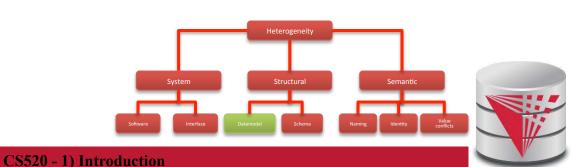






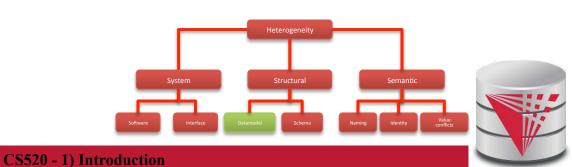
- Data model
 - Relational model
 - XML model
 - Object-oriented model
 - Ontological model
 - JSON

. . .





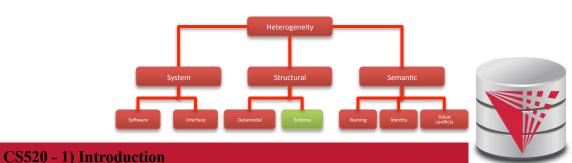
- Example: data model
 - Relational model
 - XML model
 - JSON
 - -00
- Person and their addresses





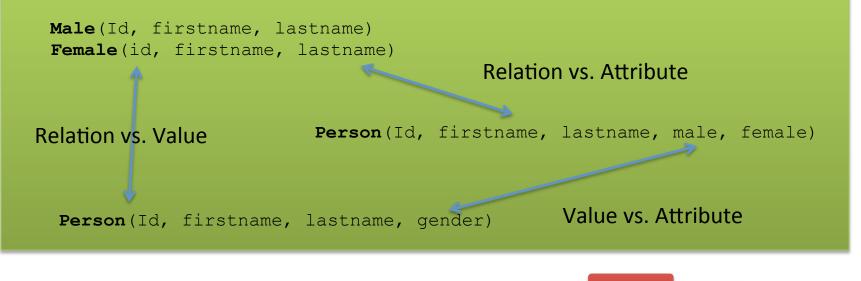
• Schema

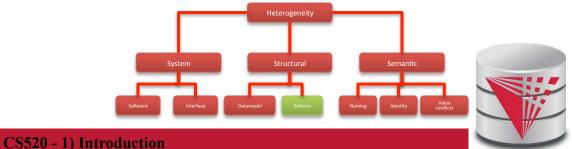
- Modeling choices
 - Relation vs. attribute
 - Attribute vs. value
 - Relation vs. value
- Naming
- Normalized vs. denormalized (relational concept)
- Nesting vs. reference





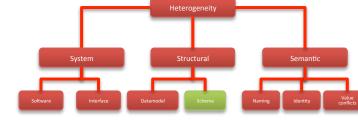
Example: Modeling choices







- Relation-relation conflicts
 - Naming conflicts
 - Relations with different name representing the same data (**synonym**)
 - Relations with same name representing different information (homonym)
 - Structural conflicts
 - Missing attributes
 - Many-to-one
 - Missing, but derivable attributes
 - Integrity constraint conflicts



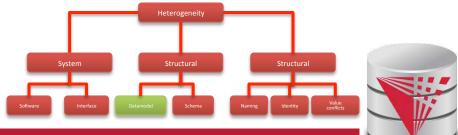


Example: Conflicts between relations

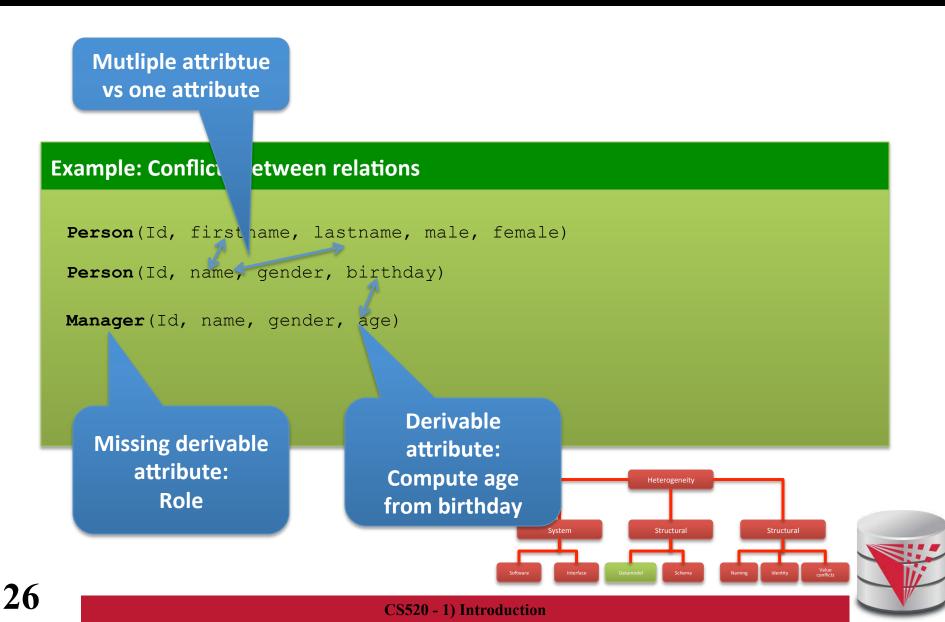
Person(Id, firstname, lastname, male, female)

Person(Id, name, gender, birthday)

Manager(Id, name, gender, age)









- Attribute-attribute conflicts
 - Naming conflicts
 - Attributes with different name representing the same data (**synonym**)
 - Attributes with same name representing different information (homonym)
 - Default value conflict
 - Integrity constraint conflicts
 - Datatype
 - Constraints restricting values

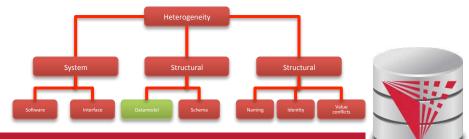







Example: Conflicts between attributes and attributes

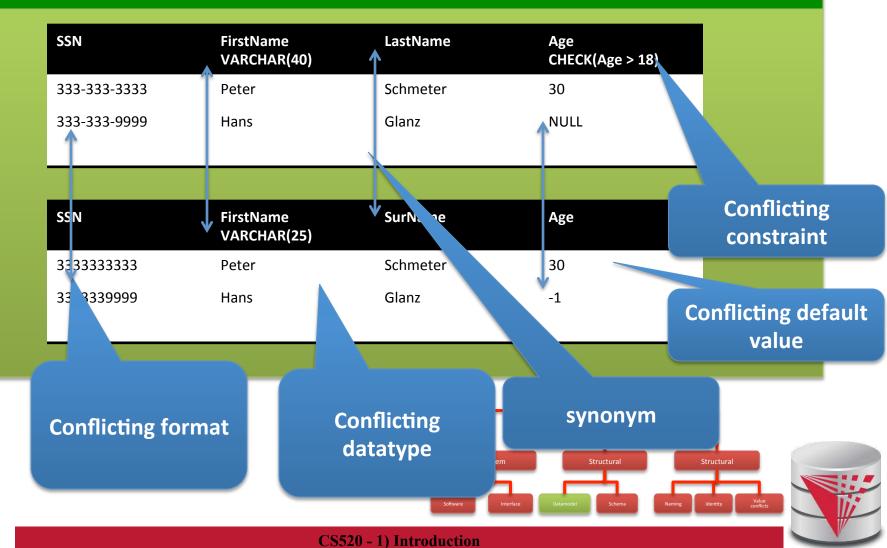
SSN	FirstName VARCHAR(40)	LastName	Age CHECK(Age > 18)
333-333-3333	Peter	Schmeter	30
333-333-9999	Hans	Glanz	NULL
SSN	FirstName	SurName	Age
551	VARCHAR(25)		U U
333333333		Schmeter	30
	VARCHAR(25)	Schmeter Glanz	





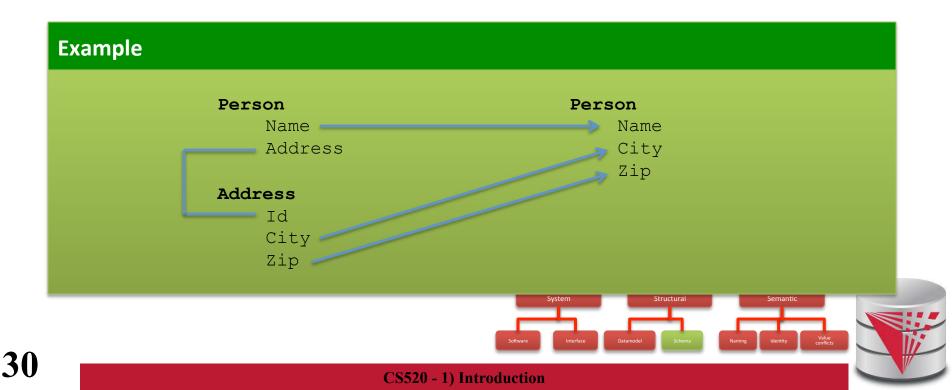


Example: Conflicts between attributes and attributes



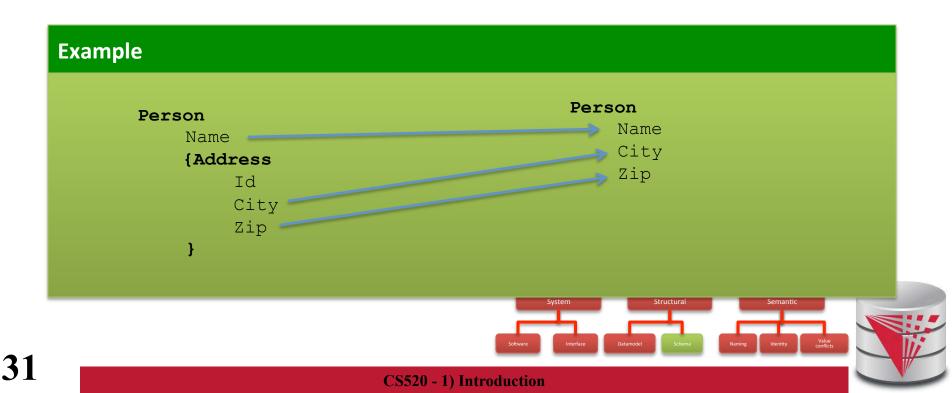


- Normalized vs. denormalized
 - E.g., relational model: Association between entities can be represented using multiple relations and foreign keys or one relation



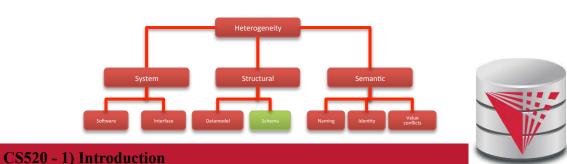


- Nested vs. flat
 - Association between entities can be represented using nesting or references (previous slides)





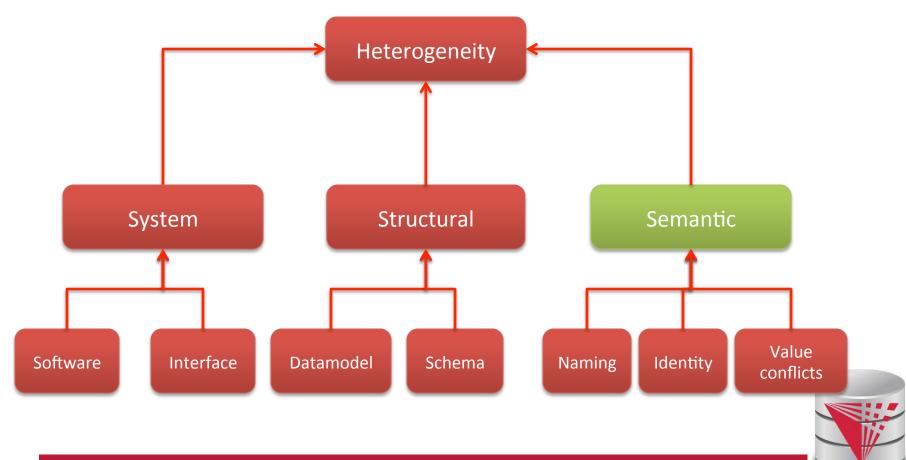
- Problems caused by schema heterogeneity
 - Unified access to multiple schemas or integrate schemas into new schema
 - Schema level: schema mapping, model management operators, schema languages
 - **Data Level:** virtual data integration, data exchange, warehousing (ETL)



1.1 Heterogeneity +Autonomy



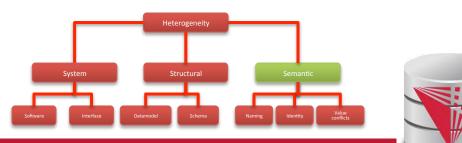
• Taxonomy of Heterogeneity



CS520 - 1) Introduction



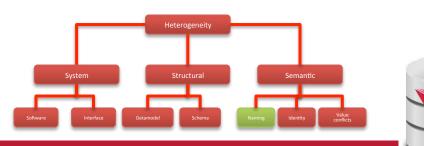
- Semantic Heterogeneity
 - Naming Conflicts
 - Identity Conflicts (Entity resolution)
 - Value Conflicts (Data Fusion)





Naming Conflicts

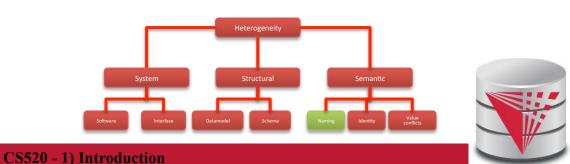
- Ontological (concepts)
 - Birds vs. Animals
- Synonyms
 - Surname vs. last name
- Homonyms
- Units
 - Gallon vs. liter
- Values
 - Manager vs. Boss







- Ontological concepts
 - Relationships between concepts
 - $\mathbf{A} = \mathbf{B}$ Equivalence
 - $\mathbf{A} \subseteq \mathbf{B}$ Inclusion
 - $\mathbf{A} \cap \mathbf{B}$ Overlap
 - $\mathbf{A} \neq \mathbf{B}$ Disjunction





- Ontological concepts
 - Relationships between concepts
 - $\mathbf{A} = \mathbf{B}$ Equivalence
 - $\mathbf{A} \subseteq \mathbf{B}$ Inclusion
 - $\mathbf{A} \cap \mathbf{B}$ Overlap
 - $\mathbf{A} \neq \mathbf{B}$ Disjunction

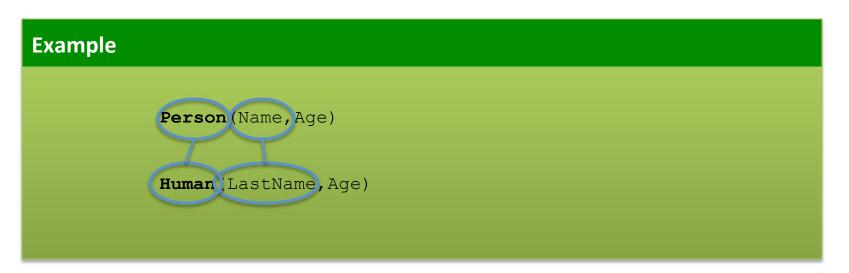
Example

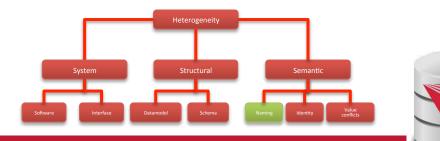
Equivalence: Human vs Homo sapiens
Inclusion: Bird vs Animal
Overlap: Animal vs aquatic lifeform
Disjunction: Fish vs Mamal






- Naming concepts (synonyms)
 - Different words with same meaning

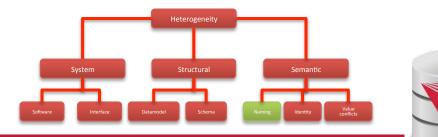






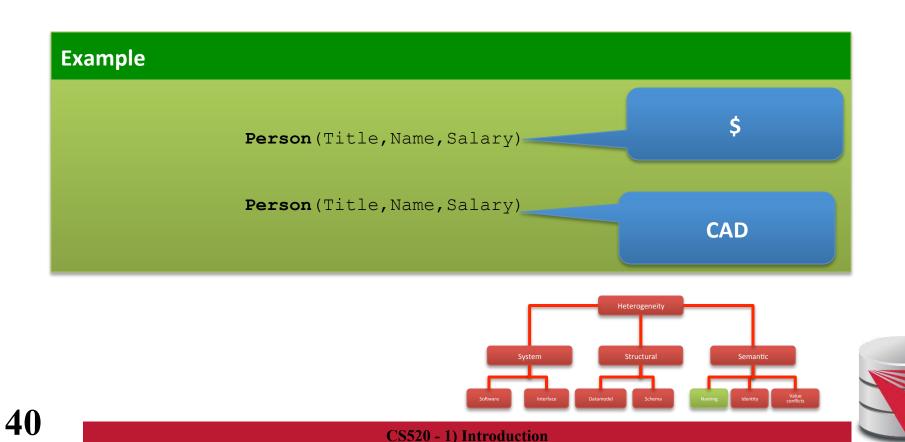
- Naming concepts (homonyms)
 - Same words with different meaning





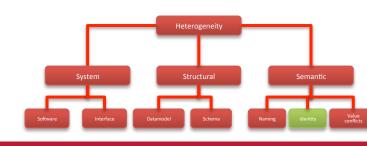


• Naming concepts (units)





- Identity Conflicts
 - What is an object?
 - E.g., multiple tuples in relational model
 - Central question:
 - Does object A represent the same entity as B
 - This problem has been called
 - Entity resolution
 - Record linkage
 - Deduplication

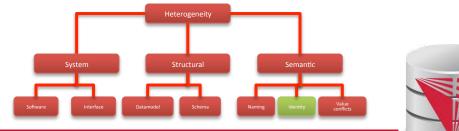






• Identity Conflicts









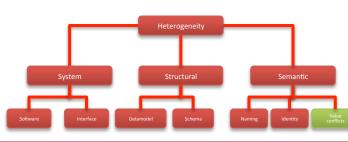
• Value Conflicts

- Objects representing the same entities have conflicting values for semantically equivalent attributes
 - We have to identified that these objects are represent the same entitity first!
- Resolving such conflicts require Data Fusion

CS520 - 1) Introduction

- Pick value from conflicting values
- Numerical methods: e.g., average
- Preferred value

. . .





1.1 Autonomy



- How autonomous are data sources
 - One company
 - Can enforce, e.g., schema and software
 - The web
 - Website decides
 - Interface
 - Determines access restrictions and limits
 - Availability
 - Format

. . .

Query restrictions





- Cleaning and prepreparation
- Entity resolution
- Data Fusion
- Schema matching
- Schema mapping
- Query rewrite
- Data translation



1.3 Data integration architectures

- Virtual data integration
- Data Exchange
- Peer-to-peer data integration
- Datawarehousing
- Big Data analytics



ILLINOIS INSTITUTE

OF TECHNOLOGY



• Query Equivalence

- Complexity for different query classes

• Query Containment

- Complexity for different query classes

- Datalog
 - Recursion + Negation
- Integrity Constraints

- Logical encoding of integrity constraints

• Similarity Measures/Metrics





- You know some types of integrity constraints already
 - Functional dependencies
 - Keys are a special case
 - Foreign keys
 - We have not really formalized that



- Other types are
 - Conditional functional dependencies
 - E.g., used in cleaning
 - Equality-generating dependencies
 - Multi-valued dependencies
 - Tuple-generating dependencies
 - Join dependencies
 - Denial constraints





- How to manage all these different types of constraints?
 - Has been shown that these constraints can be expressed in a logical formalism.
 - Formulas which consist of relational and comparison atoms. Variables represent values
 - R(x,y,z)

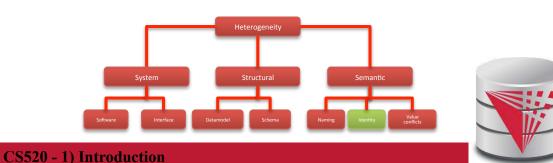
•
$$\mathbf{x} = \mathbf{y}$$





Example

 $\begin{array}{l} \mbox{Primary Key R(\underline{A},B):} \\ &\forall x,y,z:R(x,y)\wedge R(x,z)\rightarrow y=z \end{array} \\ \mbox{Functional Dependency R(A,B) with A->B:} \\ &\forall x,y,z,a:R(x,y)\wedge R(z,a)\wedge x=z\rightarrow y=a \end{array} \\ \mbox{Foreign Key R(\underline{A},B), S(C,D) where D is FK to R:} \\ &\forall x,y:S(x,y)\rightarrow \exists z:R(y,z) \end{array}$





- Types of constraints we will use a lot
 - Tuple-generating dependencies (tgds)
 - Implication with conjunction of relational atoms
 - Foreign keys and schema mappings (later) $\forall \vec{x} : \phi(\vec{x}) \to \exists \vec{y} : \psi(\vec{x}, \vec{y})$
 - Equality-generating dependencies (egds)
 - Generalizes keys, FDs

$$\forall \vec{x} : \phi(\vec{x}) \to \wedge_{k=1}^{n} x_{i_k} = x_{j_k}$$





- What is datalog?
 - Prolog for databases (syntax very similar)
 - A logic-based query language
- Queries (Program) expressed as set of rules

$$Q(\vec{x}):-R_1(\vec{x_1}),\ldots,R_n(\vec{x_n}).$$

• One Q is specified as the answer relation (the relation returned by the query)



1.4 Datalog - Intuition



• A Datalog rule

$$Q(\vec{x}):-R_1(\vec{x_1}),\ldots,R_n(\vec{x_n}).$$

• For all bindings of variables in the right-hand side (RHS) that makes the RHS true (conjunction) return bindings of \vec{x}

Example

Q(Name):- Person(Name,Age).
Return names of persons





- A Datalog program is a set of datalog rules
 Optionally a distinguished answer predicate
- A Datalog rule is

$$Q(\vec{x}):-R_1(\vec{x_1}),\ldots,R_n(\vec{x_n}).$$

- X's are lists of variables and constants
- **Ri's** are relation names
- **Q** is a relation name

1.4 Datalog - Terminology



- Left-hand side of a rule is called it's **head**
- Right-hand side of a rule is called it's **body**
- Relation are called **predicates**
- $R(\vec{x})$ is called an **atom**
- An **instance** I of a database is the data
- The **active domain** adom(I) of an instance I is the set of all constants that occur in I

$$Q(\vec{x}):-R_1(\vec{x_1}),\ldots,R_n(\vec{x_n}).$$



1.4 Datalog - Terminology



Example

Q(N):- Person(N,A).

N, A are **variables**

Q(N) is an **atom**

Person and Q are **predicates**

Name	Age	
peter	34	
bob	45	

Activate domain adom(I) = {peter,bob,34,45}



- Intensional vs. extensional
 - Extensional database (edb)
 - What we usually call database
 - Intensional database (idb)
 - Relations that occur in the head of rules (are populated by the query)
 - Usually we assume that these do not overlap

$$Q(\vec{x}):-R_1(\vec{x_1}),\ldots,R_n(\vec{x_n}).$$





- A datalog program is safe if all its rules are **safe**
- A rule is **safe** if all variables in \vec{x} occur in at least one $\vec{x_i}$

$$Q(\vec{x}):-R_1(\vec{x_1}),\ldots,R_n(\vec{x_n}).$$

Example

Q(Name):- Person(Name,Age). (safe)
Q(Name,Sal):-Peron(Name,Age). (unsafe)





- The instance of an idb predicate Q in a datalog program for an edb instance I contains all facts that can be derived by applying rules with Q in the head
- A rule derives a fact Q(c) if we can find a binding of variables of the rule to constants from adom(I) such that x is bound to c and the body is true

$$Q(\vec{x}):-R_1(\vec{x_1}),\ldots,R_n(\vec{x_n}).$$



1.4 Datalog - Semantics



Example

Q(N):- Person(N,A).

N=peter,A=peter: Q(peter):- Person(peter,peter). N=peter,A=bob: Q(peter):- Person(peter,bob). N=peter,A=34: Q(peter):- Person(peter,34). N=bob,A=peter: Q(bob):- Person(peter,peter). N=bob,A=bob: Q(bob):- Person(peter,bob). N=bob,A=34: Q(bob):- Person(peter,34). N=34,A=peter: Q(34):- Person(34,peter). N=34,A=bob: Q(34):- Person(34,bob). N=34,A=34: Q(34):- Person(34,34).



Name	Age
peter	34
bob	34



61



• Different flavors of datalog

Conjunctive query

- Only one rule
- Expressible as Select-project-join (SPJ) query in relational algebra
- Union of conjunctive queries
 - Also allow union
 - SPJ + set union in relational algebra
 - Rules with the same head in Datalog

- Conjunctive queries with inequalities

• Also allow inequivalities, e.g., <





• Different flavors of datalog

– Recursion

- Rules may have recursion:
 - E.g., head predicate in the body
- Fix point semantics based on immediate consequence operator

- Negation (first-order queries)

- Negated relational atoms allowed
- Require that every variable used in a negated atom also occurs in at least on positive atom (**safety**)

- Combined Negation + recursion

• Stronger requirements (stratification)





Example

64

$$\begin{array}{l} Q_{1}(x,y): R(x,y), R(x,z). \\ Q_{2}(x,y): R(x,y). \\ Q_{3}(x,x): R(x,x). \\ Q_{4}(x,y): R(x,y). \\ Q_{5}(x,x): R(x,y), R(x,x). \\ Q_{6}(x,z): R(x,y), R(y,z). \end{array}$$







Example

Relation **hops(A,B)** storing edges of a graph.

```
Q_{2hop}(x,z): hop(x,y), hop(x,z).
```

```
Q_{reach}(x, y): hop(x, y).
Q_{reach}(x, z): Q_{reach}(x, y), Q_{reach}(y, z).
```

 $Q_{node}(x)$: hop(x,y). $Q_{node}(x)$: hop(y,x).





Example

```
Relation hops(A,B) storing edges of a graph.
```

 $Q_{node}(x)$: hop(x,y). $Q_{node}(x)$: hop(y,x).

 $Q_{notReach}(x, y): Q_{node}(x), Q_{node}(y),$ not $Q_{reach}(x, y).$



1.4 Containment and Equivalence



Definition: Query Equivalence

Query Q is equivalent to Q' iff for every database instance I both queries return the same result

$$Q \equiv Q' \Leftrightarrow \forall I : Q(I) = Q'(I)$$

Definition: Query Containment

Query Q is contained in query Q' iff for every database instance I the result of Q is contained in the result of Q'

$$Q \sqsubseteq Q' \Leftrightarrow \forall I : Q(I) \subseteq Q'(I)$$



1.4 Equivalence



• The problem of checking query equivalence is of different complexity depending on the **query language** and whether we consider **set or bag semantics**



1.4 Containment and Equiv.



Example

$$Q_1(x,y): R(x,y), R(x,z).$$

 $Q_2(x,y): R(x,y).$
 $Q_3(x,x): R(x,x).$
 $Q_4(x,y): R(x,y).$
 $Q_5(x,x): R(x,y), R(x,x).$
 $Q_6(x,z): R(x,y), R(y,z).$



1.4 Containment and Equiv.



Example

Relation **hops(A,B)** storing edges of a graph.

```
Q_{2hop}(x,z): hop(x,y), hop(x,z).
```

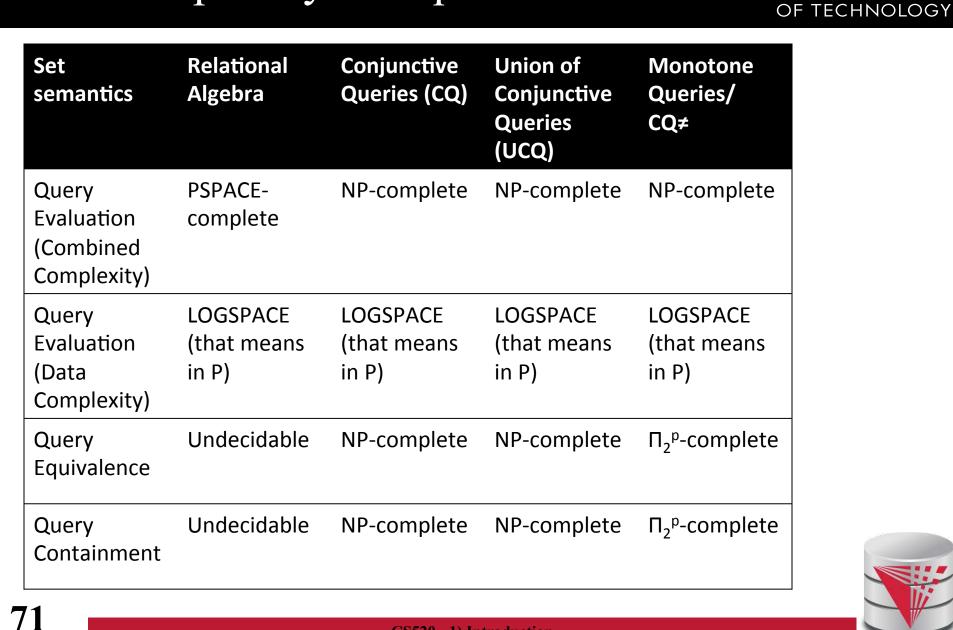
```
Q_{up2Hop}(x,z): hop(x,y),hop(x,z).
Q_{up2Hop}(x,z): hop(x,z).
```

```
\begin{aligned} & \mathbb{Q}_{\text{sym}}(x, y): \text{hop}(x, y) \\ & \mathbb{Q}_{\text{sym}}(x, y): \text{hop}(y, x) \\ & \mathbb{Q}_{\text{sym2Hop}}(x, y): \mathbb{Q}_{\text{sym}}(x, y), \mathbb{Q}_{\text{sym}}(y, z) . \end{aligned}
```

70



1.4 Complexity of Eq. and Cont.





ILLINOIS INSTITUTE

1.4 Complexity of Eq. and Cont.



Bag semantics	Relational Algebra	Conjunctive Queries (CQ)	Union of Conjunctive Queries (UCQ)	Monotone Queries/ CQ≠
Query Equivalence	Undecidable	Equivalent to graph isomorphism		It is in PSPACE, lower-bound unknown
Query Containment	Undecidable	Open Problem	Undecidable	П ₂ ^p -complete



1.4 Containment Mappings



- NP-completeness for set semantics CQ and UCQ for the containment, evaluation, and equivalence problems is based on reducing these problems to the same problem
 - [Chandra & Merlin, 1977]
- Notational Conventions:
 - head(Q) = variables in head of query Q
 - **body**(**Q**) = atoms in body of **Q**
 - vars(Q) = all variable in Q



1.4 Boolean Conjunctive Queries ILLINOIS INSTITUTE

- A conjunctive query is boolean if the head does not have any variables
 - Q() :- hop(x,y), hop(y,z)
 - We will use Q :- ... as a convention for Q() :- ...
 - What is the result of a boolean query
 - Empty result {}, e.g., no hop(x,y), hop(y,z)
 - If there are tuples matching the body, then a tuple with zero attributes is returned {()}
 - --> We interpret {} as false and {()} as true
 - Boolean query is essentially an existential check



1.4 Boolean Conjunctive Queries ILLINOIS INSTITUTE OF TECHNOLOGY

• BCQ in SQL

Example
Hop relation: Hop(A,B)
Q :- hop(x,y)
SELECT EXISTS (SELECT * FROM hop)
Note: in Oracle and DB2 we need a from clause

1.4 Boolean Conjunctive Queries ILLINOIS INSTITUTE

Example SELECT CASE WHEN EXISTS (SELECT * FROM hop) THEN 1 ELSE 0 END AS x FROM dual;

OF TECHNOLOGY

Notes:

- Oracle and DB2 FROM not optional
- Oracle has no boolean datatype

1.4 Boolean Conjunctive Queries ILLINOIS INSTITUTE OF TECHNOLOGY

• BCQ in SQL

Example		
Q :- hop(x,y), hop(y,z)		
SELECT EXISTS (SELECT *		
FROM hop 1, hop r		
WHERE 1.B = r.A)		



• How to check for containment of CQs (set)

Definition: Variable Mapping

A variable mapping ψ from query Q to query Q' maps the variables of Q to constants or variables from Q'

Definition: Containment Mapping

A containment mapping from query Q to Q' is a variable mapping ψ such that:

 $\Psi(head(Q)) = head(Q')$ $\forall R(\vec{x_i}) \in body(Q) : \Psi(\vec{x_i}) \in body(Q')$





Theorem: Containment Mapping and Query Containment

Query Q is contained in query Q' iff there exists a containment mapping ψ from Q' to Q

Example

$$Q_1(u,z): R(u,z).$$

 $Q_2(x,y): R(x,y).$

Can we find a containment mapping?





Theorem: Containment Mapping and Query Containment

Query Q is contained in query Q' iff there exists a containment mapping ψ from Q' to Q

Example

$$Q_1(u,z): R(u,z).$$

 $Q_2(x,y): R(x,y).$

$$Q_1 \rightarrow Q_2 : \Psi(u) = x, \Psi(z) = y$$
$$Q_2 \rightarrow Q_1 : \Psi(x) = u, \Psi(y) = z$$





Example

$$Q_1(a,b): R(a,b), R(c,b).$$

 $Q_2(x,y): R(x,y).$



CS520 - 1) Introduction



Example

$$Q_1(a,b): R(a,b), R(b,c).$$

 $Q_2(x,y): R(x,y).$

Do containment mappings exist?

 $Q_1 \rightarrow Q_2$: none exists $Q_2 \rightarrow Q_1$: $\Psi(x) = a$, $\Psi(y) = b$



Example

$$Q_1(a,b): R(a,b), R(c,b).$$

 $Q_2(x,y): R(x,y).$

$$Q_1 \rightarrow Q_2 : \Psi(a) = x, \Psi(b) = y, \Psi(c) = y$$

 $Q_2 \rightarrow Q_1 : \Psi(x) = a, \Psi(y) = b$





- It was shown that query evaluation, containment, equivalence as all reducible to homomorphism checking for CQ
 - Canonical conjunctive query Q^I for instance I
 - Interpret attribute values as variables
 - The query is a conjunction of all atoms for the tuples
 - $I = \{hop(a,b), hop(b,c)\} \rightarrow Q^{I} := hop(a,b), hop(b,c)$
 - Canonical instance I^Q for query Q
 - Interpret each conjunct as a tuple
 - Interpret variables as constants
 - Q :- hop(a,a) -> I^Q = {hop(a,a)}



1.4 Containment Background



- Containment Mapping <-> Containment
- Proof idea (boolean queries)
 - (if direction)
 - Assume we have a containment mapping Q_1 to Q_2
 - Consider database D
 - Q₂(D) is true then we can find a mapping from vars(Q₂) to D
 - Compose this with the containment mapping and prove that this is a result for Q_1





Example

$$Q_1(): R(a,b), R(c,b).$$

 $Q_2(): R(x,y).$
 $Q_2 \rightarrow Q_1: \Psi(x) = a, \Psi(y) = b$

$$D = \{ R(1,1), R(1,2) \}$$

$$Q_1(D) = \{ (1,1), (1,2) \}$$

 $\phi(a) = 1, \phi(b) = 2, \phi(c) = 1$

$$\Psi \phi (x) = 1$$
, $\Psi \phi (y) = 2$

1.4 Containment Background



- Containment Mapping <-> Containment
- Proof idea (boolean queries)
 - (only-if direction)
 - Assume Q₂ contained in Q₁
 - Consider canonical (frozen) database I^{Q2}
 - Evaluating Q₁ over I^{Q2} and taking a variable mapping that is produced as a side-effect gives us a containment mapping





Example

$$Q_1(): R(a,b), R(c,b).$$

 $Q_2(): R(x,y).$
 $Q_2 \rightarrow Q_1: \Psi(x) = a, \Psi(y) = b$

$$I^{Q1} = \{ (a,b), (c,b) \}$$

 ϕ is our containment mapping Ψ



1.4 Containment Background



- If you are not scared and want to know more:
 - Look up Chandra and Merlins paper(s)
 - The text book provides a more detailed overview of the proof approach
 - Look at the slides from Phokion Kolaitis excellent lecture on database theory
 - <u>https://classes.soe.ucsc.edu/cmps277/Winter10/</u>

1.4 Containment Background



- A more intuitive explanation why containment mappings work
 - Variable naming is irrelevant for query results
 - If there is a containment mapping Q to Q'
 - Then every condition enforced in Q is also enforced by Q'
 - Q' may enforce additional conditions





Example

Q₁(): **R(a,b)**, R(c,b).
Q₂(): **R(x,y)**.
Q₂ -> Q₁:
$$\Psi$$
(x) = a, Ψ (y) = b

If there exists tuples
 R(a,b) and R(c,b)
in R that make Q1 true, then we
take
 R(a,b)

to fulfill Q_2

1.4 Containment Background



- From boolean to general conjunctive queries
 - Instead of returning true or false, return bindings of variables
 - Recall that containment mappings enforce that the head is mapped to the head
 - -> same tuples returned, but again Q's condition is more restrictive





Example

$Q_1(\mathbf{a})$:	R(a,b),	R(c,b).
$Q_2(x):$	R(x,y).	
Q ₂ -> Q ₁	$:\Psi(x)=a$,	Ψ(y)=b

```
For every
    R(a,b) and R(c,b)
Q1 returns (a) and for every
    R(a,b)
Q2 returns (a)
```





- Problem faced by multiple integration tasks
 - Given two objects, how similar are they
 - E.g., given two attribute names in schema matching, given two values in data fusion/entity resolution, ...





• Object models

- Multidimensional (feature vector model)

- Object is described as a vector of values one for each dimension out of a given set of dimensions
- E.g., Dimensions are gender (male/female), age (0-120), and salary (0-1,000,000). An example object is [male, 80,70,000]

– Strings

- E.g., how similar is "Poeter" to "Peter"
- Graphs and Trees
 - E.g., how similar are two XML models





Definition: Similarity Measure

Function d(p,q) where p and q are objects, that returns a real score with

- d(p,p) = 0
- d(p,q) >= 0
- Interpretation: the lower the score the "more similar" the objects are
- We require d(p,p)=0, because nothing can be more similar to an object than itself
- Note: often scores are normalized to the range [0,1]





Example


String equality: d(p,q) = 0 if p=q
strings d(p,q) = 1 else

Euclidian distance: d(p,q) =
N-dimensional space

$$\sqrt{\sum_{i=1}^{n} (p[i] - q[i])^2}$$

replacements to transform p into q







Definition: Metric

Function d(p,q) where p and q are objects, that returns a real score with

Non-negative	d(p,q) >= 0
Symmetry	d(p,q) = d(q,p)
 Identity of indiscernibles 	d(p,q) = 0 iff p=q
Triangle inequality	d(p,q) + d(q,r) >= d(p,r)

- Metric is a stricter definition
- Which of the previous similarity measure is a metric?





Definition: Metric

Function d(p,q) where p and q are objects, that returns a real score with

•	Non-negative	d(p,q) >= 0
•	Symmetry	d(p,q) = d(q,p)
•	Identity of indiscernibles	d(p,q) = 0 iff p=q
•	Triangle inequality	d(p,q) + d(q,r) >= d(p,r)

- Metric is a stricter definition
- Which of the previous similarity measure is a metric?
 - All of them!





- Why do we care whether d is a metric?
 - Some data mining algorithms only work for metrics
 - E.g., some clustering algorithms such as k-means
 - E.g., clustering has been used in entity resolution
 - Metric spaces allow optimizations of some methods
 - E.g., Nearest Neighboorhood-search: find the most similar object to an object p. This problem can be efficiently solved using index structures that only apply to metric spaces



Summary



- Heterogeneity
 - Types of heterogeneity
 - Why do they arise?
 - Hint at how to address them
- Autonomy
- Data Integration Tasks
- Data Integration Architectures
- Background

101

 Datalog + Query equivalence/containment + Similarity + Integrity constraints



Outline



- 0) Course Info
- 1) Introduction
- 2) Data Preparation and Cleaning
- 3) Schema matching and mapping
- 4) Virtual Data Integration
- 5) Data Exchange
- 6) Data Warehousing
- 7) Big Data Analytics
- 8) Data Provenance



Outline



- 0) Course Info
- 1) Introduction
- 2) Data Preparation and Cleaning
- 3) Schema matching and mapping
- 4) Virtual Data Integration
- 5) Data Exchange
- 6) Data Warehousing
- 7) Big Data Analytics
- 8) Data Provenance

2. Overview



- Topics covered in this part
 - Causes of Dirty Data
 - Constraint-based Cleaning
 - Outlier-based and Statistical Methods
 - Entity Resolution
 - Data Fusion

2. Causes of "Dirty" Data



- Manual data entry or result of erroneous integration
 - Typos:
 - "Peter" vs. "Pteer"
 - Switching fields
 - "FirstName: New York, City: Peter"
 - Incorrect information
 - "City:New York, Zip: 60616"
 - Missing information
 - "City: New York, Zip: "

2. Causes of "Dirty" Data



- Manual data entry or result of erroneous integration (cont.)
 - Redundancy:
 - (ID:1, City: Chicago, Zip: 60616)
 - (ID:2, City: Chicago, Zip: 60616)
 - Inconsistent references to entities
 - Dept. of Energy, DOE, Dep. Of Energy, ...

2. Cleaning Methods



- Enforce Standards
 - Applied in real world
 - How to develop a standard not a fit for this lecture
 - Still relies on no human errors
- Constraint-based cleaning
 - Define constraints for data
 - "Make" data fit the constraints
- Statistical techniques
 - Find outliers and smoothen or remove
 - E.g., use a clustering algorithm



2. Overview



- Topics covered in this part
 - Causes of Dirty Data
 - Constraint-based Cleaning
 - Outlier-based and Statistical Methods
 - Entity Resolution
 - Data Fusion

6



- Constraint-based cleaning
 - Choice of constraint language
 - Detecting violations to constraints
 - Fixing violations (automatically?)





- First work focused on functional dependencies (FDs)
- Extensions of FDs have been proposed to allow rules that cannot be expressed with FDs
 - E.g., conditional FDs only enforce the FD is a condition is met
 - -> finer grained control, e.g., zip -> city only if country is US
- Constraints that consider master data
 - Master data is highly reliable data such as a government issued zip, city lookup table



2.1 Constraint Languages (cont.)

- Denial constraints
 - Generalize most other proposed constraints
 - State what should not be true
 - Negated conjunction of relational and comparison atoms

$$\forall \vec{x} : \neg(\phi(\vec{x}))$$

- Here we will look at FDs mainly and a bit at denial constraints
 - Sometimes use logic based notation introduced previously

ILLINOIS INSTITUTE

TECHNOLOGY



Example: Constraints Languages

SSN	zip	city	name	boss	salary
333-333-3333	60616	New York	Peter	Gert	50,000
333-333-9999	60615	Chicago	Gert	NULL	40,000
333-333-5599	60615	Schaumburg	Gertrud	Hans	10,000
333-333-6666	60616	Chicago	Hans	NULL	1,000,000
333-355-4343	60616	Chicago	Malcom	Hans	20,000

 \mathbf{C}_1 : The zip code uniquely determines the city

 $\mathbf{C_2}$: Nobody should earn more than their direct superior

 ${\bf C}_{\bf 3} {\bf :}$ Salaries are non-negative







Example: Constraints Languages

SSN	zip	city	name	boss	salary
333-333-3333	60616	New York	Peter	Gert	50,000
333-333-9999	60615	Chicago	Gert	NULL	40,000
333-333-5599	60615	Schaumburg	Gertrud	Hans	10,000
333-333-6666	60616	Chicago	Hans	NULL	1,000,000
333-355-4343	60616	Chicago	Malcom	Hans	20,000

C1: The zip code uniquely determines the city
 - expressible as functional dependency

- C2: Nobody should earn more than their direct superior - e.g., denial constraint
- C₃: Salaries are non-negative - e.g., denial constraint



Example: Constraints Languages

SSN	zip	city	name	boss	salary
333-333-3333	60616	New York	Peter	Gert	50,000
333-333-9999	60615	Chicago	Gert	NULL	40,000
333-333-5599	60615	Schaumburg	Gertrud	Hans	10,000
333-333-6666	60616	Chicago	Hans	NULL	1,000,000
333-355-4343	60616	Chicago	Malcom	Hans	20,000

C₁: The zip code uniquely determines the city FD₁: zip -> city $\forall \neg (E(x, y, z, u, v, w) \land E(x', y', z', u', v', w') \land x = x' \land y \neq y')$ C₂: Nobody should earn more than their direct superior $\forall \neg (E(x, y, z, u, v, w) \land E(x', y', z', u', v', w') \land v = u' \land w > w')$ C₃: Salaries are non-negative $\forall \neg (E(x, y, z, u, v, w) \land w < 0)$

2.1 Constraint based Cleaning Overview



• Define constraints

- Given database D
 - 1) Detect violations of constraints
 - We already saw example of how this can be done using queries. Here a bit more formal
 - -2) Fix violations
 - In most cases there are many different ways to fix the violation by modifying the database (called **solution**)
 - What operations do we allow: insert, delete, update
 - How do we choose between alternative solutions

2.1 Constraint Repair Problem



Definition: Constraint Repair Problem

Given set of constraints Σ and an database instance I which violates the constraints find a clean instance I' so that I' fulfills Σ

- This would allow us to take any I'
 - E.g., empty for FD constraints
- We do not want to loose the information in I (unless we have to)
- Let us come back to that later



2.1 Constraint based Cleaning Overview



• Study 1) + 2) for FDs

- Given database D
 - 1) Detect violations of constraints
 - We already saw example of how this can be done using queries. Here a bit more formal
 - -2) Fix violations
 - In most cases there are many different ways to fix the violation by modifying the database (called **solution**)
 - What operations do we allow: insert, delete, update
 - How do we choose between alternative solutions

2.1 Example Constraints



Example: Constraints

SSN	zip	city	name
333-333-3333	60616	New York	Peter
333-333-9999	60615	Chicago	Gert
333-333-5599	60615	Schaumburg	Gertrud
333-333-6666	60616	Chicago	Hans
333-355-4343	60616	Chicago	Malcom

FD₁: zip -> city



16



Example: Constraint Violations

SSN	zip		city	name
333-333-33	33 606	16	New York	Peter
333-333-99	99 606	15	Chicago	Gert
333-333-55	99 606	15	Schaumburg	Gertrud
333-333-66	66 606	16	Chicago	Hans
333-355-43	43 606	16	Chicago	Malcom

FD₁: zip -> city



17



Example: Constraint Violations

SSN	zip	city	name
333-333-3333	60616	New York	Peter
333-333-9999	60615	Chicago	Gert
333-333-5599	60615	Schaumburg	Gertrud
333-333-6666	60616	Chicago	Hans
333-355-4343	60616	Chicago	Malcom

How to repair?

Deletion:

- remove some conflicting tuples
- quite destructive

Update:

- modify values to resolve the conflict
- equate RHS values (city here)
- disequate LHS value (zip)



2.1 Constraint based Cleaning Overview

ILLINOIS INSTITUTE

- How to repair?
- Deletion:
 - remove some conflicting tuples
 - quite destructive
- Update:
 - modify values to resolve the conflict
 - equate RHS values (city here)
 - disequate LHS value (zip)
- Insertion?
 - Not for FDs, but e.g., FKs

2.1 Example Constraints



Example: Constraint Repair

SSN	zip	city	name
333-333-3333	60616	New York	Peter
333-333-9999	60615	Chicago	Gert
333-333-5599	60615	Schaumburg	Gertrud
333-333-6666	60616	Chicago	Hans
333-355-4343	60616	Chicago	Malcom

Deletion:

Delete Chicago or Schaumburg?

Delete New York or the two Chicago tuples? - one tuple deleted vs. two tuples deleted



2.1 Example Constraints



Example: Constraint Repair

SSN	zip	city	name
333-333-3333	60616	New York	Peter
333-333-9999	60615	Chicago	Gert
333-333-5599	60615	Schaumburg	Gertrud
333-333-6666	60616	Chicago	Hans
333-355-4343	60616	Chicago	Malcom

Update equate RHS:

Update Chicago->Schaumburg or Schaumburg->Chicago

Update disequate LHS:

Which tuple to update? What value do we use here? How to avoid creating other conflicts?

2.1 Constraint based Cleaning Overview



- Principle of minimality
 - Choose repair that minimally modifies database
 - Motivation: consider the solution that deletes every tuple
- Most update approaches **equate RHS** because there is usually no good way to choose LHS values unless we have **master data**

- E.g., update zip to 56423 or 52456 or 22322 ...





- Given FD A -> B on R
 - Recall logical representation
 - Forall X, X': R(X) and R(X') and $A=A' \rightarrow B=B'$
 - Only violated if we find two tuples where A=A', but B != B'
 - In datalog
 - Q(): R(X), R(X'), A=A', B!=B'
 - In SQL

```
SELECT EXISTS (SELECT *
```

```
FROM R x, R y
WHERE A=A' AND B<>B')
```



2.1 Example Constraints



Example: SQL Violation Detection

```
Relation: Person(<u>name</u>, city, zip)
```

```
FD1: zip -> city
```

```
Violation Detection Query
```

```
SELECT EXISTS (SELECT *
FROM Person x, Person y
WHERE x.zip = y.zip
AND x.city <> y.city)
```

To know which tuples caused the conflict:

```
SELECT *
FROM Person x, Person y
WHERE x.zip = y.zip
AND x.city <> y.city)
```





2.1 Fixing Violations



- Principle of minimality
 - Choose solution that minimally modifies the database
 - Updates:
 - Need a cost model
 - Deletes:

25

• Minimal number of deletes

2.1 Constraint Repair Problem



Definition: Constraint Repair Problem (restated)

Given set of constraints Σ and an database instance I which violates the constraints find a clean instance I' (does not violate the constraints) with cost(I,I') being minimal

• Cost metrics that have been used

- Deletion + Insertion

$$\Delta(I,I') = (I-I') \cup (I'-I)$$

- S-repair: minimize measure above under set inclusion
- C-repair: minimize cardinality
- Update
 - Assume distance metric d for attribute values



- Deletion + Insertion $\Delta(I, I') = (I - I') \cup (I' - I)$
 - S-repair: minimize measure above under set inclusion
 - C-repair: minimize cardinality
- Update
 - Assume single relation R with uniquely identified tuples
 - Assume distance metric **d** for attribute values
 - Schema(R) = attributes in schema of relation R
 - t' is updated version of tuple t

 $t \in R$

• Minimize:

$$\sum_{A \in Schema(R)} d(t.A, t'.A)$$

2.1 Cost Metrics



• Update

- Assume single relation R with uniquely identified tuples
- Assume distance metric **d** for attribute values
- Schema(R) = attributes in schema of relation R
- t' is updated version of tuple t
- Minimize: $\sum_{t \in R} \sum_{A \in Schema(R)} d(t.A, t'.A)$
- We focus on this one
- This is NP-hard
 - Heuristic algorithm



- FD Repair Algorithm: 1. Attempt
 - For each FD X -> Y in Σ run query to find pairs of tuples that violate the constraint
 - For each pair of tuples t and t' that violate the constraint
 - update **t.Y** to **t'.Y**
 - choice does not matter because cost is symmetric, right?

2.1 Constraint Repair



Example: Constraint Repair

	SSN	zip	city	name
t₁	333-333-3333	60616	New York	Peter
t_2	333-333-9999	60615	Chicago	Gert
t_3	333-333-5599	60615	Schaumburg	Gertrud
t_4	333-333-6666	60616	Chicago	Hans
t_5	333-355-4343	60616	Chicago	Malcom

 t_1 and t_4 : set t_1 .city = Chicago t_1 and t_5 : set t_1 .city = Chicago t_2 and t_3 : set t_2 .city = Schaumburg

CS520 - 1) Introduction

- FD Repair Algorithm: 1. Attempt
 - For each FD X -> Y in Σ run query to find pairs of tuples that violate the constraint
 - For each pair of tuples t and t' that violate the constraint: t.X = t'.X and t.Y != t'.Y
 - update **t.Y** to **t'.Y**
 - choice does not matter because cost is symmetric, right?
 - Our updates may cause new violations!



ILLINOIS INSTITUTE

2.1 Constraint Repair



Example: Constraint Repair

	SSN	zip	city	name
t₁	333-333-3333	60616	New York	Peter
t_2	333-333-9999	60615	Chicago	Gert
t_3	333-333-5599	60615	Schaumburg	Gertrud
t_4	333-333-6666	60616	Chicago	Hans
t ₅	333-355-4343	60616	Chicago	Malcom

 t_4 and t_1 : set t_4 .city = New York t_1 and t_5 : set t_1 .city = Chicago t_2 and t_3 : set t_2 .city = Schaumburg

Now t_1 and t_4 and t_4 and t_5 in violation!



- FD Repair Algorithm: 2. Attempt
 -I' = I
 - 1) For each FD X -> Y in Σ run query to find pairs of tuples that violate the constraint
 - 2) For each pair of tuples t and t' that violate the constraint: t.X = t'.X and t.Y != t'.Y
 - update **t.Y** to **t'.Y**
 - choice does not matter because cost is symmetric, right?

-3) If we changed I' goto 1)



ILLINOIS INSTITUTE

- FD Repair Algorithm: 2. Attempt
 -I' = I
 - 1) For each FD X -> Y in Σ run query to find pairs of tuples that violate the constraint

ILLINOIS INSTITUTE

- 2) For each pair of tuples t and t' that violate the constraint: t.X = t'.X and t.Y != t'.Y
 - update **t.Y** to **t'.Y**
 - choice does not matter because cost is symmetric, right?
- -3) If we changed I' goto 1)
 - May never terminate

2.1 Constraint Repair



Example: Constraint Repair

	SSN	zip	city	name
t ₁	333-333-3333	60616	New York	Peter
t_2	333-333-9999	60615	Chicago	Gert
t_3^2	333-333-5599	60615	Schaumburg	Gertrud
t ₄	333-333-6666	60616	Chicago	Hans
t ₅	333-355-4343	60616	Chicago	Malcom

```
t_4 and t_1: set t_4.city = New York t_1 and t_5: set t_1.city = Chicago
```

```
Now t_1 and t_4 and t_5 in violation!
```

```
t_4 and t_1: set t_1.city = New York T_5 and t_4: set t_4.city = Chicago
```

repeat

- FD Repair Algorithm: 2. Attempt
 - Even if we succeed the repair may not be minimal. There may be many tuples with the same X values
 - They all have to have the same Y value
 - Choice which to update matters!

ILLINOIS INSTITUTE

2.1 Constraint Repair



Example: Constraint Repair

	SSN	zip	city	name
t ₁	333-333-3333	60616	New York	Peter
t_2	333-333-9999	60615	Chicago	Gert
t_3	333-333-5599	60615	Schaumburg	Gertrud
t_4	333-333-6666	60616	Chicago	Hans
t ₅	333-355-4343	60616	Chicago	Malcom

```
Cheaper: t<sub>1</sub>.city = Chicago
Not so cheap: set t<sub>4</sub>.city and t<sub>5</sub>.city = New York
```



- FD Repair Algorithm: 3. Attempt
 - Equivalence Classes
 - Keep track of sets of cells (tuple,attribute) that have to have the same values in the end (e.g., all Y attribute values for tuples with same X attribute value)
 - These classes are updated when we make a choice
 - Choose Y value for equivalence class using minimality, e.g., most common value
 - Observation
 - Equivalence Classes may merge, but never split if we only update RHS of all tuples with same X at once
 - -> we can find an algorithm that terminates

ILLINOIS INSTITUTE

- FD Repair Algorithm: 3. Attempt – Initialize:
 - Each cell in its own equivalence class
 - Put all cells in collection **unresolved**
 - While **unresolved** is not empty
 - Remove tuple t from unresolved
 - Pick FD X->Y (e.g., random)
 - Compute set of tuples S that have same value in X

ILLINOIS INSTITUTE

TECHNOLOGY

- Merge all equivalence classes for all tuples in S and attributes in Y
- Pick values for Y (update all tuples in S to Y)

- FD Repair Algorithm: 3. Attempt
- Algorithm using this idea:
 - More heuristics to improve quality and performance
 - Cost-based pick of next EQ's to merge
 - Also for FKs (Inclusion Constraints)

A Cost-Based Model and Effective Heuristic for Repairing Constraints by Value Modification

ILLINOIS INSTITUTE

2.1 Consistent Query Answering

- As an alternative to fixing the database which requires making a choice we could also leave it dirty and try to resolve conflicts at query time
 - Have to reason over answers to the query without knowing which of the possible repairs will be chosen
 - Intuition: return tuples that would be in the query result for every possible repair



ILLINOIS INSTITUTE

2.1 Constraint Repair



Example: Constraint Repair

	SSN	zip	city	name
t ₁	333-333-3333	60616	New York	Peter
t_2	333-333-9999	60615	Chicago	Gert
t_3	333-333-5599	60615	Schaumburg	Gertrud
t_4	333-333-6666	60616	Chicago	Hans
t ₅	333-355-4343	60616	Chicago	Malcom

```
Cheaper: t<sub>1</sub>.city = Chicago
Not so cheap: set t<sub>4</sub>.city and t<sub>5</sub>.city = New York
```



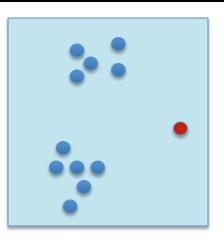
2. Overview



- Topics covered in this part
 - Causes of Dirty Data
 - Constraint-based Cleaning
 - Outlier-based and Statistical Methods
 - Entity Resolution
 - Data Fusion

2.2 Statistical and Outlier

- Assumption
 - Errors can be identified as outliers
- How do we find outliers?
 - Similarity-based:
 - Object is dissimilar to all (many) other objects
 - E.g., clustering, objects not in cluster are outliers
 - Some type of statistical test:
 - Given a distribution (e.g., fitted to the data)
 - How probable is it that the point has this value?
 - If low probability -> outlier







2. Overview



- Topics covered in this part
 - Causes of Dirty Data
 - Constraint-based Cleaning
 - Outlier-based and Statistical Methods
 - Entity Resolution
 - Data Fusion



- Entity Resolution (ER)
- Alternative names
 - Duplicate detection
 - Record linkage
 - Reference reconciliation
 - Entity matching



Definition: Entity Resolution Problem

Given sets of tuples **A** compute equivalence relation **E(t,t')** which denotes that tuple **t** and **t'** represent the same entity.

• Intuitively, E should be based on how similar t and t' are

- Similarity measure?

- E should be an equivalence relation
 - If t is the same as t' and t' is the same as t" then t should be the same as t"





Example: Two tuples (objects) that represent the same entity

333-333-3333 60616 Chicago Peter			<u></u>
		01010	55-555-5555
SSN zip city name	city name	zip	SSN
33333333 IL 60616 Petre	Petre	IL 60616	3333333333



48





- Similarity based on similarity of attribute values
 - Which distance measure is appropriate?
 - How do we combine attribute-level distances?
 - Do we consider additional information?
 - E.g., foreign key connections
 - How similar should duplicates be?
 - E.g., fixed similarity threshold
 - How to guarantee transitivity of E
 - E.g., do this afterwards





Example: Per attribute similarity







- Edit-distance
 - measures similarity of two strings
 - d(s,s') = minimal number of insert, replace,
 delete operations (single character) that
 transform s into s'
 - Is symmetric (actually a metric)
 - Why?





Definition: Edit Distance

Given two strings s, s' we define the edit distance d(s,s') as the minimum number of single character insert, replacements, deletions that transforms s into s'

```
Example:
NEED -> STREET
Trivial solution: delete all chars in NEED, then
insert all chars in STREET
- gives upper bound on distance len(NEED) +
    len(STREET) = 10
```



Example:	
NEED -> STREET	
Minimal solution:	
- insert S	
- insert T	
- replace N with R	
- replace D with T	
d(NEED, STREET) = 4	



53



- Principal of optimality
 - Best solution of a subproblem is part of the best solution for the whole problem
- Dynamic programming algorithm
 - D(i,j) is the edit distance between prefix of len i of s and prefix of len j of s'
 - D(len(s),len(s')) is the solution
 - Represented as matrix
 - Populate based on rules shown on the next slide





- Recursive definition
 - -D(i,0) = i
 - Cheapest way of transforming prefix s[i] into empty string is by deleting all i characters in s[i]
 - -D(0,j) = j

}

- Same holds for s'[j]
- D(i,j) = min {
 - D(i-1,j) + 1
 - D(i,j-1) + 1
 - D(i-1,j-1) + d(i,j) with d(i,j) = 1 if s[i] != s[j] and 0 else





ET								
		S	Т	R	E	E	Т	
	0	1	2	3	4	5	6	
N	1							
E	2							
E	3							
D	4							
	N E E	0 N 1 E 2 E 3	Image: Second system 10 11 11 12 12 13 14 15 16 17 18 19 19 11 12 13 14 15 16 17 18 19 19 19 19 10 11 12 13 14 15 16 17 18 19 19 19 10 10 10 10 10 10 10 10 10 10 10 10 10 10 <td>Image: S T 0 1 2 1 1 2 1 1 2 1 1 2 1 1 2 1 1 1 1 1 1 1 1 1 1 1 1 1 1 1 1 1 1</td> <td>S T R 0 1 2 3 N 1 2 3 E 2 3 1 E 3 1 1 1</td> <td>S T R E 0 1 2 3 4 N 1 2 3 4 N 1 2 3 4 E 2 3 4 3 E 3 4 3 4</td> <td>S T R E E 0 1 2 3 4 5 N 1 2 3 4 5 N 1 2 3 4 5 N 1 1 2 3 4 5 N 1 1 2 3 4 5 E 2 1</td> <td>N S T R E E T 0 1 2 3 4 5 6 N 1 2 3 4 5 6 N 1 1 2 3 4 5 6 N 1 1 2 3 4 5 6 N 1 1 2 3 4 5 6 N 1 1 2 3 4 5 6 N 1 1 1 1 1 1 1 1 E 2 1</td>	Image: S T 0 1 2 1 1 2 1 1 2 1 1 2 1 1 2 1 1 1 1 1 1 1 1 1 1 1 1 1 1 1 1 1 1	S T R 0 1 2 3 N 1 2 3 E 2 3 1 E 3 1 1 1	S T R E 0 1 2 3 4 N 1 2 3 4 N 1 2 3 4 E 2 3 4 3 E 3 4 3 4	S T R E E 0 1 2 3 4 5 N 1 2 3 4 5 N 1 2 3 4 5 N 1 1 2 3 4 5 N 1 1 2 3 4 5 E 2 1	N S T R E E T 0 1 2 3 4 5 6 N 1 2 3 4 5 6 N 1 1 2 3 4 5 6 N 1 1 2 3 4 5 6 N 1 1 2 3 4 5 6 N 1 1 2 3 4 5 6 N 1 1 1 1 1 1 1 1 E 2 1





NEED -> STREI	ET									
				i	ŕ					
			S	Т	R	E	E	Т		
		0	1	2	3	4	5	6		
	N	1	1							
	Е	2								
	Е	3								
	D	4								
	I									





Example:								
NEED -> STRE	ET							
			S	Т	R	E	E	Т
		0	1	2	3	4	5	6
	N	1	1	2				
	E	2	2					
	Е	3						
	D	4						





Example:

		S	Т	R	E	E	Т
	0	1	2	3	4	5	6
N	1	1	2	3			
E	2	2	2				
E	3	3					
D	4						





Example:

		S	Т	R	E	E	Т
	0	1	2	3	4	5	6
N	1	1	2	3	4		
E	2	2	2	3			
E	3	3	3				
D	4	4					





Example:

		S	Т	R	E	E	т
	0	1	2	3	4	5	6
N	1	1	2	3	4	5	
E	2	2	2	3	3		
E	3	3	3	3			
D	4	4	4				





Example:

		S	Т	R	E	E	т
	0	1	2	3	4	5	6
N	1	1	2	3	4	5	6
E	2	2	2	3	3	4	
Е	3	3	3	3	3		
D	4	4	4	4			





Example:

		S	т	R	E	E	Т
	0	1	2	3	4	5	6
N	1	1	2	3	4	5	6
E	2	2	2	3	3	4	5
E	3	3	3	3	3	3	4
D	4	4	4	4	4	4	4





- Other sequence-based measures for string similarity
 - Needleman-Wunsch
 - Missing character sequences can be penalized differently from character changes
 - Affine Gap Measure
 - Limit influence of longer gaps
 - E.g., Peter Friedrich Mueller vs. Peter Mueller
 - Smith-Waterman Measure
 - More resistant to reordering of elements in the string
 - E.g., Prof. Franz Mueller vs. F. Mueller, Prof.





- Other sequence-based measures for string similarity
 - Jaro-Winkler
 - Consider shared prefixes
 - Consider distance of same characters in strings
 - E.g., johann vs. ojhann vs. ohannj
 - See textbook for details!





- Token-set based measures
 - Split string into tokens
 - E.g., single characters
 - E.g., words if string represents a longer text
 - Potentially normalize tokens
 - E.g., word tokens replace word with its stem
 - Generating, generated, generates are all replaced with generate
 - Represent string as set (multi-set) of tokens





Example: Tokenization

Input string: S = "the tokenization of strings is commonly used in information retrieval"





- Jaccard-Measure
 - $-B_s = Tok(s) = token set of string s$
 - Jaccard measures relative overlap of tokens in two strings
 - Number of common tokens divided by total number of tokens

$$d_{jacc}(s,s') = \frac{\|B_s \cap B_{s'}\|}{\|B_s \cup B_{s'}\|}$$





Example: Tokenization

```
Input string:
S = "nanotubes are used in these experiments to..."
S' = "we consider nanotubes in our experiments..."
S'' = "we prove that P=NP, thus solving ..."
Tok(S) = {are,experiments,in,nanotubes,these,to,used}
Tok(S') = {consider,experiments,in,nanotubes,our,we}
Tok(S') = {P=NP,prove,solving,that,thus,we}
```

```
d<sub>jacc</sub> (S, S') =
d<sub>jacc</sub> (S, S'') =
d<sub>jacc</sub> (S', S'') =
```





Example: Tokenization

Input string: S = "nanotubes are used in these experiments to..." S' = "we consider nanotubes in our experiments..." S' = "we prove that P=NP, thus solving ..." Tok(S) = {are,experiments,in,nanotubes,these,to,used}

Tok(S') = {consider, experiments, in, nanotubes, our, we}
Tok(S'') = {P=NP, prove, solving, that, thus, we}

 $d_{jacc}(S,S') = 3 / 10 = 0.3$ $d_{jacc}(S,S'') = 0 / 13 = 0$ $d_{jacc}(S',S'') = 1 / 11 = 0.0909$





- Other set-based measures
 - **TF/IDF**: term frequency, inverse document frequency
 - Take into account that certain tokens are more common than others
 - If two strings (called documents for TF/IDF) overlap on uncommon terms they are more likely to be similar than if they overlap on common terms

- E.g., the vs. carbon nanotube structure





- **TF/IDF**: term frequency, inverse document frequency
 - Represent documents as feature vectors
 - One dimension for each term
 - Value computed as frequency times IDF
 - Inverse of frequency of term in the set of all documents
 - Compute cosine similarity between two feature vectors
 - Measure how similar they are in term distribution (weighted by how uncommon terms are)
 - Size of the documents does not matter
 - See textbook for details





• Entity resolution

- Concatenate attribute values of tuples and use string similarity measure
 - Loose information encoded by tuple structure
 - E.g., [Gender:male,Salary:9000]

-> "Gender:male,Salary:9000"

or -> "male,9000"

- Combine distance measures for single attributes

• Weighted sum or more complex combinations

- E.g., $d(t, t') = w_1 \times d_A(t.A, t'.A) + w_2 \times d_B(t.B, t'.B)$

- Use quadratic distance measure
 - E.g., earth-movers distance





- Entity resolution
 - Rule-based approach
 - Set of if this than that rules
 - Learning-based approaches
 - Clustering-based approaches
 - Probabilistic approaches to matching
 - Collective matching





- Weighted linear combination
 - Say tuples have **n** attributes
 - $-\mathbf{w}_i$: predetermined weight of an attribute
 - $-d_i(t,t')$: similarity measure for the ith attribute

$$d(t,t') = \sum_{i=0}^{n} w_i \times d_i(t,t')$$

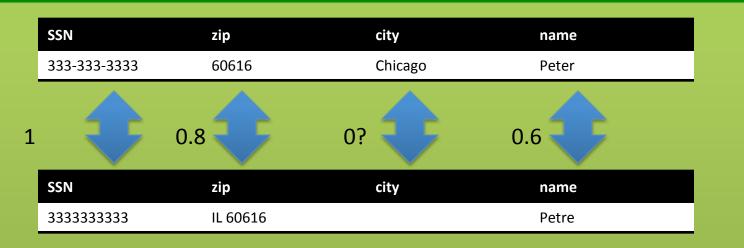
• Tuples match if $d(t,t') > \beta$ for a threshold β



76



Example: Weighted sum of attribute similarities



Assumption: SSNs and names are most important, city and zip are not very predictive

$$w_{SSN} = 0.4, w_{zip} = 0.05, w_{city} = 0.15, w_{name} = 0.4$$
$$d(t, t') = 0.4 \times 1 + 0.05 \times 0.8 + 0.15 \times 0 + 0.4 \times 0.6$$
$$= 0.4 + 0.04 + 0 + 0.24$$
$$= 0.68$$



- Weighted linear combination
 - How to determine weights?
 - E.g., have labeled training data and use ML to learn weights
 - Use non-linear function?



- Entity resolution
 - Rule-based approach
 - Learning-based approaches
 - Clustering-based approaches
 - Probabilistic approaches to matching
 - Collective matching



- Rule-based approach
 - Collection (list) of rules
 - if $d_{name}(t,t') < 0.6$ then unmatched
 - if $d_{zip}(t,t') = 1$ and t.country = USA then matched
 - if t.country != t'.country then unmatched
- Advantages
 - Easy to start, can be incrementally improved
- Disadvantages
 - Lot of manual work, large rule-bases hard to understand



- Entity resolution
 - Rule-based approach
 - Learning-based approaches
 - Clustering-based approaches
 - Probabilistic approaches to matching
 - Collective matching



- Learning-based approach
 - Build all pairs (t,t') for training dataset
 - Represent each pair as feature vector from, e.g., similarities
 - Train classifier to return {match,no match}
- Advantages
 - automated
- Disadvantages
 - Requires training data

2.3 Entity Resolution



- Entity resolution
 - Rule-based approach
 - Learning-based approaches
 - Clustering-based approaches
 - Probabilistic approaches to matching
 - Collective matching



- Clustering-based approach
 - Apply clustering method to group inputs
 - Typically hierarchical clustering method
 - Clusters now represent entities
 - Decide how to merge based on similarity between clusters
- Advantages
 - Automated, no training data required
- Disadvantages
 - Choice of cluster similarity critical



2.3 Entity Resolution



- Entity resolution
 - Rule-based approach
 - Learning-based approaches
 - Clustering-based approaches
 - Probabilistic approaches to matching
 - Collective matching
 - See text book



2. Overview



- Topics covered in this part
 - Causes of Dirty Data
 - Constraint-based Cleaning
 - Outlier-based and Statistical Methods
 - Entity Resolution
 - Data Fusion



- Data Fusion = how to combine (possibly conflicting) information from multiple objects representing the same entity
 - Choose among conflicting values
 - If one value is missing (NULL) choose the other one
 - Numerical data: e.g., median, average
 - Consider sources: have more trust in certain data sources
 - Consider value frequency: take most frequent value
 - Timeliness: latest value

Outline



- 0) Course Info
- 1) Introduction
- 2) Data Preparation and Cleaning
- 3) Schema matching and mapping
- 4) Virtual Data Integration
- 5) Data Exchange
- 6) Data Warehousing
- 7) Big Data Analytics
- 8) Data Provenance

Outline



- 0) Course Info
- 1) Introduction
- 2) Data Preparation and Cleaning
- 3) Schema matching and mapping
- 4) Virtual Data Integration
- 5) Data Exchange
- 6) Data Warehousing
- 7) Big Data Analytics
- 8) Data Provenance



3. Why matching and mapping?



- Problem: Schema Heterogeneity
 - Sources with different schemas store overlapping information
 - Want to be able to translate data from one schema into a different schema
 - Datawarehousing
 - Data exchange
 - Want to be able to translate queries against one schema into queries against another schema
 - Virtual dataintegration





- Problem: Schema Heterogeneity
 - We need to know how elements of different schemas are related!
 - Schema matching
 - Simple relationships such as attribute name of relation person in the one schema corresponds to attribute lastname of relation employee in the other schema
 - Schema mapping
 - Also model correlations and missing information such as links caused by foreign key constraints



3. Why matching and mapping?



- Why both mapping and matching
 - Split complex problem into simpler subproblems
 - Determine matches and then correlate with constraint information into mappings
 - Some tasks only require matches
 - E.g., matches can be used to determine attributes storing the same information in data fusion
 - Mappings are naturally an generalization of matchings







- Topics covered in this part
 - Schema Matching
 - Schema Mappings and Mapping Languages





- Problem: Schema Matching
 - Given two (or more schemas)
 - For now called **source** and **target**
 - Determine how elements are related
 - Attributes are representing the same information

– name = lastname

• Attribute can be translated into an attribute

– MonthlySalary * 12 = Yearly Salary

- 1-1 matches vs. M-N matches
 - name to lastname
 - name to concat(firstname, lastname)





- Why is this hard?
 - Insufficient information: schema does not capture full semantics of a domain
 - Schemas can be misleading:
 - E,g., attributes are not necessarily descriptive
 - E.g., finding the right way to translate attributes not obvious





- What information to consider?
 - Attribute names
 - or more generally element names
 - Structure
 - e.g., belonging to the same relation
 - Data
 - Not always available
- Need to consider multiple types to get reasonable matching quality
 - Single types of information not predictable enough

3.1 Schema Mapping



Example: Types of Matching

9



3.1 Schema Mapping

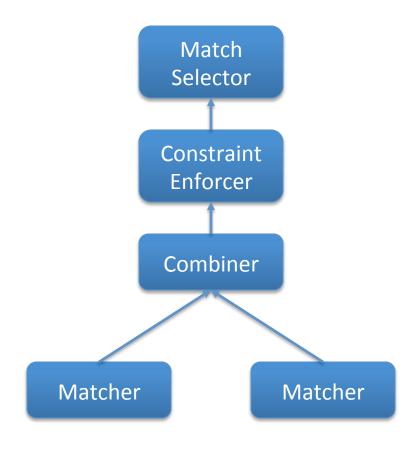


Offi ased	ce-contact to on data we co	ames we could both Office-pho ould match both Office-pho	Address Office-P	Name				
Id Home-phone City Office-contact								
	Name	Address	Id	City	Office-contact			
	Peter	1	1	Chicago	(312) 123 4343			
	Alice	3	2	Chicago	(312) 555 7777			
	Bob	3	3	New York	(465) 123 1234			
	Name	Address	Office-phone	Office-address	Home-phone			
	Peter	Chicago	(312) 123 4343	Chicago, IL 60655	(333) 323 3344			
	Alice	Chicago	(312) 555 7777	Chicago, IL 60633	(123) 323 3344			





• Typical Matching System Architecture



Determine actual matches

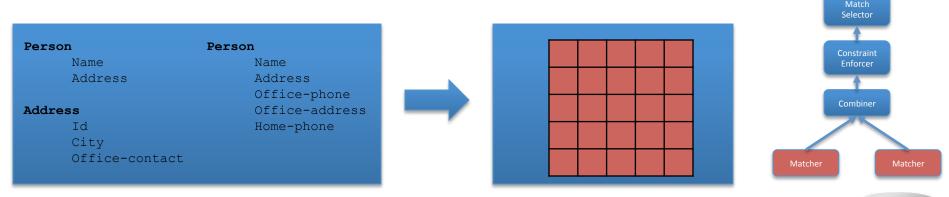
Use constraints to modify similarity matrix

Combine individual similarity matrices

Each matcher uses one type of information to compute similarity matrix



- Matcher
 - Input: Schemas
 - Maybe also data, documentation
 - Output: Similarity matrix
 - Storing value [0,1] for each pair of elements from the source and the target schema







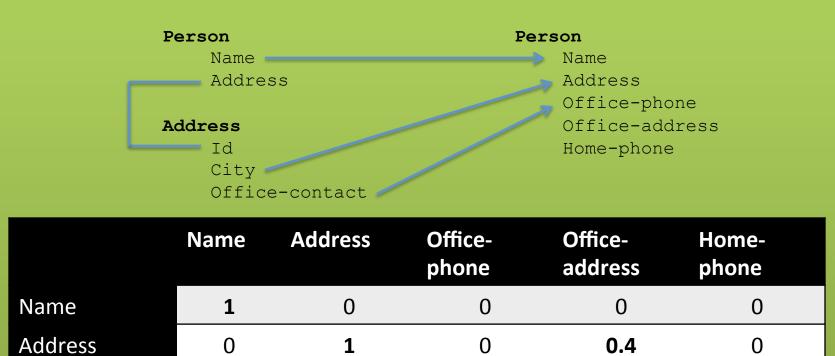
- Name-Based Matchers
 - String similarities measures
 - E.g., Jaccard and other measure we have discussed
 - Preprocessing
 - Tokenization?
 - Normalization
 - Expand abbreviations and replace synonyms
 - Remove stop words
 - In, and, the



3.1 Schema Mapping



Example: Types of Matching



Address	0	1	0	0.4	0
Id	0	0	0	0	0
City	0	0	0	0	0
Office-contact	0	0	0.5	0.5	0



- Data-Based Matchers
 - Determine how similar the values of two attributes are
 - Some techniques
 - Recognizers
 - Dictionaries, regular expressions, rules
 - Overlap matcher
 - Compute overlap of values in the two attributes
 - Classifiers





• Recognizers

16

- Dictionaries
 - Countries, states, person names
- Regular expression matchers
 - Phone numbers: (\+\d{2})? \(\d{3}\) \d{3} \d{4}



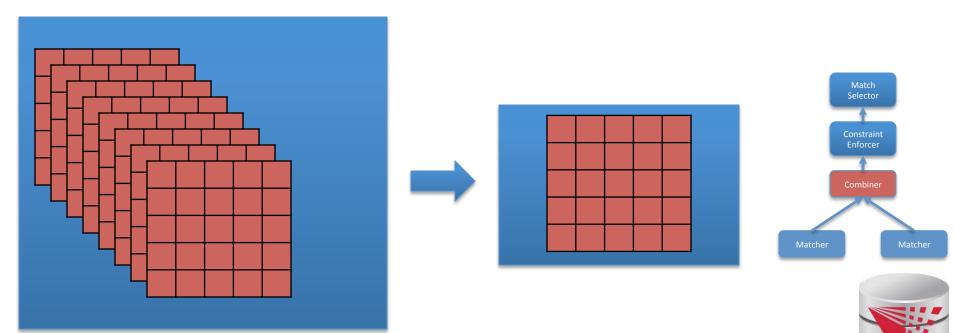


- Overlap of attribute domains
 - Each attribute value is a token
 - Use set-based similarity measure such as Jaccard
- Classifier
 - Train classifier to identify values of one attribute A from the source
 - Training set are values from A as positive examples and values of other attributes as negative examples
 - Apply classifier to all values of attributes from target schema
 - Aggregate into similarity score





- Combiner
 - Input: Similarity matrices
 - Output of the individual matchers
 - Output: Single Similarity matrix





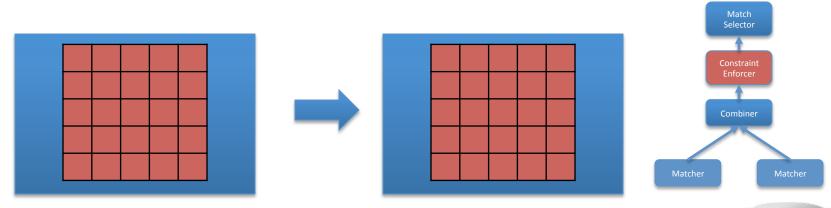
• Combiner

- Merge similarity matrices produced by the matchers into single matrix
- Typical strategies
 - Average, Minimum, Max
 - Weighted combinations
 - Some script





- Constraint Enforcer
 - Input: Similarity matrix
 - Output of Combiner
 - Output: Similarity matrix







- Constraint Enforcer
 - Determine most probably match by assigning each attribute from source to one target attribute
 - Multiple similarity scores to get likelihood of match combination to be true
 - Encode domain knowledge into constraints
 - Hard constraints: Only consider match combinations that fulfill constraints
 - **Soft constraints**: violating constraints results in penalty of scores
 - Assign cost for each constraint
 - Return combination that has the maximal score





Example: Constraints

Constraint 1: An attribute matched to **source.cust-phone** has to get a score of 1 from the phone regexpr matcher

Constraint 2: Any attribute matched to **source.fax** has to have fax in its name

Constraint 3: If an attribute is matched to **source.firstname** with score > 0.9 then there has to be another attribute from the same target table that is matched to **source.lastname** with score > 0.9





- How to search match combinations
 - Full search
 - Exponentially many combinations potentially
 - Informed search approaches
 - A* search
 - Local propagation
 - Only local optimizations





• A* search

- Given a search problem
 - Set of states: start state, goal states
 - Transitions about states
 - Costs associated with transitions
 - Find cheapest path from start to goal states
- Need admissible heuristics **h**
 - For a path **p**, **h** computes lower bound for any path from start to goal with prefix **p**
- Backtracking best-first search
 - Choose next state with lowest estimated cost
 - Expand it in all possible ways CS520 - 3) Matching and Mapping





- A* search
 - Estimated cost of a state f(n) = g(n) + h(n)
 - **g(n)** = cost of path from start state to **n**
 - **h(n)** = lower bound for path from **n** to goal state
 - No path reaching the goal state from n can have a total cost lower than f(n)





• Algorithm

- Data structures
 - Keep a priority queue **q** of states sorted on f(n)
 - Initialize with start state
 - Keep set v of already visited nodes
 - Initially empty
- While **q** is not empty
 - pop state **s** from head of **q**
 - If **s** is goal state return
 - Foreach s' that is direct neighbor of s
 - If **s'** not in **v**
 - Compute f(s') and insert s' into q



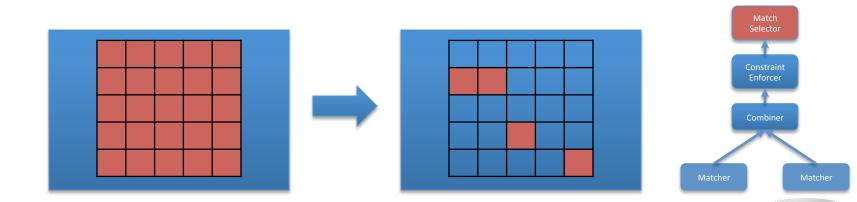


- Application to constraint enforcing
 - Source attributes: A_1 to A_n
 - Target attributes: B_1 to B_m
 - States
 - Vector of length n with values B_i or * indicating that no choice has not been taken
 - [B₁, *, *, B₃]
 - Initial state
 - [*, *, *, *]
 - Goal states
 - All states without *





- Match Selector
 - Input: Similarity matrix
 - Output of the individual matchers
 - Output: Matches





- Match Selection
 - Merge similarity matrices produced by the matchers into single matrix
 - Typical strategies
 - Average, Minimum, Max
 - Weighted combinations
 - Some script





- Many-to-many matchers
 - Combine multiple columns using a set of functions
 - E.g., concat, +, currency exchange, unit exchange
 - Large or even unlimited search space
 - -> need method that explores interesting part of the search space
 - Specific searchers
 - Only concatenation of columns (limit number of combinations, e.g., 2)







- Topics covered in this part
 - Schema Matching
 - Schema Mappings and Mapping Languages





Example: Matching Result Person Person Name Name Address Address Office-phone Office-address Address Id Home-phone City Office-contact Address ld Office-contact City Name Peter 1 1 Chicago (312) 123 4343 Alice 3 2 Chicago (312) 555 7777 New York (465) 123 1234 Bob 3 3

Assume: We have data in the source as shown above

What data should we create in the target? Copy values based on matches?

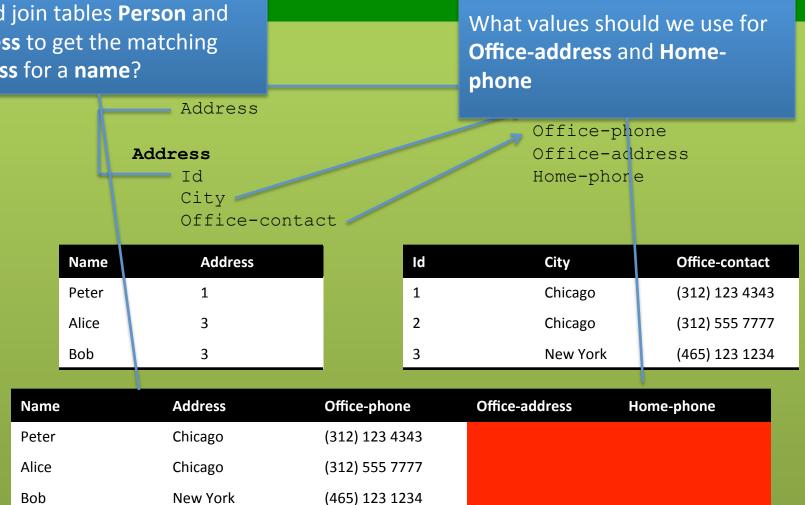


- Matches do not determine completely how to create the target instance data! (Data Exchange)
 - How do we choose values for attributes that do not have a match?
 - How do we combine data from different source tables?
- Matches do not determine completely what the answers to queries over a mediated schema should be! (Virtual Data Integration)





How do we know that we should join tables Person and Address to get the matching address for a name?







Schema mappings

- Generalize matches
- Describe relationship between instances of schemas
- Mapping languages
 - LAV, GAV, GLAV
 - Mapping as Dependencies: tuple-generating dependencies
- Mapping generation
 - Input: Matches, Schema constraints
 - Output: Schema mappings



- Instance-based definition of mappings
 - Global schema G
 - Local schemas S_1 to S_n
 - Mapping M can be expressed as for each set of instances of the local schemas what are allowed instances of the global schema
 - Subset of $(I_G \times I_1 \times \ldots \times I_n)$
 - Useful as a different way to think about mappings, but not a practical way to define mappings







- Certain answers
 - Given mapping M and Q
 - Instances I_1 to I_n for S_1 to S_n
 - Tuple t is a certain answer for Q over I_1 to I_n
 - If for every instance I_G so that $(I_G \times I_1 \times ... \times I_n)$ in M then t in $Q(I_G)$





- Languages for Specifying Mappings
- Describing mappings as inclusion relationships between views:
 - Global as View (GAV)
 - Local as View (LAV)
 - Global and Local as View (GLAV)
- Describing mappings as dependencies
 - Source-to-target tuple-generating dependencies
 (st-tgds)



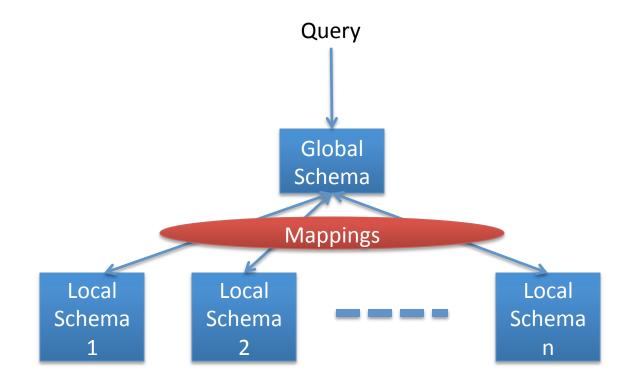


- Describing mappings as inclusion relationships between views:
 - Global as View (GAV)
 - Local as View (LAV)
 - Global and Local as View (GLAV)
- Terminology stems from virtual integration
 - Given a global (or mediated, or virtual) schema
 - A set of data sources (local schemas)
 - Compute answers to queries written against the global schema using the local data sources





- Excursion Virtual Data Integration
 - More in next section of the course





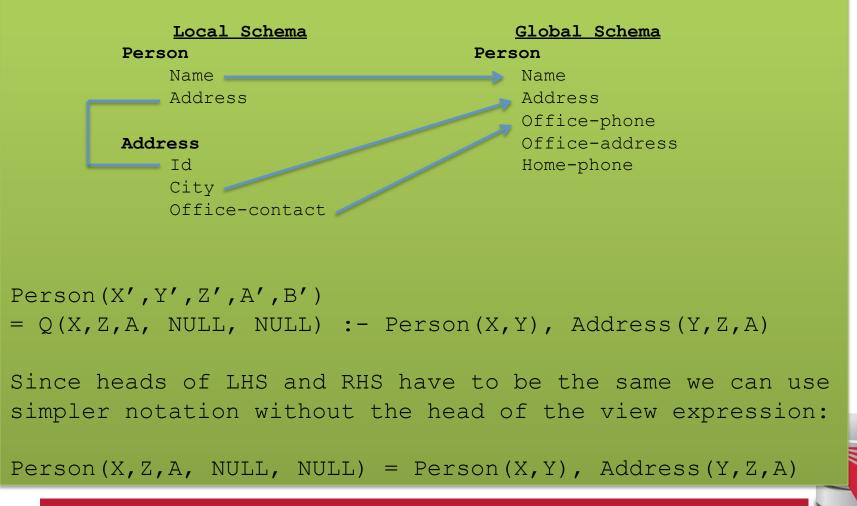


- Global-as-view (GAV)
 - Express the global schema as views over the local schemata
 - What query language do we support?
 - CQ, UCQ, SQL, ...?
 - Closed vs. open world assumption
 - Closed world: $R = Q(S_1, ..., S_n)$
 - Content of global relation R is defined as the result of query Q over the sources
 - Open world: $R \supseteq Q(S_1, \dots, S_n)$
 - Relation R has to contain the result of query Q, but may contain additional tuples



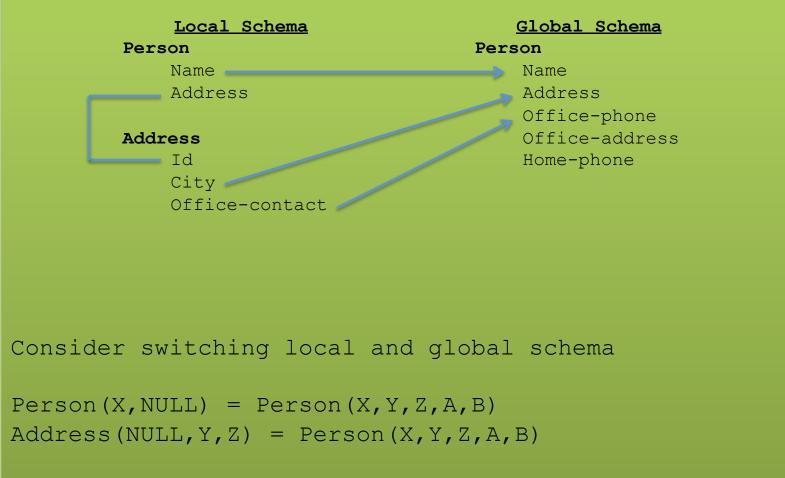
Example: Types of Matching

42





Example: Types of Matching





- Global-as-view (GAV)
- Solutions (mapping M)
 - Unique solutions (1 solution!)
 - Intuitively, execute queries over local instance that produced global instance





- Global-as-view (GAV)
- Answering Queries
 - Simply replace references to global tables with the view definition
- Mapping R(X,Y) = S(X,Y), T(Y,Z)
- Q(X) := R(X,Y)
- Rewrite into
- Q(X) := S(X,Y), T(Y,Z)





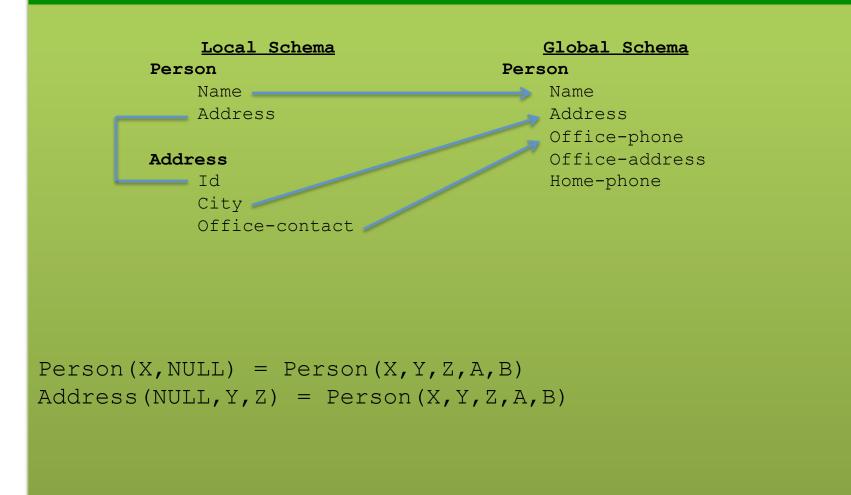
- Global-as-view (GAV) Discussion
 - Hard to add new source
 - -> have to rewrite the view definitions
 - Does not deal gracefully with missing values
 - Easy query processing
 - -> view unfolding



- Local-as-view (LAV)
 - Express the local schema as views over the global schemata
 - What query language do we support?
 - CQ, UCQ, SQL, ...?
 - Closed vs. open world assumption
 - Closed world: $S_{ij} = Q(G)$
 - Content of local relation \boldsymbol{S}_{ij} is defined as the result of query \boldsymbol{Q} over the sources
 - Open world: $S_{ij} \supseteq Q(G)$
 - Local relation S_{ij} has to contain the result of query Q, but may contain additional tuples



Example: Types of Matching





- Local-as-view (LAV)
- Solutions (mapping M)

– May be many solutions





- Local-as-view (GAV)
- Answering Queries
 - Need to find equivalent query using only the views (this is a hard problem, more in next course section)
- Mapping S(X,Z) = R(X,Y), T(Y,Z)
- Q(X) := R(X,Y)
- Rewrite into ???
 - Need to come up with missing values
 - Give up query equivalence?



- Local-as-view (LAV) Discussion
 - Easy to add new sources
 - -> have to write a new view definition
 - May take some time to get used to expressing sources like that
 - Still does not deal gracefully with all cases of missing values
 - Loosing correlation
 - Hard query processing
 - Equivalent rewriting using views only
 - Later: give up equivalence



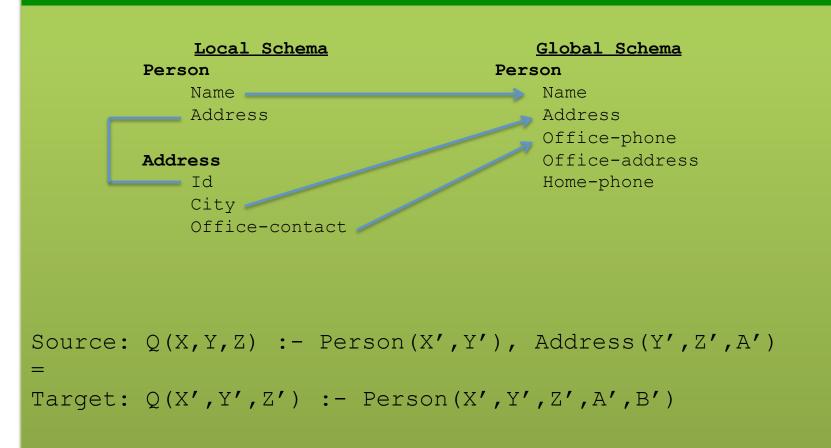


- Global-Local-as-view (GLAV)
 - Express both sides of the constraint as queries
 - What query language do we support?
 - CQ, UCQ, SQL, ...?
 - Closed vs. open world assumption
 - Closed world: Q'(G) = Q(S)
 - Open world: $Q'(G) \supseteq Q(S)$





Example: Types of Matching







- Local-as-view (GLAV) Discussion
 - Kind of best of both worlds (almost)
 - Complexity of query answering is the same as for LAV
 - Can address the lost correlation and missing values problems we observed using GAV and LAV





- Source-to-target tuple-generating dependencies (st-tgds)
 - Local way of expressing GLAV mappings

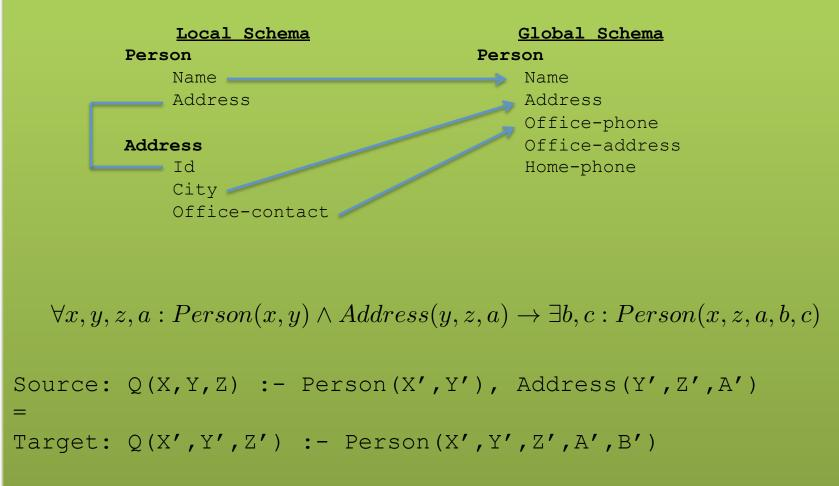
$$\forall \vec{x} : \phi(\vec{x}) \to \exists \vec{y} : \psi(\vec{x}, \vec{y})$$

- Equivalence to a containment constraint: $Q'(G) \supseteq Q(S)$





Example: Types of Matching





- Generating Schema Mappings
 - Input: Schemas (Constraints), matches
 - Output: Schema mappings
- Ideas:
 - Schema matches tell us which source attributes should be copied to which target attributes
 - Foreign key constraints tell us how to join in the source and target to not loose information





• Clio

- Clio is a data exchange system prototype developed by IBM and University of Toronto researchers
- The concepts developed for Clio have been implemented in IBM InfoSphere Data Architect
- Clio does matching, mapping generation, and data exchange
 - For now let us focus on the mapping generation





- Clio Mapping Generation Algorithm
 - Inputs: Source and Target schemas, matches
 - Output: Mapping from source to target schema
 - Note, Clio works for nested schemas such as XML too not just for relational data.
 - Here we will look at the relational model part only





- Clio Algorithm Steps
 - 1) Use foreign keys to determine all reasonable ways of joining data within the source and the target schema
 - Each alternative of joining tables in the source/target is called a logical association
 - 2) For each pair of source-target logical associations: Correlate this information with the matches to determine candidate mappings





- Clio Algorithm: 1) Find logical associations
 - This part relies on the chase procedure that first introduced to test implication of functional dependencies ('77)
 - The idea is that we start use a representation of foreign keys are inclusion dependencies (tgds)
 - There are also chase procedures that consider **edgs** (e.g., PKs)
 - Starting point are all single relational atoms
 - E.g., R(X,Y)





• Chase step

- Works on **tabelau**: set of relational atoms
- A chase step takes one tgd t where the LHS is fulfilled and the RHS is not fulfilled
 - We fulfill the tgd t by adding new atoms to the tableau and mapping variables from t to the actually occuring variables from the current tablau

• Chase

- Applying the chase until no more changes
- Note: if there are cyclic constraints this may not terminate



- Clio Algorithm: 1) Find logical associations
 - Compute chase R(X) for each atom R in source and target
 - Each chase result is a logical association
 - Intuitively, each such logical association is a possible way to join relations in a schema based on the FK constraints





- Clio Algorithm: 2) Generate Candidate Mappings
 - For each pair of logical association A_s in the source and A_T in the target produced in step 1
 - Find the matches that are covered by A_S and A_T
 - Matches that lead from an element of \mathbf{A}_S to an element from \mathbf{A}_T
 - If there is at least one such match then create mapping by equating variables as indicated by the matches and create st-tgd with A_S in LHS and A_T in RHS

Outline



- 0) Course Info
- 1) Introduction
- 2) Data Preparation and Cleaning
- 3) Schema matching and mapping
- 4) Virtual Data Integration
- 5) Data Exchange
- 6) Data Warehousing
- 7) Big Data Analytics
- 8) Data Provenance



Outline



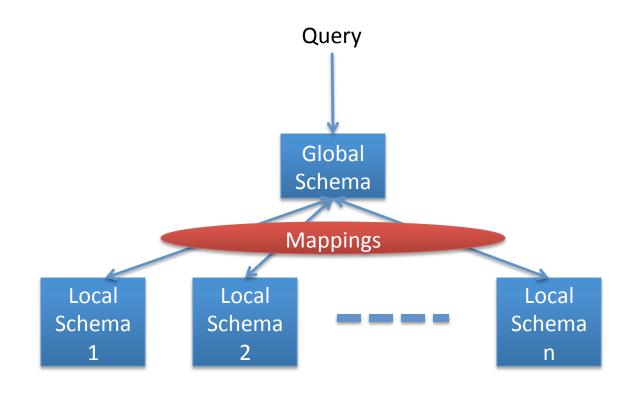
- 0) Course Info
- 1) Introduction
- 2) Data Preparation and Cleaning
- 3) Schema matching and mapping
- 4) Virtual Data Integration
- 5) Data Exchange
- 6) Data Warehousing
- 7) Big Data Analytics
- 8) Data Provenance



4. Virtual Data Integration



• Virtual Data Integration







Problems:

- How to create mappings?
 Discussed in previous part of the course
- How to compute query Q
 - This is the main focus of this part



4. Query Answering with Views

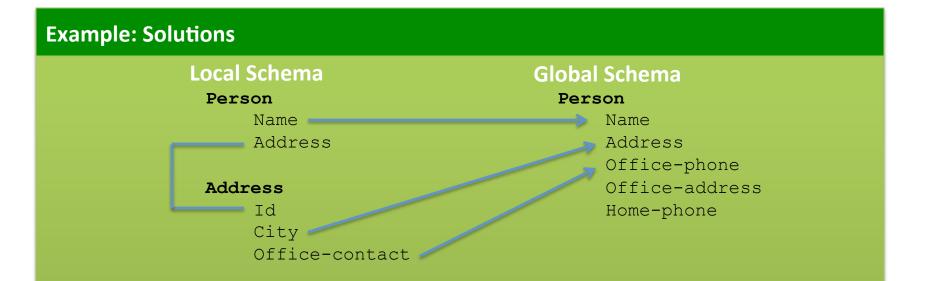
- How to compute query Q over global schema based on source schemas only?
 - What language is used to express mappings?
 - What language due we allow for Q?
 - What language(s) can we use to query local sources?
 - What language can we use to compute Q from query results returned by local sources?
 - How to deal with incompleteness?



ILLINOIS INSTITUTE

OF TECHNOLOGY

4.1 Query Answering with Views ILLINOIS INSTITUTE



OF TECHNOLOGY

 $\forall x, y, z, a : Person(x, y) \land Address(y, z, a) \rightarrow \exists b, c : Person(x, z, a, b, c)$

Query: Q(Name) :- Person(Name, A, OP, OA, HP).

Name	Address	Id	City
Peter	1	1	Chicago
Alice	2	2	Chicago
Bob	3	3	New York



4.1 Query Answering with Views ILLINOIS INSTITUTE

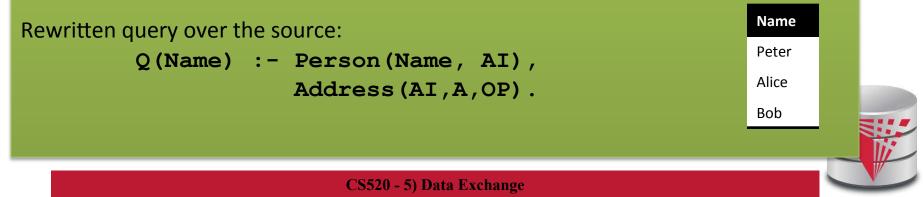
	ocal Schema		Global Schema	
Name	Address	ld	City	Office-contact
Peter	1	1	Chicago	(312) 123 4343
Alice	2	2	Chicago	(312) 555 7777
Bob	3	3	New York	(465) 123 1234

OF TECHNOLOGY

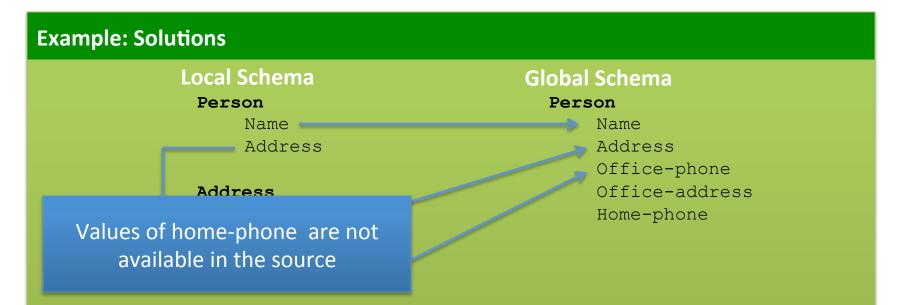
 $\forall x, y, z, a : Person(x, y) \land Address(y, z, a) \rightarrow \exists b, c : Person(x, z, a, b, c)$

Query: Q(Name) :- Person(Name, A, OP, OA, HP).

6



4.1 Query Answering with Views ILLINOIS INSTITUTE



OF TECHNOLOGY

 $\forall x, y, z, a: Person(x, y) \land Address(y, z, a) \rightarrow \exists b, c: Person(x, z, a, b, c) \Rightarrow \exists b, c: Pers$

Query: Q(Home-ph) :- Person(N, A, OP, OA, Home-ph).

Name	Address	Id	City	Office-contact
Peter	1	1	Chicago	(312) 123 4343
Alice	2	2	Chicago	(312) 555 7777
Bob	3	3	New York	(465) 123 1234

4. Query Answering with Views



- How to determine whether query can be answered at all?
- Given a rewriting of the query using views, how do we know it is correct?
- What to do if views can only return some of the query results?



ILLINOIS INSTITUTE

OF TECHNOLOGY



Movie(ID,title,year,genre) Director(ID,director) Actor(ID, actor)

 $Q(T,Y,D):-Movie(I,T,Y,G),Y \ge 1950, G ="comedy"$ Director(I,D), Actor(I,D)

 $V_{1}(T,Y,D) : -Movie(I,T,Y,G), Y \ge 1940, G ="comedy"$ Director(I,D), Actor(I,D)

 $V_1 \supseteq Q \implies Q'(T,Y,D) : -V_1(T,Y,D), Y \ge 1950$

Containment is enough to show that V_1 can be used to answer Q.





 $Q(T,Y,D):-Movie(I,T,Y,G), Y \ge 1950, G ="comedy"$ Director(I,D), Actor(I,D)

 $V_2(I,T,Y):-Movie(I,T,Y,G),Y \ge 1950, G ="comedy"$

 $V_3(I,D)$: -Director(I,D),Actor(ID,D)

Containment does not hold, but intuitively, V_2 and V_3 are useful for answering Q.

$$Q''(T,Y,D): -V_2(I,T,Y), V_3(I,D)$$

How do we express that intuition?

Answering queries using views!





Input: Query Q View definitions: V_1, \dots, V_n

A rewriting: a query Q' that refers only to the views and interpreted predicates (comparisons)

An equivalent rewriting of Q using V_1, \dots, V_n : a rewriting Q', such that $Q' \Leftrightarrow Q$



Naïve approach



- Given Q and views
 - Randomly combine views into a query Q'
 - Check equivalence of Q' and Q
 - If Q' is equivalent we are done
 - Else repeat
- Why is this not good?
 - There are infinitely many ways of combining views
 - E.g., V, V x V, V x V x V, ...
 - We are not using any information in the query



Motivating Example (Part 3)



Movie(ID,title,year,genre) Director(ID,director) Actor(ID, actor)

 $Q(T,Y,D):-Movie(I,T,Y,G), Y \ge 1950, G ="comedy"$ Director(I,D), Actor(I,D)

 $V_4(I,T,Y):-Movie(I,T,Y,G), Y \ge 1960, G = "comedy"$

 $V_3(I,D)$: -Director(I,D), Actor(ID,D)

 $Q'''(T,Y,D): -V_4(I,T,Y), V_3(I,D)$

maximally-contained rewriting



Maximally-Contained Rewritings ILLINOIS INSTITUTE

Input: Query Q Rewriting query language LView definitions: $V_1, ..., V_n$

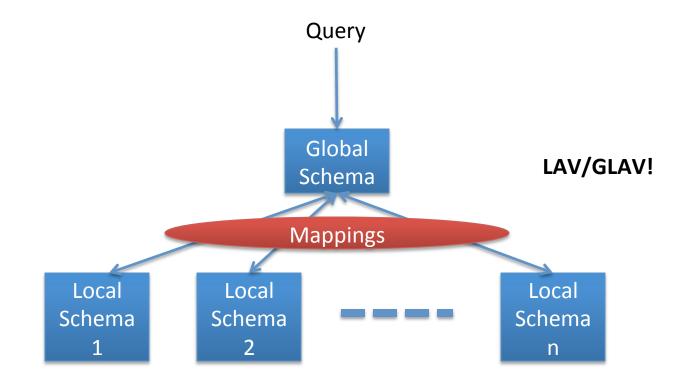
Q' is a maximally-contained rewriting of Q given V_1, \ldots, V_n and **L** if:

1. $Q' \in L$, 2. $Q' \subseteq Q$, and 3. there is no Q'' in L such that $Q'' \subseteq Q$ and $Q' \subset Q''$



Why again?









- Query optimization with materialized views
 - Need equivalent rewritings
 - Implemented in many commercial DBMS
 - Here interest is cost: how to speed-up query processing by using materialized views





 $Q(T,Y,D):-Movie(I,T,Y,G), Y \ge 1950, G ="comedy"$ Director(I,D), Actor(I,D)

 $V_2(I,T,Y):-Movie(I,T,Y,G),Y \ge 1950, G ="comedy"$

 $V_3(I,D)$: -Director(I,D),Actor(I,D)

 $V_6(T,Y):-Movie(I,T,Y,G),Y \ge 1950,G ="comedy"$

 $V_{7}(I,T,Y) :-Movie(I,T,Y,G), Y \ge 1950,$ G = "comedy", Award(I,W)

 $V_8(I,T):-Movie(I,T,Y,G), Y \ge 1940, G = "comedy"$



Algorithms for answering queries ILLINOIS INSTITUTE using views

- Step 1: we'll bound the space of possible query rewritings we need to consider (no comparisons)
- **Step 2**: we'll find efficient methods for searching the space of rewritings

- Bucket Algorithm, MiniCon Algorithm

- Step 2b: we consider "logical approaches" to the problem:
 - The Inverse-Rules Algorithm



TECHNOLOGY

Theorem: if there is an equivalent rewriting, there is one with at most *n* subgoals. Query: $Q(X):-p_1(X_1),...,p_n(X_n)$ Rewriting: $Q'(\overline{X}):-V_1(\overline{X_1}),...,V_m(\overline{X_m})$ Expansion: $Q''(\overline{X}) : -g_1^1, ..., g_k^1, ..., g_1^m, ..., g_j^m$

Proof: Only *n* subgoals in Q can contribute to the image of the containment mapping φ



Complexity Result [LMSS, 1995]



- Applies to queries with no interpreted predicates.
- Finding an equivalent rewriting of a query using views is NP-complete
 - Need only consider rewritings of query length or less.
- Maximally-contained rewriting:
 - Union of all conjunctive rewritings of length n or less.





Key idea:

- Create a bucket for each subgoal g in the query.
- The bucket contains views that contribute to g.
- Create rewritings from the Cartesian product of the buckets (select one view for each goal)
- Step 1: assign views with renamed vars to buckets
- Step 2: create rewritings, refine them, until equivalent/all contained rewriting(s) are found





Step 1:

- We want to construct buckets with views that have partially mapped variables
- For each goal $\mathbf{g} = \mathbf{R}$ in query
- For each view \mathbf{V}
- For each goal $\mathbf{v} = R$ in \mathbf{V}
 - If the goal has head variables in the same places as g then
 - rename the view head variables to match the query goal vars
 - choose a new unique name for each other var
 - add the resulting view atom to the bucket





Step 1 Intuition

- A view can only be used to provide information about a goal R(X) if it has a goal R(Y)
 - Q(X) :- R(X,Y)
 - V(X) :- S(X,Y)
- If the query goal contains variables that are in the head of the query, then the view is only useful if it gives access to these values (they are in the head)
 - Q(X) :- R(X,Y)
 - V(X) :- S(X,Y), R(Y,Z)





$$\begin{split} &Q(ID,Dir):-Movie(ID,title, year, genre), \text{Re} venues(ID, amount), \\ &Director(ID, dir), amount \geq \$100M \\ &V_1(I,Y):-Movie(I,T,Y,G), \text{Re} venues(I,A), I \geq 5000, A \geq \$200M \\ &V_2(I,A):-Movie(I,T,Y,G), \text{Re} venues(I,A) \\ &V_3(I,A):-\text{Re} venues(I,A), A \leq \$50M \\ &V_4(I,D,Y):-Movie(I,T,Y,G), Director(I,D), I \leq 3000 \end{split}$$

View atoms that can contribute to *Movie*: $V_1(ID, year'), V_2(ID, A'), V_4(ID, D', year'')$



Buckets and Cartesian product



Movie(ID,title, year,genre)	Revenues(ID, amount)	Director(ID,dir)
V ₁ (ID ,year)	V ₁ (ID ,Y')	V ₄ (ID , Dir ,Y')
V ₂ (ID ,A')	V ₂ (ID ,amount)	
V ₄ (ID ,D',year)		

Consider first candidate rewriting: first V1 subgoal is redundant, and V1 and V4 are mutually exclusive.

$$q_1'(ID, dir): -V_1(ID, y, V_1(ID, y'), V_4(ID, dir, y'))$$



Next Candidate Rewriting



Movie(ID,title,year,genre)	Revenues(ID, amount)	Director(ID,dir)
V ₁ (ID ,year)	V ₁ (ID ,Y')	V ₄ (ID ,Dir,Y')
V ₂ (ID ,A')	V ₂ (ID ,amount)	
V ₄ (ID ,D',year)		

 $q_{2}'(ID, dir): -V_{2}(ID, A'), V_{2}(ID, amount), V_{4}(ID, dir, y')$

 $\begin{aligned} q_2'(ID,dir) &: -V_2(ID,amount), V_4(ID,dir,y'), \\ amount &\geq \$100M \end{aligned}$



The Bucket Algorithm



Step 2:

- For each combination of one element of each bucket:
- Create query Q' with query Q's head and list all these view atoms in the body
- If Q' equivalent to Q (or contained in Q)
 - Done (equivalent)
 - Add to union of CQs for contained case
- If not try to add comparisons



The Bucket Algorithm: Summary

- Cuts down the number of rewriting that need to be considered, especially if views apply many interpreted predicates.
- The search space can still be large because the algorithm does not consider the interactions between different subgoals.
 - See next example.



ILLINOIS INSTITUTE



Intuition: The variable *I* is not in the head of V_5 , hence V_5 cannot be used in a rewriting. **MiniCon** discards this option early on, while the Bucket algorithm does not notice the interaction.





- 1) Create MiniCon descriptions (MCDs):
 - Homomorphism on view heads
 - Each MCD covers a set of subgoals in the query with a set of subgoals in a view

• 2) Combination step:

- Any set of MCDs that covers the query subgoals (without overlap) is a rewriting
- No need for an additional containment check!





Q(title,act,dir):-Movie(ID,title,year,genre), Director(ID,dir),Actor(ID,act)

V(I,D,A) : -Director(I,D),Actor(I,A)MCD: $ID \rightarrow I$ mapping: $dir \rightarrow D$ $act \rightarrow A$ covered subgoals of Q: {2,3}





Q(title,year,dir):-Movie(ID,title,year,genre), Director(ID,dir),Actor(ID,dir)

V(I,D,A): - Director(I,D), Actor(I,A)

Need to specialize the view first: V'(I,D,D): - Director(I,D), Actor(I,D)

MCD: mapping: $ID \rightarrow I$ $dir \rightarrow D$

covered subgoals of Q: {2,3}





Q(title, year, dir) : -Movie(ID, title, year, genre), Director(ID, dir), Actor(ID, dir) V(I, D, D) : -Director(I, D), Actor(I, D),Movie(I, T, Y, G)

Note: the third subgoal of the view is *not* included in the MCD.

 $\begin{array}{ll} \mathsf{MCD:} & ID \to I \\ \mathsf{mapping:} & I \end{array}$

 $dir \rightarrow D$

covered subgoals of Q still: {2,3}





- A "logical" approach to AQUV
- Produces maximally-contained rewriting in polynomial time
 - To check whether the rewriting is equivalent to the query, you still need a containment check.
- Conceptually simple and elegant
 - Depending on your comfort with Skolem functions...





Given the following view:

 $V_7(I,T,Y,G)$: - Movie(I,T,Y,G), Director(I,D), Actor(I,D)

And the following tuple in V₇: V₇(79,Manhattan,1979,Comedy)

Then we can infer the tuple:

Movie(79,Manhattan,1979,Comedy) Hence, the following 'rule' is sound: IN₁: *Movie(I,T,Y,G) :- V₇(I,T,Y,G)*





 $V_7(I,T,Y,G)$: - Movie(I,T,Y,G), Director(I,D), Actor(I,D)

Now suppose we have the tuple V₇(79,Manhattan,1979,Comedy)

Then we can infer that there exists *some* director. Hence, the following rules hold (note that they both use the same Skolem function):

IN₂: *Director*($I, f_1(I, T, Y, G)$):- $V_7(I, T, Y, G)$ IN₃: *Actor*($I, f_1(I, T, Y, G)$):- $V_7(I, T, Y, G)$





 $Q_2(title, year, genre): -Movie(ID, title, year, genre)$

Given Q2, the rewriting would include: IN_1 , IN_2 , IN_3 , Q_2 .

Given input: V₇(79,Manhattan,1979,Comedy) Inverse rules produce:

Movie(79,Manhattan,1979,Comedy) Director(79, f_1 (79,Manhattan,1979,Comedy)) Actor(79, f_1 (79,Manhattan,1979,Comedy)) Movie(Manhattan,1979,Comedy) (the last tuple is produced by applying Q_2).



Comparing Algorithms



- Bucket algorithm:
 - Good if there are many interpreted predicates
 - Requires containment check. Cartesian product can be big
- MiniCon:

- Good at detecting interactions between subgoals



Algorithm Comparison (Continued)



- Inverse-rules algorithm:
 - Conceptually clean
 - Can be used in other contexts (see later)
 - But may produce inefficient rewritings because it "undoes" the joins in the views (see next slide)
- Experiments show MiniCon is most efficient.
- Even faster:

Konstantinidis, G. and Ambite, J.L, *Scalable query rewriting: a* graph-based approach. SIGMOD '11



Inverse Rules Inefficiency Example



Query and view:

$$Q(X,Y):-e_1(X,Z),e_2(Z,Y)$$

 $V(A,B):-e_1(A,C),e_2(C,B)$

Inverse rules: $e_1(A, f_1(A, B)):-V(A, B)$ $e_2(f_1(A, B), B):-V(A, B)$

Now we need to re-compute the join...



View-Based Query Answering



- Maximally-contained rewritings are parameterized by query language.
- More general question:

— Given a set of view definitions, view instances and a query, what are **all** the answers we can find?

• We introduce **certain answers** as a mechanism for providing a formal answer.



View Instances = Possible DB' s

Consider the two views:

 $V_8(dir)$: -*Movie*(*ID*, *dir*, *actor*) $V_9(actor)$: -*Movie*(*ID*, *dir*, *actor*)

And suppose the extensions of the views are:



ILLINOIS INSTITUT

OF TECHNOLOGY



There are multiple databases that satisfy the above view definitions: (we ignore the first argument of *Movie* below)

DB1. {(Allen, Keaton), (Coppola, Pacino)}
DB2. {(Allen, Pacino), (Coppola, Keaton)}

If we ask whether Allen directed a movie in which Keaton acted, we can't be sure.

Certain answers are those true in *all* databases that are consistent with the views and their extensions.



Certain Answers: Formal Definition [Open-world Assumption]



- Given:
 - Views: *V*₁,...,*V*_n
 - View extensions v_1, \dots, v_n
 - A query Q
- A tuple t is a certain answer to Q under the open-world assumption if t ∈ Q(D) for all databases D such that:

 $-V_i(D) \subseteq v_i$ for all *i*.



Certain Answers [Closed-world Assumption]

ILLINOIS INSTITUTE OF TECHNOLOGY

- Given:
 - Views: *V*₁,...,*V*_n
 - View extensions v_1, \dots, v_n
 - A query Q
- A tuple t is a certain answer to Q under the open-world assumption if t ∈ Q(D) for all databases D such that:

 $-V_i(D) = v_i$ for all i.





 $V_8(dir): -Director(ID,dir)$ V8: {Allen} $V_9(actor): -Actor(ID,actor)$ V9: {Keaton}

Q(*dir*,*actor*):-*Director*(*ID*,*dir*),*Actor*(*ID*,*actor*)

Under closed-world assumption: single DB possible \Rightarrow (Allen, Keaton)

Under open-world assumption: no certain answers.





- The MiniCon and Inverse-rules algorithms produce all certain answers
 - Assuming no interpreted predicates in the query (ok to have them in the views)
 - Under open-world assumption
 - Corollary: they produce a maximally-contained rewriting





 Under closed-world assumption finding all certain answers is co-NP hard!

Proof: encode a graph - G = (V, E) $v_1(X) : -color(X,Y)$ $I(V_1) = V$ $v_2(Y) : -color(X,Y)$ $I(V_2) = \{red, green, blue\}$ $v_3(X,Y) : -edge(X,Y)$ $I(V_3) = E$

q():-edge(X,Y),color(X,Z),color(Y,Z)q has a certain tuple iff G is not 3-colorable

Interpreted Predicates



- In the views: no problem (all results hold)
- In the query Q:
 - If the query contains interpreted predicates, finding all certain answers is co-NP-hard even under open-world assumption
 - Proof: reduction to CNF.



Outline



- 0) Course Info
- 1) Introduction
- 2) Data Preparation and Cleaning
- 3) Schema matching and mapping
- 4) Virtual Data Integration
- 5) Data Exchange
- 6) Data Warehousing
- 7) Big Data Analytics
- 8) Data Provenance

Outline



- 0) Course Info
- 1) Introduction
- 2) Data Preparation and Cleaning
- 3) Schema matching and mapping
- 4) Virtual Data Integration
- 5) Data Exchange
- 6) Data Warehousing
- 7) Big Data Analytics
- 8) Data Provenance






- Virtual Data Integration
 - Never materialize instances for the global schema
 - Data of global schema only "visible" through queries
- Data Exchange
 - Materialize instance of global instance
 - We call it the "target schema"
 - Based on information from an instance of the local schema
 - We call this the "source schema"



5. Data Exchange



- Data Exchange Problem Statement
- Input:
 - Given a source and a target schema
 - + instance of the source schema
 - -+ set of schema mappings (here st-tgds)
- Output:
 - Instance of the target schema that fulfills constraints

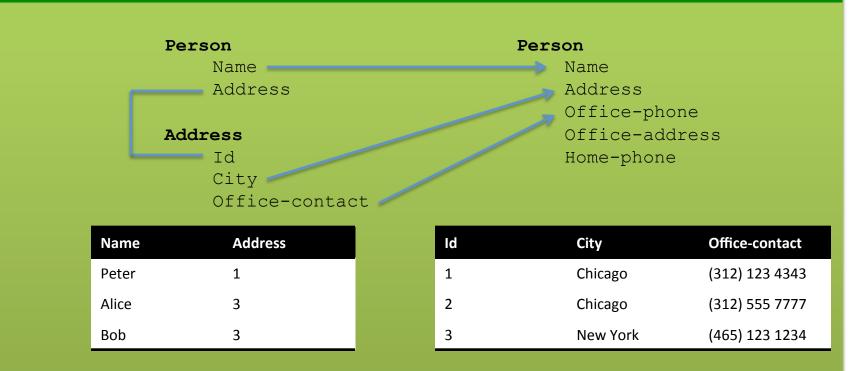




5. Data Exchange



Example: Types of Matching



 $\forall x, y, z, a: Person(x, y) \land Address(y, z, a) \rightarrow \exists b, c: Person(x, z, a, b, c) \Rightarrow \exists b, c: Pers$

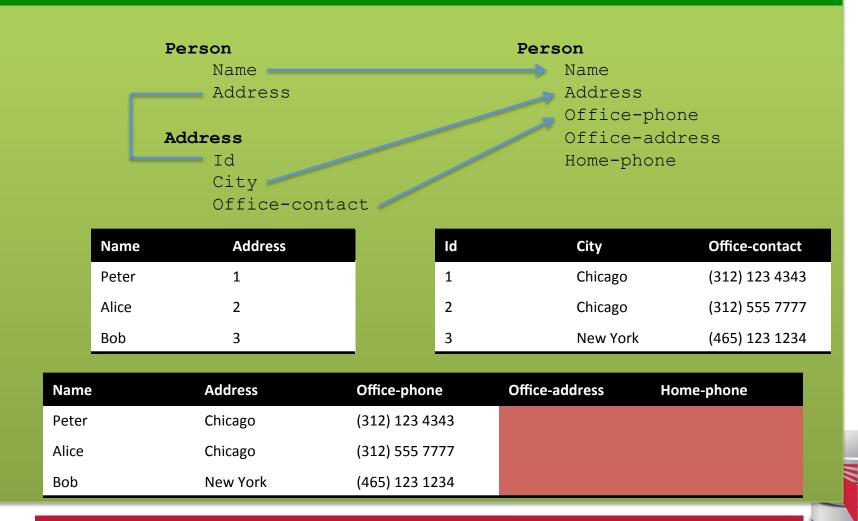


CS520 - 5) Data Exchange

5. Data Exchange



Example: Types of Matching



CS520 - 5) Data Exchange

5.1 Data Exchange Setting



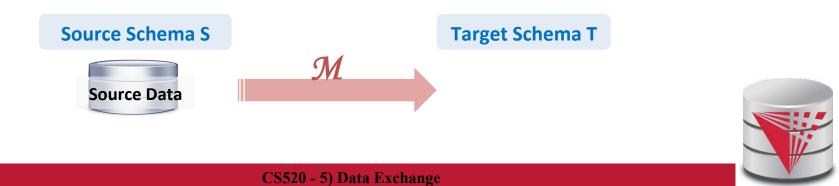
Definition: Data Exchange Setting

Data Exchange setting is a tuple (S,T,I,Σ)

- Schema S
- Schema **T**

6

- Instance I of S
- Mappings **Σ** from **S** to **T**

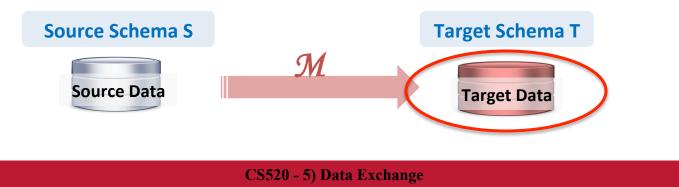




Definition: Data Exchange Solution

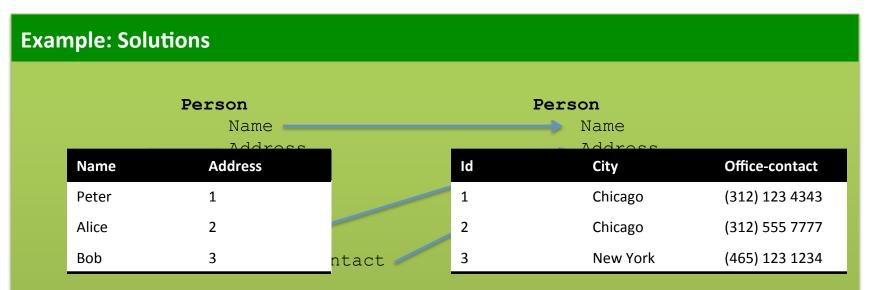
Given data exchange setting is a tuple (**S**,**T**,**I**,**Σ**)

- Find instance J of T so that (I,J) fulfills mappings Σ
- J uses values from a universe U and set of labeled nulls N









 $\forall x, y, z, a: Person(x, y) \land Address(y, z, a) \rightarrow \exists b, c: Person(x, z, a, b, c) \\$

Can we come up with a solution?





Example: Solutions Person Person Name Name Adross Nddro Name Address ld City **Office-contact** Peter Chicago (312) 123 4343 1 1 Alice 2 2 Chicago (312) 555 7777 Bob 3 3 New York (465) 123 1234 ntact

 $\forall x, y, z, a: Person(x, y) \land Address(y, z, a) \rightarrow \exists b, c: Person(x, z, a, b, c) \\ \forall x, y, z, a : Person(x, z, a, b, c) \\ \forall x, y, z, a : Person(x, y) \land Address(y, z, a) \\ \Rightarrow \exists b, c : Person(x, z, a, b, c) \\ \forall x, y, z, a : Person(x, y) \land Address(y, z, a) \\ \Rightarrow \exists b, c : Person(x, z, a, b, c) \\ \Rightarrow \exists b, c : Person(x, a, b, c) \\ \Rightarrow \exists b, c : Person(x, a, b, c) \\ \Rightarrow \exists b, c : Pe$

Name	Address	Office-phone	Office-address	Home-phone
Peter	Chicago	(312) 123 4343	NULL	NULL
Alice	Chicago	(312) 555 7777	NULL	NULL
Bob	New York	(465) 123 1234	NULL	NULL





- How many solutions exists?
 - Depends on how whether we use existentially quantified variables in the mappings?
 - i.e., do we have attributes for which we have to invent values?
 - What attribute values do we allow?
 - Surely values from the source instance (active domain)
 - NULL?
 - Need multiple NULL values as placeholders for missing values that have to be the same
 - Note that this is the open-world assumption
 - there are infinitely many solutions (if domains infinite)



- Target instance domain
 - Consider a **universe** U
 - Source instance can only use values from U
 - Consider an infinite set N of labeled nulls
 - Target instance can use these as placeholders for missing values





Example: Multiple Solutions

Name	Address	Office-phone	Office-address	Home-phone
Peter	Chicago	(312) 123 4343	х	Y
Alice	Chicago	(312) 555 7777	А	А
Bob	New York	(465) 123 1234	С	D
Id City		Home-1	Home-phone	
Name	Address	Office-phone	Office-address	Home-phone
Peter	Chicago	(312) 123 4343	х	Y
Alice	Chicago	(312) 555 7777	А	А
Bob	New York	(465) 123 1234	С	D
Heinzbert	Pferdegert	111-222-3798	E	
Name	Address	Office-phone	Office-address	Home-phone
Peter	Chicago	(312) 123 4343	Hometown	111-322-3454
Alice	Chicago	(312) 555 7777	А	А
Bob	New York	(465) 123 1234	Other town	D







- Have multiple solutions
 - Define certain answers for queries as before
 - Every tuple t so that t is in the result of query Q over any valid solution J

• What's new?

- Want to materialize an instance so that computing certain answers over this instance is easy
 - Not immediately clear that this actually possible





Example: Solution generality

Name	Address	Office-phone	Office-address	Home-phone
Peter	Chicago	(312) 123 4343	х	Y
Alice	Chicago	(312) 555 7777	А	А
Bob	New York	(465) 123 1234	С	D

How general is solution (in terms of certain answers)?

Consider query Q(n) :- P(n,a,op,oa,hp), oa = Hometown

Name	Address	Office-phone	Office-address	Home-phone
Peter	Chicago	(312) 123 4343	Hometown	111-322-3454
Alice	Chicago	(312) 555 7777	А	А
Bob	New York	(465) 123 1234	Other town	D





- Universal solution
 - Want a solution that is as general as possible
 - We call such most general solutions universal solutions
 - How do we know whether it is most general
 - We can map the tuples in this solution to any other less general solution by replacing unspecified values (labelled nulls) with actual data values
- Query answering with universal solutions
 - For UCQs: run query over universal instance
 - Remove tuples with labelled nulls
 - Result are the certain answers!



5.1 Universal Solutions



Definition: Homomorphism

A homomorphism **h** from instance **J** to instance **J'** maps the constants and nulls of **J** to the constants and nulls of **J'** and fulfills the following conditions:

- Constants are mapped onto themselves: h(c) = c
- Every tuple R(a₁,...,a_n) in J is mapped to a tuple in J': R(a₁,...,a_n) in J -> R(h(a₁), ...,h(a_n)) in J'

Definition: Universal solution

Given data exchange setting (S,T,I,Σ) . An instance J of T is called an universal solution for a source instance I if it is a solution and for every other solution J' hold that

• There exists a homomorphism from J to J'



Example: Solution generality

17

Name	Address	Office-phone	Office-address	Home-phone
Peter	Chicago	(312) 123 4343	х	Y
Alice	Chicago	(312) 555 7777	А	А
Bob	New York	(465) 123 1234	С	D

How general is solution (in terms of certain answers)?

Consider query
Q(n) :- P(n,a,op,oa,hp), oa = Hometown



CS520 - 5) Data Exchange



Example: Solution generality

Name	Address	Office-phone	Office-address	Home-phone
Peter	Chicago	(312) 123 4343	х	Υ
Alice	Chicago	(312) 555 7777	А	А
Bob	New York	(465) 123 1234	С	D

Above is universal solution

How to map to below non-universal solution? Replace generic labelled Nulls with values: X -> Hometown, Y-> 111-322-3454, C -> other town,

Name	Address	Office-phone	Office-address	Home-phone
Peter	Chicago	(312) 123 4343	Hometown	111-322-3454
Alice	Chicago	(312) 555 7777	А	А
Bob	New York	(465) 123 1234	Other town	D





5.2 Computing Solutions



- Note
 - Schema mappings (st-tgds) are tuple-generating dependencies
 - What other tgd's do we know
 - Foreign keys
 - How did we solve violations to FKs?
 - The chase!
 - Chase produces universal solution!







- Can we use a database system to compute solutions?
 - Yes, systems such as Clio generate queries that compute universal solutions!
 - SQL
 - Java
 - XSLT (for XML docs)





- Generating Executable Transformations
 - How to preserve semantics of labeled nulls
 - n = n' is true if we have the same labeled null only
 - n = n' if one is a constant and the other one is a labeled null

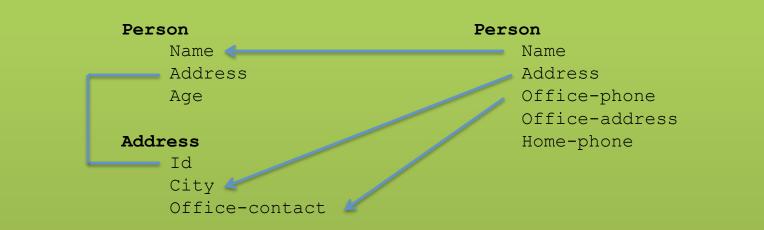




- Skolem functions for labeled nulls
 - For each existential variable in a tgd we create a new skolem function
 - What should be the arguments of the function?
 - Naïve: all universally quantified variables
 - Better: only relevant ones



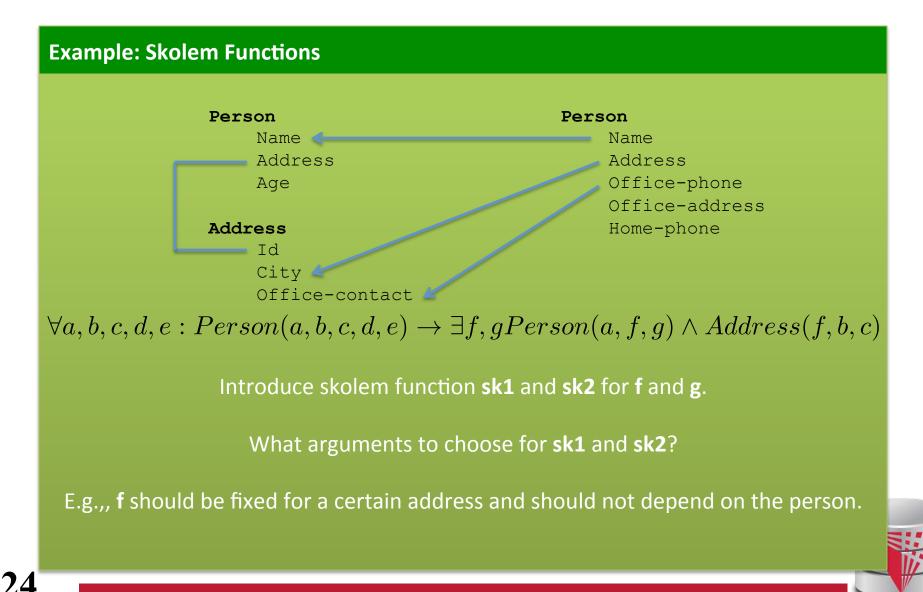
Example: Skolem Functions













- Clio Schema Graph Algorithm
- Nodes
 - Create a graph with one node for every target attribute and one node for every target relation
 - Also add nodes for source attribute if they are copied to the target according to the mapping
- Edges
 - Edges between a relation and its attributes
 - Edges between target attributes that use the same variable
 - Edges between source attributes and target attributes if they use the same variable



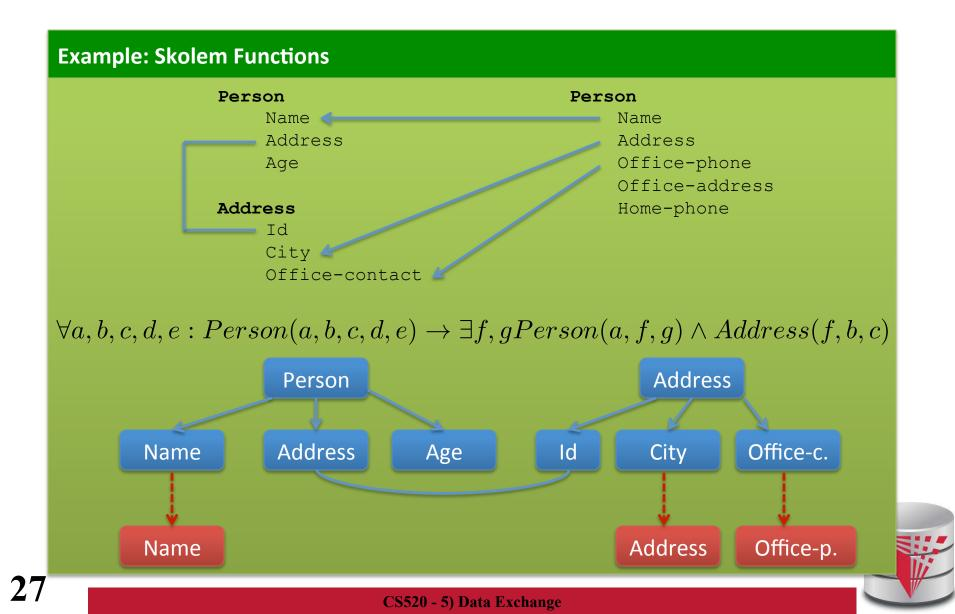


- Clio Schema Graph Algorithm
- Annotations
 - Annotate each target attribute connected to a source attribute with that source attribute
 - Propagate annotations according to the following rules
 - Propagate annotations from attributes to relations
 - Propagate annotations from relations to attributes

 Only if attribute uses existentially quantified variable
 - Propagate annotations between target attributes connected by equality edges

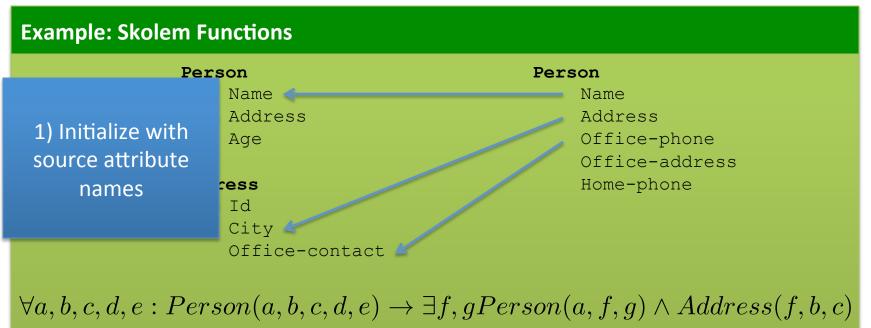


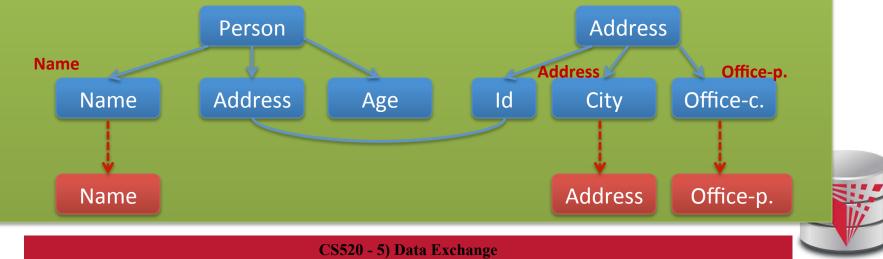




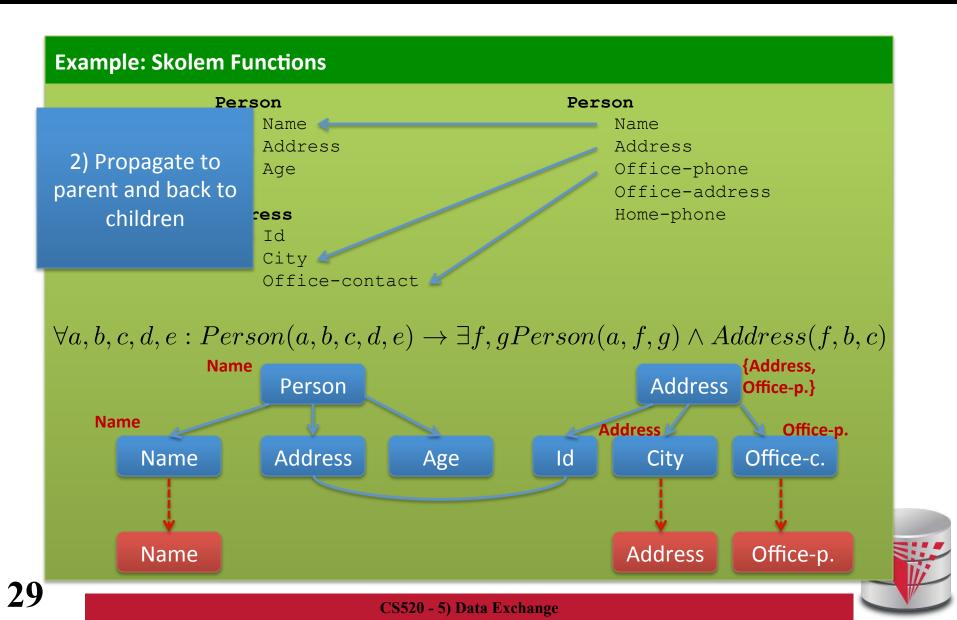
28



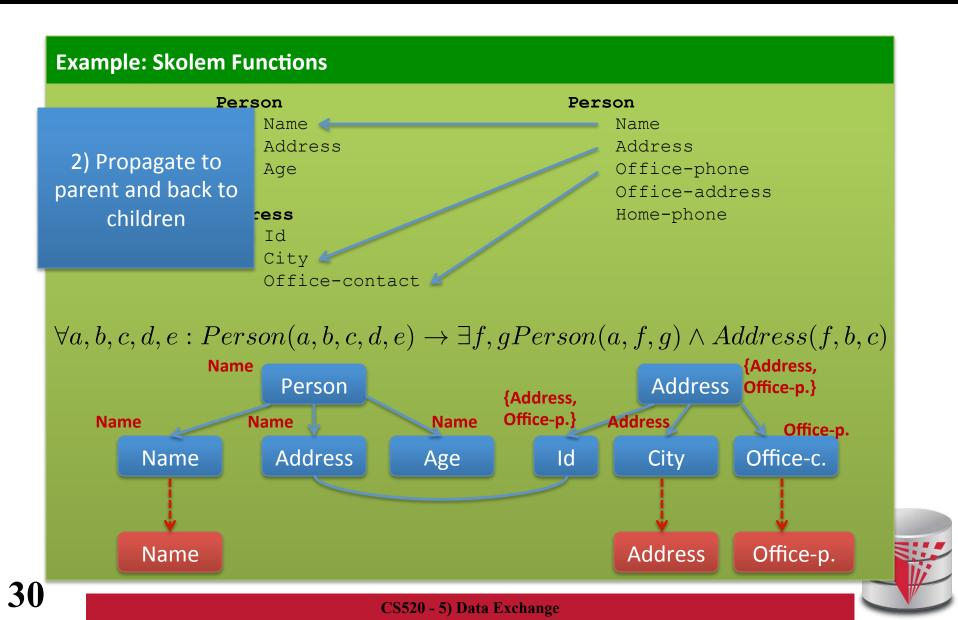






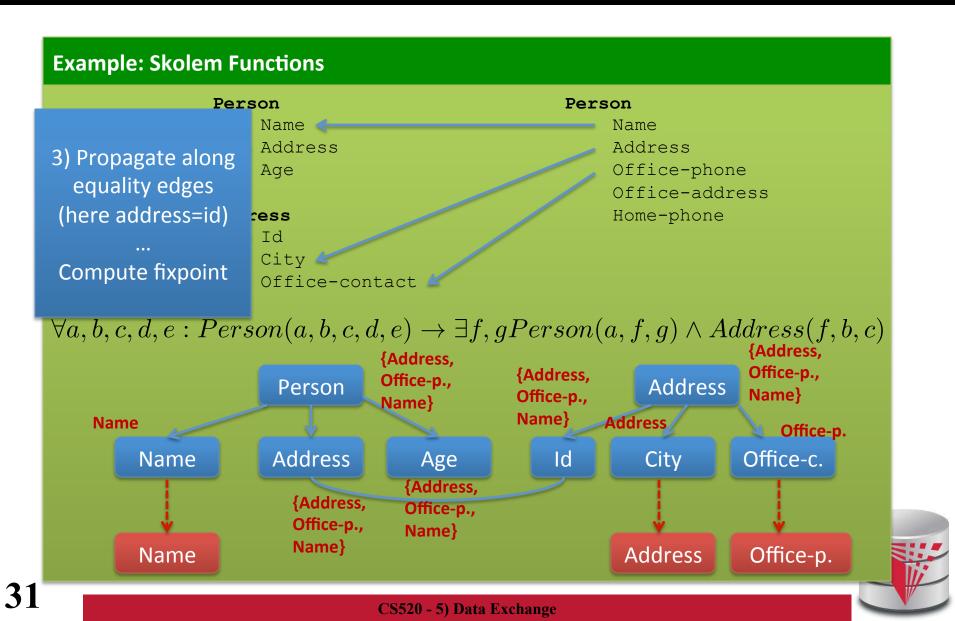






5.1 Data Exchange Solutions







- Clio Schema Graph Algorithm
- Skolem functions
 - Derive skolem function arguments from the schema graph annotations of an element

Example: Skolem Functions

 $\forall a, b, c, d, e : Person(a, b, c, d, e) \rightarrow \exists f, gPerson(a, f, g) \land Address(f, b, c) \Rightarrow \exists f, gPerson(a, f, g) \land Address(f, g) \Rightarrow \exists f, gPerson(a, f, g) \land Address(f, g) \Rightarrow \exists f, gPerson(a, f, g) \land Address(f, g) \Rightarrow \exists f, gPerson(a, f, g) \land Address(f, g) \Rightarrow \exists f, gPerson(a, f, g) \land Address(f, g) \Rightarrow \exists f, gPerson(a, f, g) \land Address(f, g) \Rightarrow \exists f, gPerson(a, f, g) \land Address(f, g) \Rightarrow \exists f, gPerson(a, f, g) \land Address(f, g) \Rightarrow \exists f, gPerson(a, f, g) \land Address(f, g) \Rightarrow Address(f, g)$

For variable f (id, address) we assign sk1(a,b,c) For variable g(age) we assign sk2(a,b,c)





- SQL Code Generation Example
 - For each tgd mentioning a target relation R we generate a query fragment
 - All query fragments for R are "unioned" together
 - A query fragment is
 - A FROM and WHERE clause that is a direct translation of the LHS of a tgd into SQL
 - A SELECT clause corresponding the R atom in the RHS using attributes from the FROM clause can the skolem functions we have determined in the previous step



5.2 Executable Transformations



Example: Skolem Functions

 $\forall a, b, c, d, e : Person(a, b, c, d, e) \rightarrow \exists f, gPerson(a, f, g) \land Address(f, b, c)$

For Person atom in RHS:

SELECT name, 'SK1' || name || address || office-phone AS address, 'SK2' || name || address || office-phone AS age FROM Person

For Address atom in RHS:
SELECT 'SK1' || name || address || office-phone AS address, address AS city, office-phone AS office-contact
FROM Person



5.3 Recap Data Exchange Steps

- Schema Matching
- Generate Schema Mappings
 - Use constraints
- Generate Executable Transformations
 - SQL, XSLT, XQuery
 - Skolems for missing value
- Run Transformations over source instance to generate target instance
 - Universal solution



ILLINOIS INSTITUTE

OF TECHNOLOGY

5.3 Comparison with virtual integration



- Pay cost upfront instead of at query time
- Making decisions early vs. at query time
 - When generating a solution
 - Caution: bad decisions stick!
- Universal solutions allow efficient computation of certain types of queries using, e.g., SQL



Outline



- 0) Course Info
- 1) Introduction
- 2) Data Preparation and Cleaning
- 3) Schema matching and mapping
- 4) Virtual Data Integration
- 5) Data Exchange
- 6) Data Warehousing
- 7) Big Data Analytics
- 8) Data Provenance

Outline



- 0) Course Info
- 1) Introduction
- 2) Data Preparation and Cleaning
- 3) Schema matching and mapping
- 4) Virtual Data Integration
- 5) Data Exchange
- 6) Data Warehousing
- 7) Big Data Analytics
- 8) Data Provenance



6. What is Datawarehousing?



• Problem: Data Analysis, Prediction, Mining

- Example: Walmart

- Transactional databases
 - Run many "cheap" updates concurrently
 - E.g., each store has a database storing its stock and sales
- Complex Analysis over Transactional Databases?
 - Want to analyze across several transactional databases
 - E.g., compute total Walmart sales per month
 - Distribution and heterogeneity
 - Want to run complex analysis over large datasets
 - Resource consumption of queries affects normal operations on transactional databases



6. What is Datawarehousing?

ILLINOIS INSTITUTE OF TECHNOLOGY

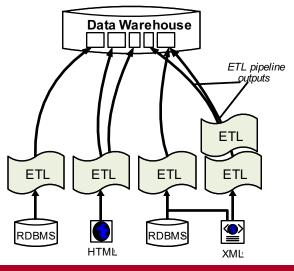
- Solution:
- Performance
 - Store data in a different system (the datawarehouse) for analysis
 - Bulk-load data to avoid wasting performance on concurrency control during analysis
- Heterogeneity and Distribution
 - Preprocess data coming from transactional databases to clean it and translate it into a unified format before bulk-loading



6. Datawarehousing Process



- 1) Design a schema for the warehouse
- 2) Create a process for preprocessing the data
- 3) Repeat
 - A) Preprocess data from the transactional databases
 - B) Bulk-load it into the warehouse
 - C) Run analytics





6. Overview



- The multidimensional datamodel (cube)
 - Multidimensional data model
 - Relational implementations
- Preprocessing and loading (ETL)
- Query language extensions – ROLL UP, CUBE, ...
- Query processing in datawarehouses
 - Bitmap indexes
 - Query answering with views
 - Self-tuning



6. Multidimensional Datamodel



- Analysis queries are typically aggregating lower level facts about a business
 - The revenue of Walmart in each state (country, city)
 - The amount of toy products in a warehouse of a company per week
 - The call volume per zip code for the Sprint network

6. Multidimensional Datamodel



- Commonality among these queries:
 - At the core are facts: a sale in a Walmart store, a toy stored in a warehouse, a call made by a certain phone
 - Data is aggregated across one or more **dimensions**
 - These dimensions are typically organized hierarchically: year month day hour, country state zip
- Example
 - The revenue (sum of sale amounts) of Walmart in each state



6. Example 2D



		2014												2015				
		1.	Quarter		2. Quarter			3. Quarter			4. Quarter			1. Quarter			2. Qu	
		Jan	Feb	Mar	Apr	May	Jun	Jul	Aug	Sep	Oct	Nov	Dec	Jan	Feb	Mar	Apr	May
Тоу	car	3	7	6	37	7	92	37	7	92	37	7	92	37	7	92	2	
	puppet	9	4	5	31	1	1	1	1	1	1	1	1	1	2	2	2	
	Fishing rod	11	12	22	22	22	22	22	22	7	6	6	6	6	65	4	33	
Books	Moby Dick	3	40	39	37	7	92	81	6	51	7	48	51	5	7	3	3	
	Mobile devel.	3	2	5	43	7	0	81	6	51	7	48	51	5	7	3	3	
	King Lear	3	9	6	37	7	92	5	6	51	7	48	51	5	7	3	3	



CS520 - 6) Data Warehousing

6. Generalization to multiple dimensions



- Given a fixed number of **dimensions**
 - E.g., product type, location, time
- Given some measure
 - E.g., number of sales, items in stock, ...
- In the multidimensional datamodel we store facts: the values of measures for a combination of values for the dimensions

6. Data cubes



- Given **n** dimensions
 - E.g., product type, location, time
- Given **m** measures
 - E.g., number of sales, items in stock, ...
- A datacube (datahypercube) is an ndimensional datastructure that maps values in the dimensions to values for the m measures
 - **Schema**: $D_1, ..., D_n, M_1, ..., M_m$
 - Instance: a function

dom(D_1) x ... x dom(D_n) -> dom(M_1) x ... x dom(M_m

6. Dimensions



• Purpose

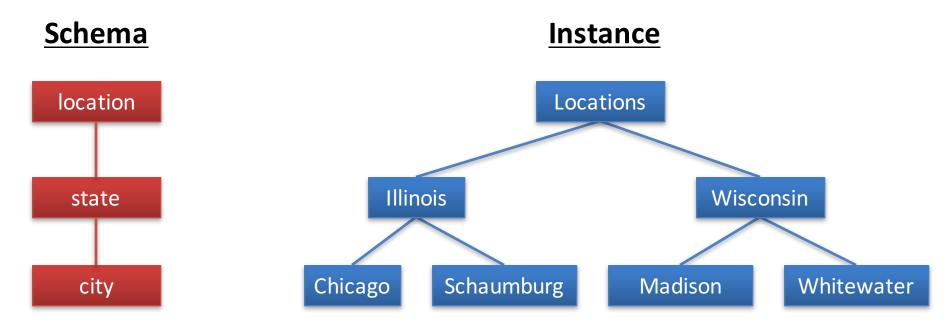
- Selection of descriptive data
- Grouping with desired level of granularity
- A dimension is define through a **containment**-**hierarchy**
- Hierarchies typically have several **levels**
- The **root level** represents the whole dimensions
- We may associate additional descriptive information with a elements in the hierarchy (e.g., number of residents in a city)



6. Dimension Example



- Location
 - Levels: location, state, city





6. Dimension Schema



- Schema of a Dimension
 - A set **D** of category attributes $D_1, ..., D_n$, Top_D
 - These correspond to the levels
 - A partial order \rightarrow over **D** which represents parentchild relationships in the hierarchy
 - These correspond to upward edges in the hierarchy
 - **Top**_D is larger than anything else
 - For every $D_i: D_i \rightarrow Top_D$
 - There exists \mathbf{D}_{\min} which is smaller than anything else
 - For every $D_i: D_{\min} \rightarrow D_i$

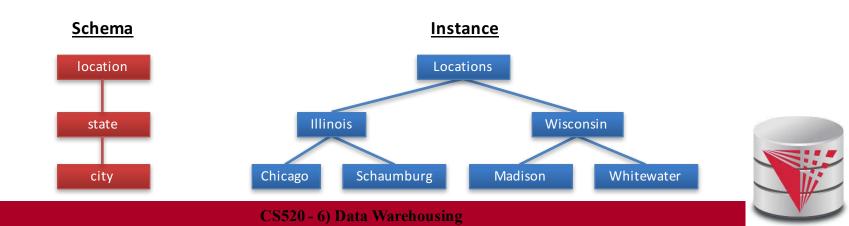


6. Dimension Schema Example



- Schema of Location Dimension
 - Set of categories D = {location, state, city}
 - Partial order
 - { city \rightarrow state, city \rightarrow location, state \rightarrow location }
 - Top_D = location
 - $-D_{\min} = \text{city}$

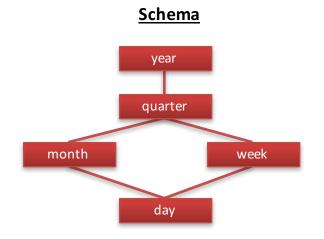
14



6. Remarks



- In principle there does not have to exist an order among the elements at one level of the hierarchy
 - E.g., cities
- Hierarchies do not have to be linear



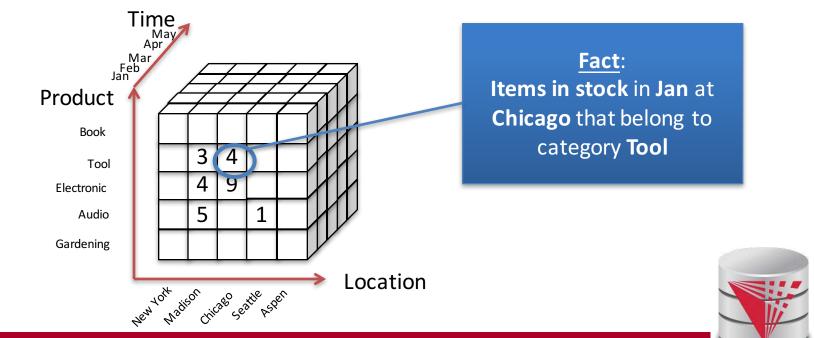


6. Cells, Facts, and Measures



- Each **cell** in the cube corresponds to a combination of elements from each dimension
 - Facts are non-empty cells
 - Cells store measures
- Cube for a combination of levels of the dimension


CS520 - 6) Data Warehousing







- Targets of analytics
 E.g., revenue, #sales, #stock
- A fact is uniquely defined by the combination of values from the dimensions
 - E.g., for dimensions time and and location
 Revenue in Illinois during Jan 2015
- **Granularity:** Levels in the dimension hierarchy corresponding to the fact
 - E.g., state, month





Facts (Event vs. Snapshot)



- Event Facts
 - Model real-world events
 - E.g., Sale of an item
- Snapshot Facts
 - Temporal state
 - A single object (e.g., a book) may contribute to several facts
 - E.g., number of items in stock







- A measure describes a fact
 May be derived from other measures
- Two components
 - Numerical value
 - Formula (optional): how to derive it
 - E.g., avg(revenue) = sum(revenue) / count(revenue)
- We may associate multiple measures to each cell

- E.g., number of sales and total revenue



Measures - Granularity



- Similar to facts, measures also have a granularity
- How to change granularity of a measure?
- Need algorithm to combine measures
 - Additive measures
 - Can be aggregated along any dimension
 - Semi-additive/non-additive
 - Cannot be aggregated along some/all dimensions
 - E.g., snapshot facts along time dimension
 - Number of items in stock at Jan + Feb + ... != items in stock during year
 - Median of a measure



Design Process (after Kimball)



• Comparison to classical relational modeling

- Analysis driven

- No need to model all existing data and relationships relevant to a domain
- Limit modeling to information that is relevant for predicted analytics
- Redundancy
 - Tolerate redundancy for performance if reasonable
 - E.g., in dimension tables to reduce number of joins



Design Process – Steps



- 1) Select relevant business processes
 - E.g., order shipping, sales, support, stock management
- 2) Select granuarity
 - E.g., track stock at level of branches or regions
- 3) Design dimensions
 - E.g., time, location, product, ...
- 4) Select measures
 - E.g., revenue, cost, #sales, items in stock, #support requests





- Coffee shop chain
 - Processes
 - Sell coffee to customers
 - Buy ingredients from suppliers
 - Ship supplies to branches
 - Pay employees
 - HR (hire, advertise positions, ...)
 - Which process is relevant to be analysed to increase profits?





- 1) Selecting process(es)
 sell coffee to customers
- 2) Select granularity
 - Single sale?
 - Sale per branch/day?
 - Sale per city/year?



- 1) Selecting process(es)
 sell coffee to customers
- 2) Select granularity
 - Sale of type of coffee per branch per day
 - Sufficient for analysis
 - Save storage

• 3) Determine relevant dimensions

- Location
- Time
- Product, ...



- 1) Selecting process(es)
 sell coffee to customers
- 2) Select granularity
 - Sale of type of coffee per branch per day
- 3) Determine relevant dimensions
 - Location (country, state, city, zip, shop)
 - Time (year, month, day)
 - Product (type, brand, product)





- 1) Selecting process(es)
 sell coffee to customers
- 2) Select granularity
 - Sale of type of coffee per branch per day
- 3) Determine relevant dimensions
 - Location (country, state, city, zip, shop)
 - Time (year, month, day)
 - Product (type, brand, product)
- 4) Select measures



- 1) Selecting process(es)
 sell coffee to customers
- 2) Select granularity
 Sale of type of coffee per branch per day
- 3) Determine relevant dimensions
 - Location (country, state, city, zip, shop)
 - Time (year, month, day)
 - Product (type, brand, product)
- 4) Select measures
 - cost, revenue, profit?

Relational representation



- How to model a **datacube** using the **relational datamodel**
- We start from
 - Dimension schemas
 - Set of measures



Star Schema



- A data cube is represented as a set of dimension tables and a fact table
- Dimension tables
 - For each dimension schema $D = (D_1, \dots, D_k, Top_D)$ we create a relation
 - D (<u>PK</u>, D₁,...,D_k)
 - Here PK is a primary key, e.g., D_{min}
- Fact table
 - $-\mathbf{F}(\underline{\mathbf{F}\mathbf{K}_{1}}, \dots, \underline{\mathbf{F}\mathbf{K}_{n}}, \mathbf{M}_{1}, \dots, \mathbf{M}_{m})$
 - Each $\mathbf{F}\mathbf{K}_{i}$ is a foreign key to \mathbf{D}_{i}
 - Primary key is the combination of all Fk_i

Star Schema - Remarks



- Dimension tables have redundancy
 - Values for higher levels are repeated
- Fact table is in 3NF
- Top_D does not have to be stored explicitly
- Primary keys for dimension tables are typically generated (surrogate keys)
 - Better query performance by using integers





- A data cube is represented as a set of dimension tables and a fact table
- Dimension tables
 - For each dimension schema $D = (D_1, ..., D_k, Top_D)$ we create a relation multiple relations connected through FKs
 - $D_i (\underline{PK}, A_1, \dots, A_1, FK_j)$
 - A_l is a descriptive attribute
 - FKj is foreign key to the immediate parent(s) of D_i
- Fact table
 - $-F(\underline{FK_{1}}, ..., \underline{FK_{n}}, M_{1}, ..., M_{m})$
 - Each $\mathbf{F}\mathbf{K}_{i}$ is a foreign key to \mathbf{D}_{i}
 - Primary key is the combination of all Fk_i

Snowflake Schema - Remarks



- Avoids redundancy
- Results in much more joins during query processing
- Possible to find a compromise between snowflake and star schema
 - E.g., use snowflake for very fine-granular dimensions with many levels



Snowflake Schema - Example



– Coffee chain example



6. Extract-Transform-Load (ETL)



- The preprocessing and loading phase is called **extract-transform-load (ETL)** in datawarehousing
- Many commercial and open-source tools available
- ETL process is modeled as a workflow of operators
 - Tools typically have a broad set of build-in operators:
 e.g., key generation, replacing missing values,
 relational operators,
 - Also support user-defined operators



6. Extract-Transform-Load (ETL)



- Some ETL tools
 - Pentaho Data Integration
 - Oracle Warehouse Builder (OWB)
 - IBM Infosphere Information Server
 - Talend Studio for Data Integration
 - CloverETL
 - Cognos Data Manager
 - Pervasive Data Integrator



6. Extract-Transform-Load (ETL)



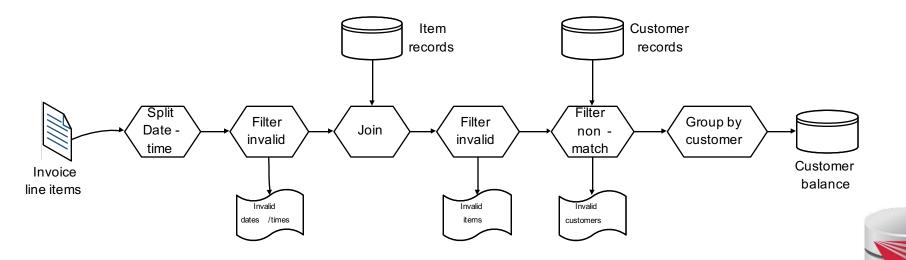
- Operators supported by ETL
 - Many of the preprocessing and cleaning operators we already know
 - **Surrogate key generation** (like creating existentials with skolems)
 - Fixing missing values
 - With default value, using trained model (machine learning)
 - Relational queries
 - E.g., union of two tables or joining two tables
 - Extraction of structured data from semi-structured data and/or unstructured data
 - Entity resolution, data fusion



6. ETL Process



• Operators can be composed to form complex workflows







- Elementizing
 - Split values into more fine-granular elements
- Standardization
- Verification
- Matching with master data
- Key generation
- Schema matching, Entity resolution/Deduplication, Fusion





- Control flow operators
 - AND/OR
 - Fork
 - Loops
 - Termination
 - Successful
 - With warning/errors





- Elementizing
 - Split non 1NF data into individual elements
- Examples
 - name: "Peter Gertsen" -> firstname: "Peter", lastname: "Gertsen"
 - date: "12.12.2015" -> year: 2002, month: 12, day :12
 - Address: "10 W 31st, Chicago, IL 60616" -> street = "10 W 31st", city = "Chicago", state = "IL", zip = "60616"





- Standardization
 - Expand abbreviation
 - Resolve synonyms
 - Unified representation of, e.g., dates
- Examples
 - "IL" -> "Illinois"
 - "m/w", "M/F" -> "male/female"
 - "Jan", "01", "January", "january" -> "January"
 - "St" -> "Street", "Dr" -> "Drive", ...





• Verification

 Same purpose as constraint based data cleaning but typically does not rely on constraints, but, e.g., regular expression matching

• Examples

- Phone matches "[0-9]{3}-[0-9]{3}-[0-9]{4}"
- For all t in Tokens(product description), t exists in English language dictionary





- Matching master data (lookup)
 - Check and potentially repair data based on available master data
- Examples
 - E.g., using a clean lookup table with (city,zip) replace the city in each tuple if the pair (city,zip) does not occur in the lookup table



6. Metadata management



- As part of analysis in DW data is subjected to a complex pipeline of operations
 - Sources
 - ETL
 - Analysis queries
- -> important, but hard, to keep track of what operations have been applied to data and from which sources it has been derived
 - Need metadata management
 - Including provenance (later in this course)



6. Querying DW



- Targeted model (cube vs. relational)
 - Design specific language for datacubes
 - Add suitable extensions to SQL
- Support typical analytical query patterns
 - Multiple parallel grouping criteria
 - Show total sales, subtotal per state, and subtotal per city
 - -> three subqueries with different group-by in SQL
 - Windowed aggregates and ranking
 - Show 10 most successful stores
 - Show cummulative sales for months of 2016
 - E.g., the result for Feb would be the sum of the sales for Jan + Feb



6. Querying DW



- Targeted model (cube vs. relational)
 - Design specific language for datacubes
 - MDX
 - Add suitable extensions to SQL
 - GROUPING SETS, CUBE, ...
 - Windowed aggregation using OVER(), PARTITION BY, ORDER BY, window specification
 - Window functions
 - RANK, DENSE_RANK()



6. Cube operations



• Roll-up

- Move from fine-granular to more coarse-granular in one or more dimensions of a datacube
 - E.g., sales per (city,month,product category) to Sales per (state,year, product category

• Drill-down

- Move from coarse-granular to more fine-granular in one of more dimensions
 - E.g., phonecalls per (city,month) to phonecalls per (zip,month)



6. Cube operations



- Drill-out
 - Add additional dimensions
 - special case of drill-down starting from Top_D in dimension(s)
 - E.g., sales per (city, product category) to Sales per (city, year, product category)
- Drill-in
 - Remove dimension
 - special case for roll-up move to TopD for dimension(s)
 - E.g., phonecalls per (city,month) to phonecalls per (month)



6. Cube operations



- Slice
 - Select data based on restriction of the values of one dimension
 - E.g., sales per (city,month) -> sales per (city) in Jan
- Dice
 - Select data based on restrictions of the values of multiple dimensions
 - E.g., sales per (city,month) -> sales in Jan for Chicago and Washington DC



6. SQL Extensions



- Recall that grouping on multiple sets of attributes is hard to express in SQL
 - E.g., give me the total sales, the sales per year, and the sales per month
 - Practice



6. SQL Extensions



- Syntactic Sugar for multiple grouping
 - GROUPING SETS
 - CUBE
 - ROLLUP
- These constructs are allowed as expressions in the GROUP BY clause





- GROUP BY GROUPING SETS ((set₁), ..., (set_n))
- Explicitly list sets of group by attributes
- Semantics:
 - Equivalent to UNION over duplicates of the query each with a group by clause GROUP BY set_i
 - Schema contains all attributes listed in any set
 - For a particular set, the attribute not in this set are filled with NULL values





SELECT quarter, city, product_typ, SUM(profit) AS profit FROM facttable F, time T, location L, product P WHERE

```
F.TID = T.TID AND F.LID = L.LID AND F.PID = P.PID
```

GROUP BY GROUPING SETS

((quarter, city), (quarter, product_typ))

quarter	city	product_typ	profit
2010 Q1		Books	8347
2012 Q2		Books	7836
2012 Q2		Gardening	12300
2012 Q2	Chicago		12344
2012 Q2	Seattle		124345





```
SELECT quarter, city, NULL AS product typ,
      SUM(profit) AS profit
FROM facttable F, time T, location L, product P
WHERE F.TID = T.TID AND F.LID = L.LID AND F.PID = P.PID
GROUP BY quarter, city
UNION
SELECT quarter, NULL AS city, product typ,
      SUM(profit) AS profit
FROM facttable F, time T, location L, product P
WHERE F.TID = T.TID AND F.LID = L.LID AND F.PID = P.PID
GROUP BY quarter, product type
```





- Problem:
 - How to distinguish between NULLs based on grouping sets and NULL values in a group by column?
- GROUP BY **GROUPING SETS**
 - ((quarter, city), (quarter, product_typ), (quarter, product_typ, city)

quarter	ci	ty	product_typ		profit
2010 Q1			Did not group on		8347
2012 Q2		<pre>product_typ or this is the group for all NULL values in product_typ?</pre>			7836
2012 Q2					12300
2012 Q2	Chic	cago		-	12344
2012 Q2	Sea	ttle	\bigcirc	1	L24345
2012 Q2	Sea	ttle	Gardening		12343





- Solution:
 - GROUPING predicate
 - GOUPING(A) = 1 if grouped on attribute A, 0 else
- SELECT ... GROUPING(product_typ) AS grp_prd

•••

GROUP BY GROUPING SETS

((quarter, city), (quarter, product_typ), (quarter, product_typ, city)

quarter	city	product_typ	profit	grp_prd
2010 Q1		Books	8347	1
2012 02		Books	7836	1
Now it's clear!		Gardening	12300	1
			12344	0
2012 Q2	Seattle	\bigcirc	124345	1
2012 Q2	Seattle	Gardening	12343	1



6. GROUPING SETS



• Combining GROUPING SETS

```
GROUP BY A, B
= GROUP BY GROUPING SETS ((A,B))
```

```
GROUP BY GROUPING SETS ((A,B), (A,C), (A))
= GROUP BY A, GROUPING SETS ((B), (C), ())
```



6. CUBE



- GROUP BY CUBE (set)
- Group by all 2ⁿ subsets of set
 GROUP BY CUBE (А,В,С)
 - = GROUP BY GROUPING SETS (

```
(),
(A), (B), (C),
(A,B), (A,C), (B,C),
(A,B,C)
)
```



6. CUBE



- GROUP BY ROLLUP(A_1 , ..., A_n)
- Group by all prefixes
- Typically different granularity levels from single dimension hierarchy, e.g., year-month-day
 - Database can often find better evaluation strategy

```
GROUP BY ROLLUP (A, B, C)
```

```
= GROUP BY GROUPING SETS (
```

```
(A,B,C),
(A,B),
(A),
()
```





- Agg OVER (partition-clause, orderby,window-specification)
- New type of aggregation and grouping where
 - Each input tuple is paired with the aggregation result for the group it belongs too
 - More flexible grouping based on order and windowing
 - New aggregation functions for ranking queries
 - E.g., RANK(), DENSE_RANK()



- Agg OVER (partition-clause, orderby,window-specification)
- New type of aggregation and grouping where **SELECT** shop, sum(profit) **OVER()**

- aggregation over full table

SELECT shop, sum(profit) OVER(PARTITION BY state)
 - like group-by

SELECT shop, sum(profit) OVER(**ORDER BY** month) - rolling sum including everything with smaller month

SELECT shop, sum(profit) OVER(**ORDER BY** month 6 PRECEDING 3 FOLLOWING)





- Agg OVER (partition-clause orderby,window-specification)
- New type of aggregation and grouping where <window frame preceding> ::= {
 UNBOUNDED PRECEDING

n PRECEDING

CURRENT ROW }



}



- SELECT year, month, city, profit
 SUM(profit) OVER () AS ttl
 FROM sales
- For each tuple build a set of tuples belonging to the same window
 - Compute aggregation function over window
 - Return each input tuple paired with the aggregation result for its window
- OVER() = one window containing all tuples

year	month	city	profit
2010	1	Chicago	10
2010	2	Chicago	5
2010	3	Chicago	20
2011	1	Chicago	45
2010	1	New York	12

year	month	city	profit	tti
2010	1	Chicago	10	92
2010	2	Chicago	5	92
2010	3	Chicago	20	92
2011	1	Chicago	45	92
2010	1	New York	12	92





SELECT year, month, city

SUM(profit) OVER (PARTITION BY year) AS ttl FROM sales

• PARITION BY

- only tuples with same partition-by attributes belong to the same window

• Like GROUP BY

10	
5	
20	
45	
12	

year	month	city	profit	tti
2010	1	Chicago	10	47
2010	2	Chicago	5	47
2010	3	Chicago	20	47
2011	1	Chicago	45	45
2010	1	New York	12	47





SELECT year, month, city

SUM(profit) OVER (ORDER BY year, month) AS ttl FROM sales

- Order tuples on these expressions
- Only tuples which are <= to the order as the current tuple belong to the same window
- E.g., can be used to compute an accumulate total

year	month	city	profit
2010	1	Chicago	10
2010	2	Chicago	5
2010	3	Chicago	20
2011	1	Chicago	45
2010	1	New York	12

year	month	city	profit	tti
2010	1	Chicago	10	22
2010	2	Chicago	5	47
2010	3	Chicago	20	47
2011	1	Chicago	45	45
2010	1	New York	12	47





SELECT year, month, city

SUM(profit) OVER (ORDER BY year, month) AS ttl FROM sales

- Order tuples on these expressions
- Only tuples which are <= to the order as the current tuple belong to the same window
- E.g., can be used to compute an accumulate total

year	month	city	profit
2010	1	Chicago	10
2010	2	Chicago	5
2010	3	Chicago	20
2011	1	Chicago	45
2010	1	New York	12

year	month	city	profit	ttl
2010	1	Chicago	10	22
2010	2	Chicago	5	27
2010	3	Chicago	20	47
2011	1	Chicago	45	45
2010	1	New York	12	22





SELECT year, month, city

SUM(profit) OVER (ORDER BY year, month) AS ttl FROM sales

- Order tuples on these expressions
- Only tuples which are <= to the order as the current tuple belong to the same window
- E.g., can be used to compute an accumulate total

year	month	city	profit
2010	1	Chicago	10
2010	2	Chicago	5
2010	3	Chicago	20
2011	1	Chicago	45
2010	1	New York	12

year	month	city	profit	ttl
2010	1	Chicago	10	22
2010	2	Chicago	5	27
2010	3	Chicago	20	47
2011	1	Chicago	45	45
2010	1	New York	12	22





SELECT year, month, city

SUM(profit) OVER (ORDER BY year, month) AS ttl FROM sales

- Order tuples on these expressions
- Only tuples which are <= to the order as the current tuple belong to the same window
- E.g., can be used to compute an accumulate total

year	month	city	profit	
2010	1	Chicago	10	
2010	2	Chicago	5	
2010	3	Chicago	20	
2011	1	Chicago	45	
2010	1	New York	12	

year	month	city	profit	tti
2010	1	Chicago	10	22
2010	2	Chicago	5	27
2010	3	Chicago	20	47
2011	1	Chicago	45	92
2010	1	New York	12	22





SELECT year, month, city

SUM(profit) OVER (PARTIION BY year ORDER BY month) AS ttl

FROM sales

• Combining **PARTITION BY** and **ORDER BY**

- First partition, then order tuples within each partition

year	month	city	profit
2010	1	Chicago	10
2010	2	Chicago	5
2010	3	Chicago	20
2011	1	Chicago	45
2010	1	New York	

year	month	city	profit	ttl
2010	1	Chicago	10	22
2010	2	Chicago	5	27
2010	3	Chicago	20	47
2011	1	Chicago	45	45
2010	1	New York	12	22





SELECT year, month, city SUM(profit) OVER (PARTITION BY year ORDER BY month RANGE BETWEEN 1 PRECEDING AND 1 FOLLOWING) AS ttl

FROM sales

- Explicit window specification
 - Requires ORDER BY
 - Determines which tuples "surrounding" the tuple according to the sort order to include in the window

year	month	city	profit
2010	1	Chicago	10
2010	2	Chicago	5
2010	3	Chicago	20
2011	1	Chicago	45
2010	1	New York	12

year	month	city	profit	ttl
2010	1	Chicago	10	27
2010	2	Chicago	5	47
2010	3	Chicago	20	25
2011	1	Chicago	45	45
2010	1	New York	12	27



SELECT year, month, city SUM(profit) OVER (ORDER BY year, month ROWS BETWEEN 1 PRECEDING AND 1 FOLLOWING) AS ttl

FROM sales

- Explicit window specification
 - Requires ORDER BY
 - Determines which tuples "surrounding" the tuple according to the sort order to include in the window

year	month	city	profit
2010	1	Chicago	10
2010	2	Chicago	5
2010	3	Chicago	20
2011	1	Chicago	45
2010	1	New York	12

year	month	city	profit	ttl
2010	1	Chicago	10	22
2010	2	Chicago	5	37
2010	3	Chicago	20	70
2011	1	Chicago	45	65
2010	1	New York	12	27

6. MDX



- Multidimensional expressions (MDX)
 - Introduced by Microsoft
 - Query language for the cube data model
 - SQL-like syntax
 - Keywords have different meaning
 - MDX queries return a multi-dimensional report
 - 2D = spreadsheet
 - 3D or higher, e.g., multiple spreadsheets



6. MDX Query



Basic Query Structure
 SELECT <axis-spec₁>, ...
 FROM <cube-spec₁>, ...
 WHERE (<select-spec>)

- Note!
 - Semantics of SELECT, FROM, WHERE not what you would expect knowing SQL



6. MXD



SELECT { Chicago, Schaumburg } ON ROWS { [2010], [2011].CHILDREN } ON COLUMNS FROM PhoneCallsCube

WHERE (Measures.numCalls, Carrier.Spring)

• Meaning of

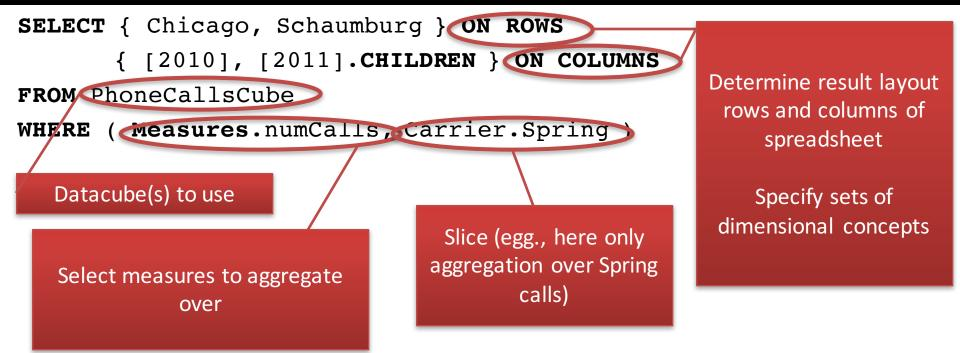
- [] interpret number as name
- {} set notation
- () tuple in where clause

	2010	2011 Jan	2011 Feb	2011 Mar	•••	2011 Dec
Chicago	23423	5425234523	432	43243434		12231
Schaumburg	32132	12315	213333	123213		123153425



6. MXD





	2010	2011 Jan	2011 Feb	2011 Mar	 2011 Dec
Chicago	23423	5425234523	432	43243434	 12231
Schaumburg	32132	12315	213333	123213	 123153425





SELECT { Chicago, Schaumburg } ON ROWS { [2010], [2011].CHILDREN } ON COLUMNS FROM PhoneCallsCube

```
WHERE ( Measures.numCalls, Carrier.Spring )
```

- Select specifies dimensions in result and how to visualize
 - ON COLUMNS, ON ROWS, ON PAGES, ON SECTIONS, ON CHAPTERS
- Every dimension in result corresponds to one dimension in the cube
 - Set of concepts from this dimensions which may be from different levels of granularity
 - E.g., {2010, 2011 Jan, 2012 Jan, 2012 Feb, 2010 Jan 1st}

	2010	2011 Jan	2011 Feb	2011 Mar	•••	2011 Dec
Chicago	23423	5425234523	432	43243434		12231
Schaumburg	32132	12315	213333	123213		123153425





- Specify concepts from dimensions
 - List all values as set, e.g., { [2010], [2011] }
 - Not necessarily from same level of hierarchy (e.g., mix years and months)
- Language constructs for accessing parents and children or members of a level in the hierarchy
 - CHILDREN: all direct children
 - E.g., [2010].CHILDREN = {[2010 Jan], ..., [2010 Dec]}
 - **PARENT**: the direct parent
 - E.g., [2010 Jan].PARENT = [2010]
 - **MEMBERS**: all direct children
 - E.g., Time.Years.MEMBERS = {[1990], [1991], ..., [2016]}
 - **LASTCHILD**: last child (according to order of children)
 - E.g., [2010].LASTCHILD = [2010 Dec]
 - **NEXTMEMBER**: right sibling on same level
 - E.g., [2010] .NEXTMEMBER = [2011]
 - [a]:[b]: all members in interval between a and b
 - E.g., [1990]: [1993] = {[1990], [1991], [1992], [1993]}





- Specify concepts from dimensions
 - List all values as set, e.g., { [2010], [2011] }
 - Not necessarily from same level of hierarchy (e.g., mix years and months)
- Language constructs for accessing parents and children or members of a level in the hierarchy
 - CHILDREN: all direct children
 - E.g., [2010].CHILDREN = {[2010 Jan], ..., [2010 Dec]}
 - **PARENT**: the direct parent
 - E.g., [2010 Jan].PARENT = [2010]
 - **MEMBERS**: all direct children
 - E.g., Time.Years.MEMBERS = {[1990], [1991], ..., [2016]}
 - **LASTCHILD**: last child (according to order of children)
 - E.g., [2010].LASTCHILD = [2010 Dec]
 - **NEXTMEMBER**: right sibling on same level
 - E.g., [2010] .NEXTMEMBER = [2011]
 - [a]:[b]: all members in interval between a and b
 - E.g., [1990]: [1993] = {[1990], [1991], [1992], [1993]}





- Nesting of sets: **CROSSJOIN**
 - Project two dimensions into one
 - Forming all possible combinations

SELECT CROSSJOIN (

- { Chicago, Schaumburg },
- { [2010], [2011] }
-) ON ROWS
- { [2010], [2011].CHILDREN } ON COLUMNS
- FROM PhoneCallsCube

```
WHERE ( Measures.numCalls )
```

Chieses	2010	123411
Chicago	2011	3231
Cabaumahurg	2010	32321132
Schaumburg	2011	12355





- Conditional selection of members: **FILTER**
 - One use members that fulfill condition
 - E.g., condition over aggregation result
- Show results for all month of 2010 where there are more Sprint calls than ATT calls



6. Query Processing in DW



- Large topic, here we focus on two aspects
 - Partitioning
 - Query answering with materialized views





- **Partitioning** splits a table into multiple **fragments** that are stored independently
 - E.g., split across X disks, across Y servers
- Vertical partitioning
 - Split columns across fragments
 - E.g., $R = \{A,B,C,D\}$, fragment $F1 = \{A,B\}$, $F2 = \{C,D\}$
 - Either add a row id to each fragment or the primary key to be able to reconstruct

Horizontal partitioning

- Split rows
- Hash vs. range partitioning





- Why partitioning?
 - Parallel/distributed query processing
 - read/write fragments in parallel
 - Distribute storage load across disks/servers
 - Avoid reading data that is not needed to answer a query
 - Vertical
 - Only read columns that are accessed by query
 - Horizontal
 - only read tuples that may match queries selection conditions





Vertical Partitioning

– Fragments F_1 to Fn of relation R such that

- $Sch(F_1) u Sch(F_2) u \dots u Sch(F_n) = Sch(R)$
- Store row id or PK of R with every fragment
- Restore relation R through natural joins

Name	Salary	Age	Gender	Rowid	Name	Salary	Rowid	Age	Gender
Peter	12,000	45	М	1	Peter	12,000	1	45	М
Alice	24,000	34	F	2	Alice	24,000	2	34	F
Bob	20,000	22	М	3	Bob	20,000	3	22	М
Gertrud	50,000	55	F	4	Gertrud	50,000	4	55	F
Pferdegert	14,000	23	М	5	Pferdegert	14,000	5	23	М



- Horizontal Partitioning
 - **Range** partitioning on attribute A
 - Split domain of A into intervals representing fragments
 - E.g., tuples with A = 15 belong to fragment [0,20]
 - Fragments F_1 to Fn of relation R such that
 - $\operatorname{Sch}(F_1) = \operatorname{Sch}(F_2) = \ldots = \operatorname{Sch}(F_n) = \operatorname{Sch}(R)$

•
$$\mathbf{R} = \mathbf{F}_1 \mathbf{u} \dots \mathbf{u} \mathbf{F}_n$$

	Name	Salary	Age	Gender
	Peter	12,000	45	Μ
	Alice	24,000	34	F
	Bob	20,000	22	М
	Gertrud	50,000	55	F
0	Pferdegert	14,000	23	М
ð 6				

<u>Name</u>	Salary	Age	Gender
Peter	12,000	45	Μ
Pferdegert	14,000	23	Μ
<u>Name</u>	Salary	Age	Gender
Alice	24,000	34	F
Bob	20,000	22	Μ

Salary [0,15000]

Salary		
[15001,10000]		





Horizontal Partitioning

– Hash partitioning on attribute A

- Split domain of A into x buckets using hash function
- E.g., tuples with h(A) = 3 belong to fragment F_3
- $\operatorname{Sch}(F_1) = \operatorname{Sch}(F_2) = \ldots = \operatorname{Sch}(F_n) = \operatorname{Sch}(R)$

• $\mathbf{R} = \mathbf{F}_1 \mathbf{u} \dots \mathbf{u} \mathbf{F}_n$				
Name	Salary	Age	Gender	
Peter	12,000	45	М	
Alice	24,000	34	F	
Bob	20,000	22	М	
Gertrud	50,000	55	F	
Pferdegert	14,000	23	М	

<u>Name</u>	Salary	Age	Gender
Alice	24,000	34	F
Pferdegert	14,000	23	М

Salary

12,000

20,000

50,000

55

Age	Gender	S
45	Μ	h(12,
22	М	H(20 <i>,</i>

F

Salary h(24,000) = 0 H(14,000) = 0

Salary h(12,000) = 1 H(20,000) = 1 H(50,000) = 1



Name

Peter

Bob

Gertrud

Outline



- 0) Course Info
- 1) Introduction
- 2) Data Preparation and Cleaning
- 3) Schema matching and mapping
- 4) Virtual Data Integration
- 5) Data Exchange
- 6) Data Warehousing
- 7) Big Data Analytics
- 8) Data Provenance





CS520 Data Integration, Warehousing, and Provenance

7. Big Data Systems and Integration

IIT DBGroup



Boris Glavic

http://www.cs.iit.edu/~glavic/

http://www.cs.iit.edu/~cs520/

http://www.cs.iit.edu/~dbgroup/



Outline

1



- 0) Course Info
- 1) Introduction
- 2) Data Preparation and Cleaning
- 3) Schema matching and mapping
- 4) Virtual Data Integration
- 5) Data Exchange
- 6) Data Warehousing
- 7) Big Data Analytics
- 8) Data Provenance



3. Big Data Analytics



- Big Topic, big Buzzwords ;-)
- Here
 - Overview of two types of systems
 - Key-value/document stores
 - Mainly: Bulk processing (MR, graph, ...)
 - What is new compared to single node systems?
 - How do these systems change our approach to integration/analytics
 - Schema first vs. Schema later
 - Pay-as-you-go





- 1) How does data processing at scale (read using many machines) differ from what we had before?
 - Load-balancing
 - Fault tolerance
 - Communication
 - New abstractions
 - Distributed file systems/storage



3. Big Data Overview



- 2) Overview of systems and how they achieve scalability
 - Bulk processing

4

- MapReduce, Shark, Flink, Hyracks, ...
- Graph: e.g., Giraph, Pregel, ...
- Key-value/document stores = NoSQL
 - Cassandra, MongoDB, Memcached, Dynamo, ...





- 2) Overview of systems and how they achieve scalability
 - Bulk processing
 - MapReduce, Shark, Flink,
 - Fault tolerance
 - Replication
 - Handling stragglers
 - Load balancing
 - Partitioning
 - Shuffle



6



- 3) New approach towards integration
 - Large clusters enable directly running queries over semi-structured data (within feasible time)
 - Take a click-stream log and run a query
 - One of the reasons why pay-as-you-go is now feasible
 - **Previously:** designing a database schema upfront and designing a process (e.g., ETL) for cleaning and transforming data to match this schema, then query
 - Now: start analysis directly, clean and transform data if needed for the analysis



7



• 3) New approach towards integration

- Advantage of pay-as-you-go

- More timely data (direct access)
- More applicable if characteristics of data change dramatically (e.g., yesterdays ETL process no longer applicable)

- Disadvantages of pay-as-you-go

- Potentially repeated efforts (everybody cleans the clicklog before running the analysis)
- Lack of meta-data may make it hard to
 - Determine what data to use for analysis
 - Hard to understand semantics of data





- Scalable systems
 - Performance of the system scales in the number of nodes
 - Ideally the per node performance is constant independent of how many nodes there are in the system
 - This means: having twice the number of nodes would give us twice the performance
 - Why scaling is important?
 - If a system scales well we can "throw" more resources at it to improve performance and this is cost effective



9



• What impacts scaling?

- Basically how parallelizable is my algorithm
 - **Positive example**: problem can be divided into subproblems that can be solved independently without requiring communication
 - E.g., array of 1-billion integers $[i_1, ..., i_{1,000,000,000}]$ add 3 to each integer. Compute on n nodes, split input into n equally sized chunks and let each node process one chunk
 - Negative example: problem where subproblems are strongly intercorrelated
 - E.g., Context Free Grammar Membership: given a string and a context free grammar, does the string belong to the language defined by the grammar.



3. Big Data – Processing at Scale



- New problems at scale
 - DBMS
 - running on 1 or 10's of machines
 - running on 1000's of machines
- Each machine has low probability of failure
 - If you have many machines, failures are the norm
 - Need mechanisms for the system to cope with failures
 - Do not loose data
 - Do not use progress of computation when node fails
 - This is called **fault-tolerance**



3. Big Data – Processing at Scale



- New problems at scale
 - DBMS
 - running on 1 or 10's of machines
 - running on 1000's of machines
- Each machine has limited storage and computational capabilities
 - Need to evenly distribute data and computation across nodes
 - Often most overloaded node determine processing speed
 - This is called **load-balancing**



3. Big Data – Processing at Scale ILLINOIS INSTITUTE



- Many pitfalls
 - Maintaining distributed state
 - Fault tolerance
 - Load balancing
- Requires a lot of background in
 - OS
 - Networking
 - Algorithm design
 - Parallel programming



OF TECHNOLOGY

3. Big Data – Processing at Scale ILLINOIS INSTITUTE



Building distributed systems is hard

- Hard to debug
 - Even debugging a parallel program on a single machine is already hard
 - Non-determinism because of scheduling: Race conditions
 - In general hard to reason over behavior of parallel threads of execution
 - Even harder when across machines
- Just think about how hard it was for you to first program with threads/processes



3. Big Data – Why large scale?



- Datasets are too large
 - Storing a 1 Petabyte dataset requires 1 PB storage
 - Not possible on single machine even with RAID storage
- Processing power/bandwidth of single machine is not sufficient
 - Run a query over the facebook social network graph
 - Only possible within feasible time if distributed across many nodes



3. Big Data – User's Point of View



- How to improve the efficiency of distributed systems experts
 - Building a distributed system from scratch for every store and analysis task is obviously not feasible!
- How to support analysis over large datasets for non distributed systems experts
 - How to enable somebody with some programming but limited/no distributed systems background to run distributed computations



3. Big Data – Abstractions



• Solution

- Provide higher level abstractions

• Examples

- MPI (message passing interface)
 - Widely applied in HPC
 - Still quite low-level

Distributed file systems

- Make distribution of storage transparent
- Key-value storage
 - Distributed store/retrieval of data by identifier (key)



3. Big Data – Abstractions



• More Examples

- Distributed table storage

• Store relations, but no SQL interface

- Distributed programming frameworks

• Provide a, typically, limited programming model with automated distribution

- Distributed databases, scripting languages

• Provide a high-level language, e.g., SQL-like with an execution engine that is distributed





3. Distributed File Systems



- Transparent distribution of storage
 - Fault tolerance
 - Load balancing?
- Examples

- HPC distributed filesystems

- Typically assume a limited number of dedicated storage servers
- GPFS, Lustre, PVFS
- "Big Data" filesystems
 - Google file system, HDFS





- Hadoop Distributed Filesystem (HDFS)
- Architecture
 - One nodes storing metadata (name node)
 - Many nodes storing file content (data nodes)
- Filestructure
 - Files consist of blocks (e.g., 64MB size)
- Limitations
 - Files are append only







- Name node
- Stores the directory structure
- Stores which blocks belong to which files
- Stores which nodes store copies of which block
- Detects when data nodes are down
- Clients communicate with the name node to gather FS metadata





- Data nodes
- Store blocks
- Send/receive file data from clients
- Send heart-beat messages to name node to indicate that they are still alive
- Clients communicate data nodes for reading/ writing files





- Fault tolerance
 - n-way replication
 - Name node detects failed nodes based on heartbeats
 - If a node if down, then the name node schedules additional copies of the blocks stored by this node to be copied from nodes storing the remaining copies



3. Distributed FS Discussion



- What do we get?
 - Can store files that do not fit onto single nodes
 - Get fault tolerance
 - Improved read speed (caused on replication)
 - Decreased write speed (caused by replication)
- What is missing?
 - Computations



3. Frameworks for Distributed Computations



– Not all algorithms do parallelize well

- How to simplify distributed programming?
- Solution
 - Fix a reasonable powerful, but simple enough model of computation for which scalable algorithms are known
 - Implement distributed execution engine for this model and make it fault tolerant and load-balanced



ILLINOIS INST



3. MapReduce



- Data Model
 - Sets of key-value pairs $\{(k_1,v_1), \ldots, (k_n,v_n)\}$
 - Key is an identifier for a piece data
 - Value is the data associaed with a key
- Programming Model
 - We have two higher-level functions map and reduce
 - Take as input a user-defined function that is applied to elements in the input key-value pair set
 - Complex computations can be achieved by chaining map-reduce computations





- Data Model
 - Sets of key-value pairs $\{(k_1,v_1), \ldots, (k_n,v_n)\}$
 - Key is an identifier for a piece data
 - Value is the data associaed with a key
- Examples
 - Document **d** with an **id**
 - (id, d)
 - Person with name, salary, and SSN
 - (SSN, "name, salary")







- Map
 - Takes as input a set of key-value pairs and a userdefined function f:(k,v) -> {(k,v)}
 - Map applies f to every input key-value pair and returns the union of the outputs produced by f

{ (
$$k_1, v_1$$
),..., (k_n, v_n) }
->

f((
$$k_1$$
, v_1)) \cup ... \cup f((k_n , v_n))





- Example
 - Input: Set of (city,population) pairs
 - Task: multiply population by 1.05
- Map function
 - f: (city,population) ->
 {(city,population*1.05)}
- Application of f through map
 - Input: {(chicago, 3), (nashville, 1)}
 - Output: {(chicago, 3.15)} ∪ {(nashville, 1.05)}

= {(chicago, 3.15), (nashville, 1.05)}





• Reduce

 Takes as input a key with a list of associated values a user-defined function

g: (k,list(v)) -> {(k,v)}

Reduce groups all values with the same key in the input key-value set and passes each key and its list of values to g. and returns the union of the outputs produced by g

{(
$$k_1, v_{11}$$
),..., (k_1, v_{1n1}), ..., (k_m, v_{m1}),..., (k_m, v_{mnm})}

$$g((k_1, (v_{11}, ..., v_{1n1})) \cup ... \cup g((k_m, (v_{m1}, ..., v_{mnm})))$$





- Example
 - Input: Set of (state, population) pairs one for each city in the state
 - Task: compute the total population per state
- Reduce function
 - f: (state, $[p_1, ..., p_n]$) -> {(state, SUM($[p_1, ..., p_n)$ }
- Application of f through map
 - Input: {(illinois, 3), (illinois, 1), (oregon, 15)}
 - Output: {(illinois, 4), (oregon, 15)}



3. MapReduce Workflows



• Workflows

- Computations in MapReduce consists of map phases followed by reduce phases
 - The input to the reduce phase is the output of the map phase
- Complex computations may require multiple mapreduce phases to be chained together



3. MapReduce Implementations



- MapReduce
 - Developed by google
 - Written in C
 - Runs on top of GFS (Google's distributed filesystem)
- Hadoop
 - Open source Apache project
 - Written in Java
 - Runs on-top of HDFS



3. Hadoop



- Anatomy of a Hadoop cluster
 - Job tracker
 - Clients submit MR jobs to the job tracker
 - Job tracker monitors progress
 - Task tracker aka workers
 - Execute map and reduce jobs
- Job
 - Input: files from HDFS
 - Output: written to HDFS
 - Map/Reduce UDFs



3. Hadoop



• Fault tolerance

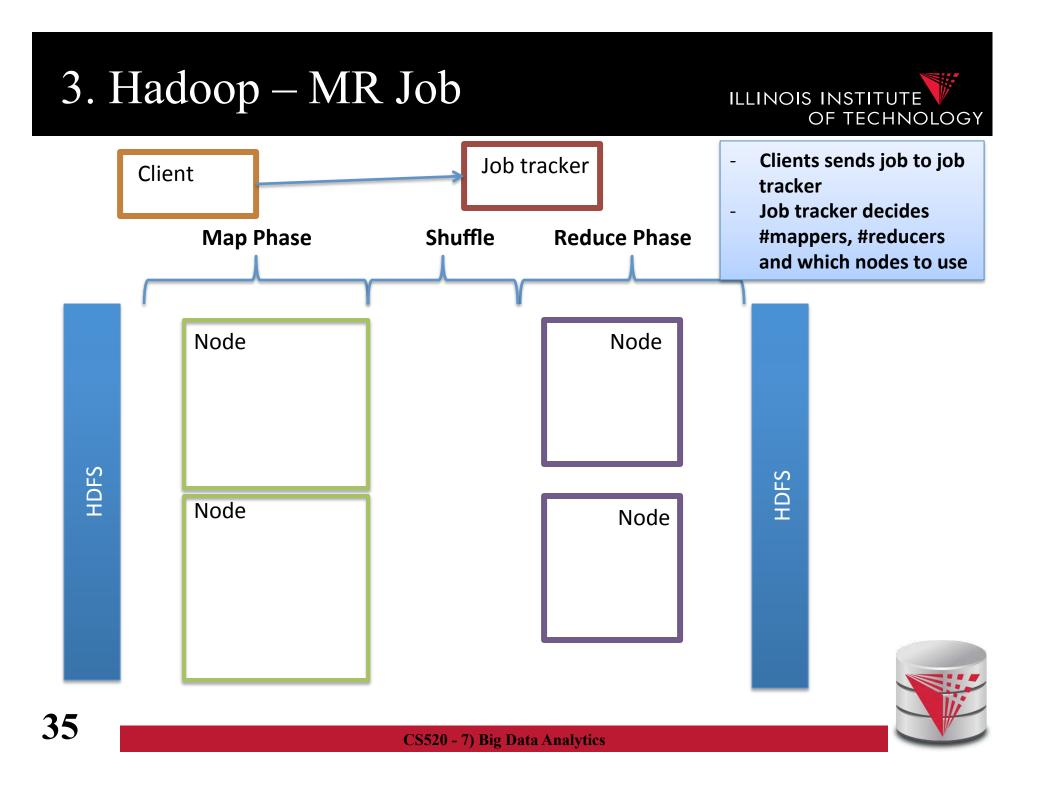
- Handling stragglers

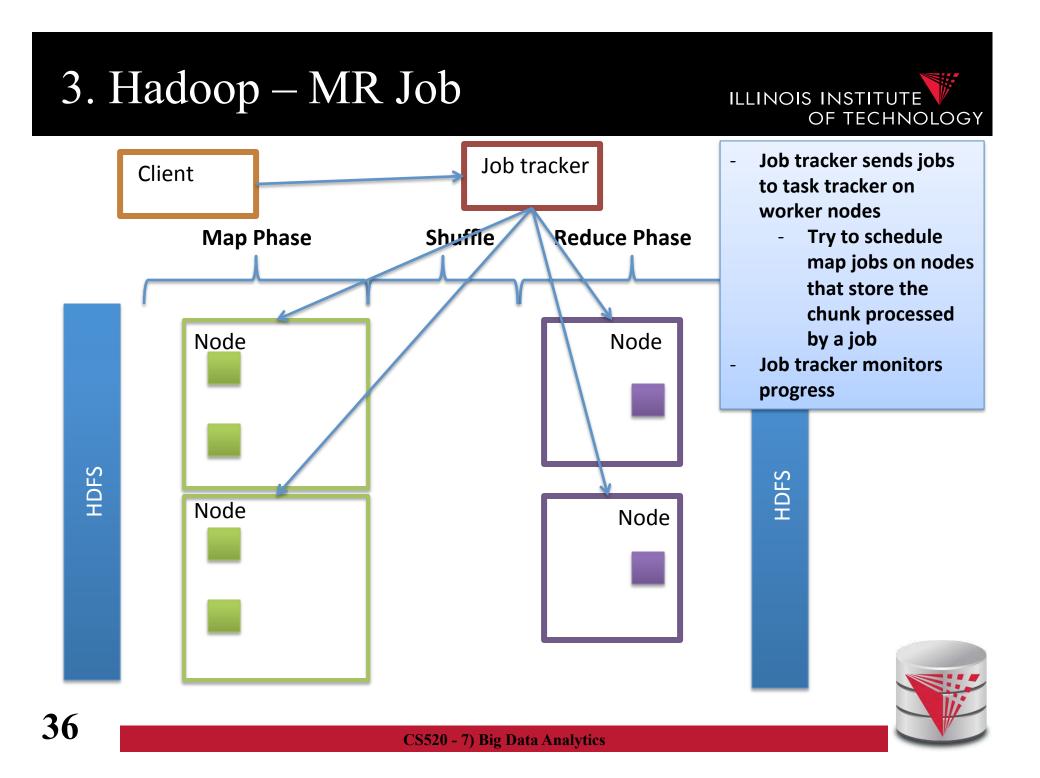
• Job tracker will reschedule jobs to a different worker if the worker falls behind too much with processing

Materialization

- Inputs are read from HDFS
- Workers write results of map jobs assigned to them to local disk
- Workers write results of reduce jobs to HDFS for persistence

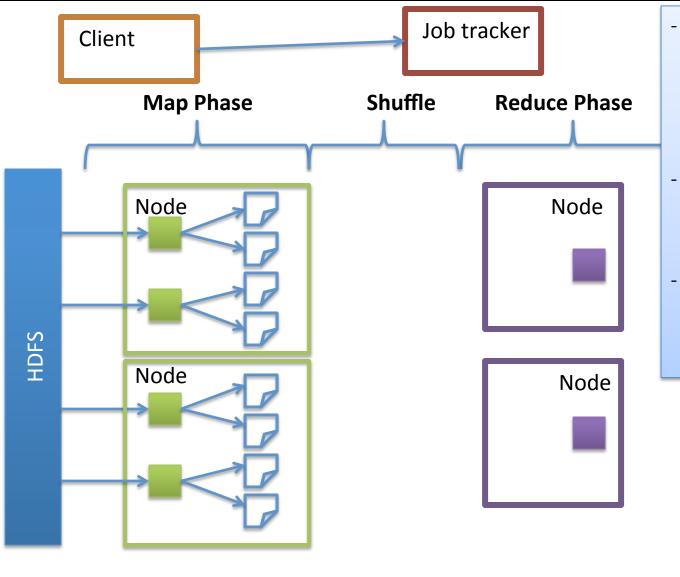






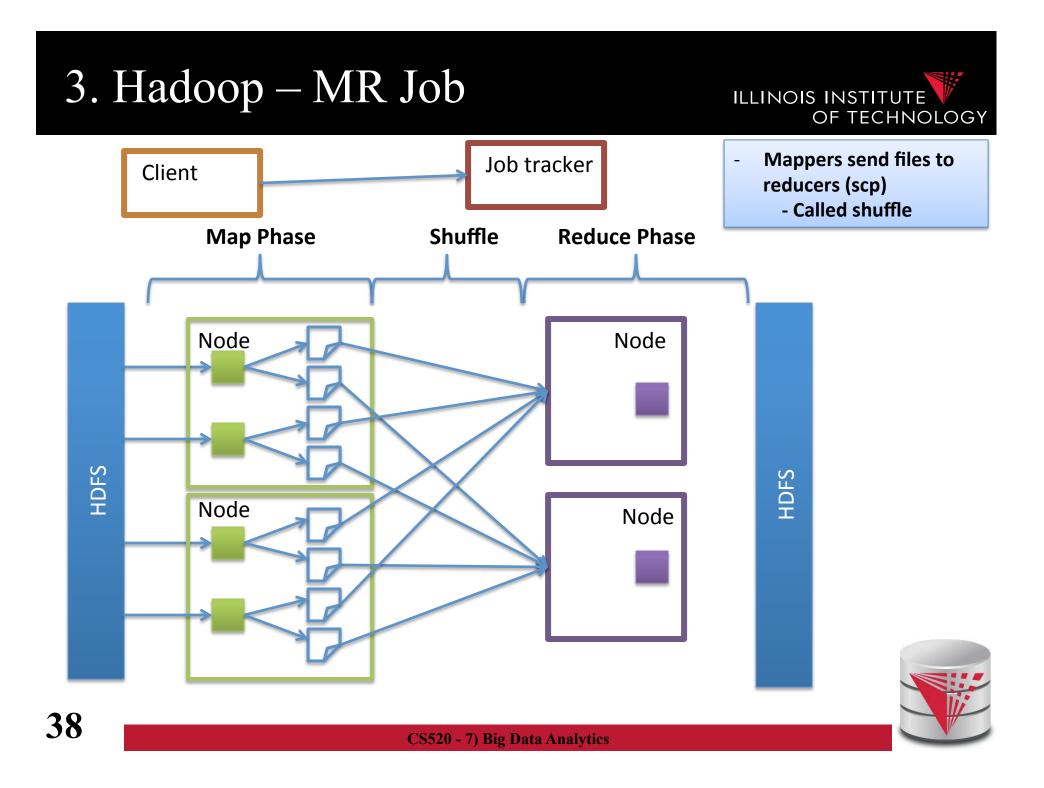
3. Hadoop – MR Job

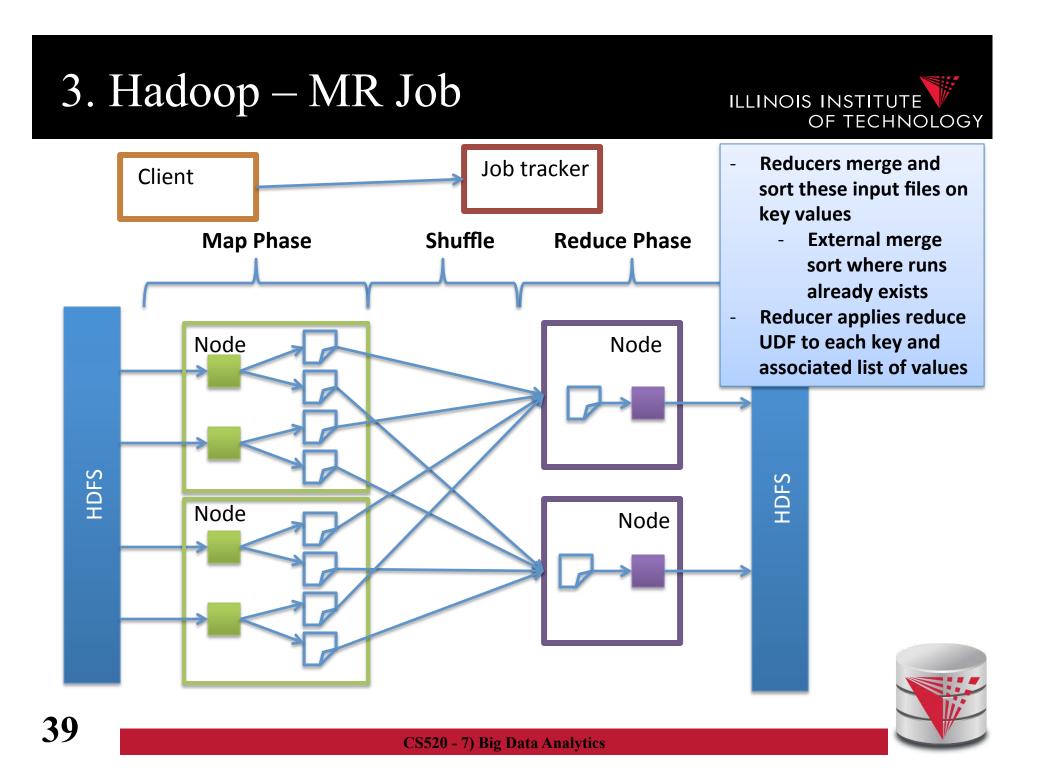




- Each mapper reads its chunk from HDFS, translates the input into key-value pairs and applies the map UDF to every (k,v)
- Outputs are written to disk with one file per reducer (hashing on key)
- Job tracker may spawn additional mappers if mappers are not making progress







3. Combiners



- Certain reduce functions lend themselves to pre-aggregation
 - E.g., SUM(revenue) group by state
 - Can compute partial sums over incomplete groups and then sum up the pre-aggregated results
 - This can be done at the mappers to reduce amount of data send to the reducers
- Supported in Hadoop through a user provided combiner function
 - The combiner function is applied before writing the mapper results to local disk



3. Combiners



- Certain reduce functions lend themselves to pre-aggregation
 - E.g., SUM(revenue) group by state
 - Can compute partial sums over incomplete groups and then sum up the pre-aggregated results
 - This can be done at the mappers to reduce amount of data send to the reducers
- Supported in Hadoop through a user provided combiner function
 - The combiner function is applied before writing the mapper results to local disk



3. Example code – Word count



• <u>https://hadoop.apache.org/docs/r1.2.1/</u> <u>mapred_tutorial.html</u>

```
public static class Map extends MapReduceBase implements Mapper<LongWritable, Text, Text, IntWritable> {
    private final static IntWritable one = new IntWritable(1);
    private Text word = new Text();
```

```
public void map(LongWritable key, Text value, OutputCollector<Text, IntWritable> output, Reporter
reporter) throws IOException {
    String line = value.toString();
    StringTokenizer tokenizer = new StringTokenizer(line);
    while (tokenizer.hasMoreTokens()) {
        word.set(tokenizer.nextToken());
        output.collect(word, one);
    }
}
```





}

3. Example code – Word count



• <u>https://hadoop.apache.org/docs/r1.2.1/</u> <u>mapred_tutorial.html</u>

```
public static class Reduce extends MapReduceBase implements Reducer<Text, IntWritable, Text, IntWritable> {
    public void reduce(Text key, Iterator<IntWritable> values, OutputCollector<Text, IntWritable> outp
ut, Reporter reporter) throws IOException {
    int sum = 0;
    while (values.hasNext()) {
        sum += values.next().get();
        }
        output.collect(key, new IntWritable(sum));
    }
}
```





3. Example code – Word count



public static void main(String[] args) throws Exception {

JobConf conf = new JobConf(WordCount.class);

conf.setJobName("wordcount");

conf.setOutputKeyClass(Text.class);

conf.setOutputValueClass(IntWritable.class);

conf.setMapperClass(Map.class);

conf.setCombinerClass(Reduce.class);

conf.setReducerClass(Reduce.class);

conf.setInputFormat(TextInputFormat.class);

conf.setOutputFormat(TextOutputFormat.class);

FileInputFormat.setInputPaths(conf, new Path(args[0]));

FileOutputFormat.setOutputPath(conf, new Path(args[1]));

JobClient.runJob(conf);





44

3. Systems/Languages on top of MapReduce



- Pig
 - Scripting language, compiled into MR
 - Akin to nested relational algebra
- Hive
 - SQL interface for warehousing
 - Compiled into MR



3. Hive



• Hive

- HiveQL: SQL dialect with support for directly applying given Map+Reduce functions as part of a query
- HiveQL is compiled into MR jobs
- Executed of Hadoop cluster

FROM (

MAP doctext USING 'python wc_mapper.py' AS (word, cnt) FROM docs CLUSTER BY word

) a

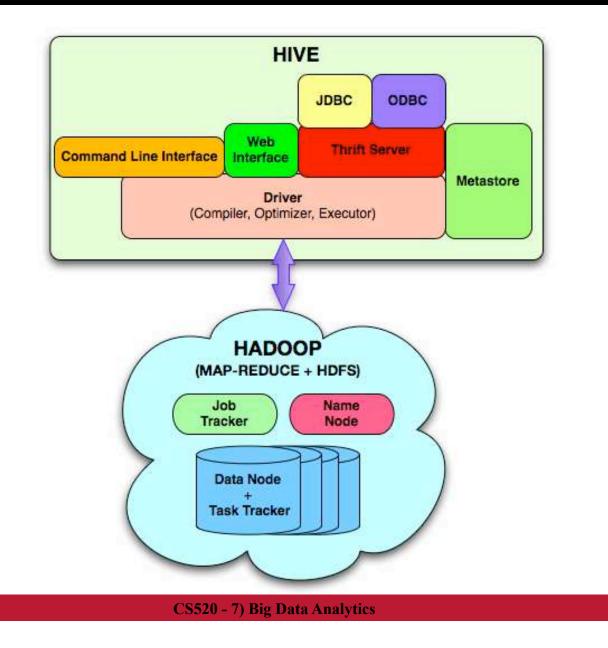
REDUCE word, cnt **USING** 'python wc_reduce.py';





3. Hive Architecture







3. Hive Datamodel



- Tables
 - Attribute-DataType pairs
 - User can instruct Hive to partition the table in a certain way

Datatypes

- Primitive: integer, float, string
- Complex types
 - Map: Key->Value
 - List
 - Struct
- Complex types can be nested
- Example:

48

CREATE TABLE t1(st string, fl float, li list<map<string, struct<p1:int, p2:int>>);

Implementation:

- Tables are stored in HDFS
- Serializer/Deserializer transform for querying





3. Hive - Query Processing



- Compile HiveQL query into DAG of map and reduce functions.
 - A single map/reduce may implement several traditional query operators
 - E.g., filtering out tuples that do not match a condition (selection) and filtering out certain columns (projection)
 - Hive tries to use the partition information to avoid reading partitions that are not needed to answer the query
 - For example
 - table instructor(name,department) is partitioned on department
 - SELECT name FROM instructor WHERE department = 'CS'
 - This query would only access the partition of the table for department 'CS'







• Join implementations

-Broadcast join

- Send the smaller table to all nodes
- Process the other table partitioned
 - Each node finds all the join partners for a partition of the larger table and the whole smaller table

-Reduce join (partition join)

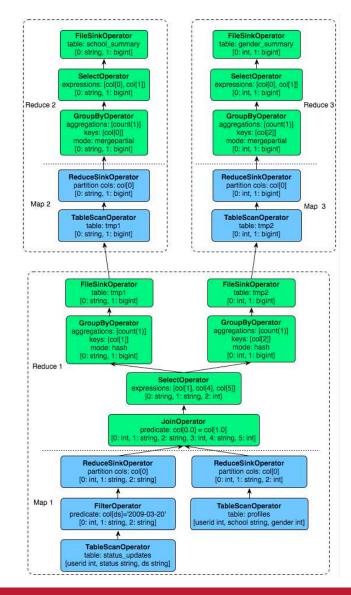
- Use a map job to create key-value pairs where the key is the join attributes
- Reducer output joined rows





3. Example plan







51

CS520 - 7) Big Data Analytics

Spark



- MR uses heavy materialization to achieve fault tolerance
 - A lot of I/O
- Spark
 - Works in main memory (where possible)
 - Inputs and final outputs stored in HDFS
 - Recomputes partial results instead of materializing them - resilient distributed datasets (*RDD*)
 - Lineage: Need to know from which chunk a chunk was derived from and by which computation



Summary



- Big data storage systems
- Big data computation platforms
- Big data "databases"
- How to achieve scalability
 - Fault tolerance
 - Load balancing
- Big data integration
 - Pay-as-you-go
 - Schema later





Outline



- 0) Course Info
- 1) Introduction
- 2) Data Preparation and Cleaning
- 3) Schema matching and mapping
- 4) Virtual Data Integration
- 5) Data Exchange
- 6) Data Warehousing
- 7) Big Data Analytics
- 8) Data Provenance



